32 013

2.1

CANADA

DEPARTMENT OF TRADE AND COMMERCE DOMINION BUREAU OF STATISTICS INTERNAL TRADE BRANCH

Vol. 7

No. 10


CANADIAN SUGAR STATISTICS

for the four weeks period ended

OCTOBER 8, 1927

Published by authority of the Hon. James Malcolm, M. P., Minister of Trade and Commerce

> OTTAWA 1927



DEPARTMENT OF TRADE AND COMMERCE DOMINION BUREAU OF STATISTICS - CANADA INTERNAL TRADE BRANCH

(Issued October 22, 1927)

Dominion Statistician: Chief Internal Trade Branch: F. J. Horning, B.A., F.S.S. (Hon.), F. R. S. C.

Sugar Report for Four Week Period ended October 5th, 1927.

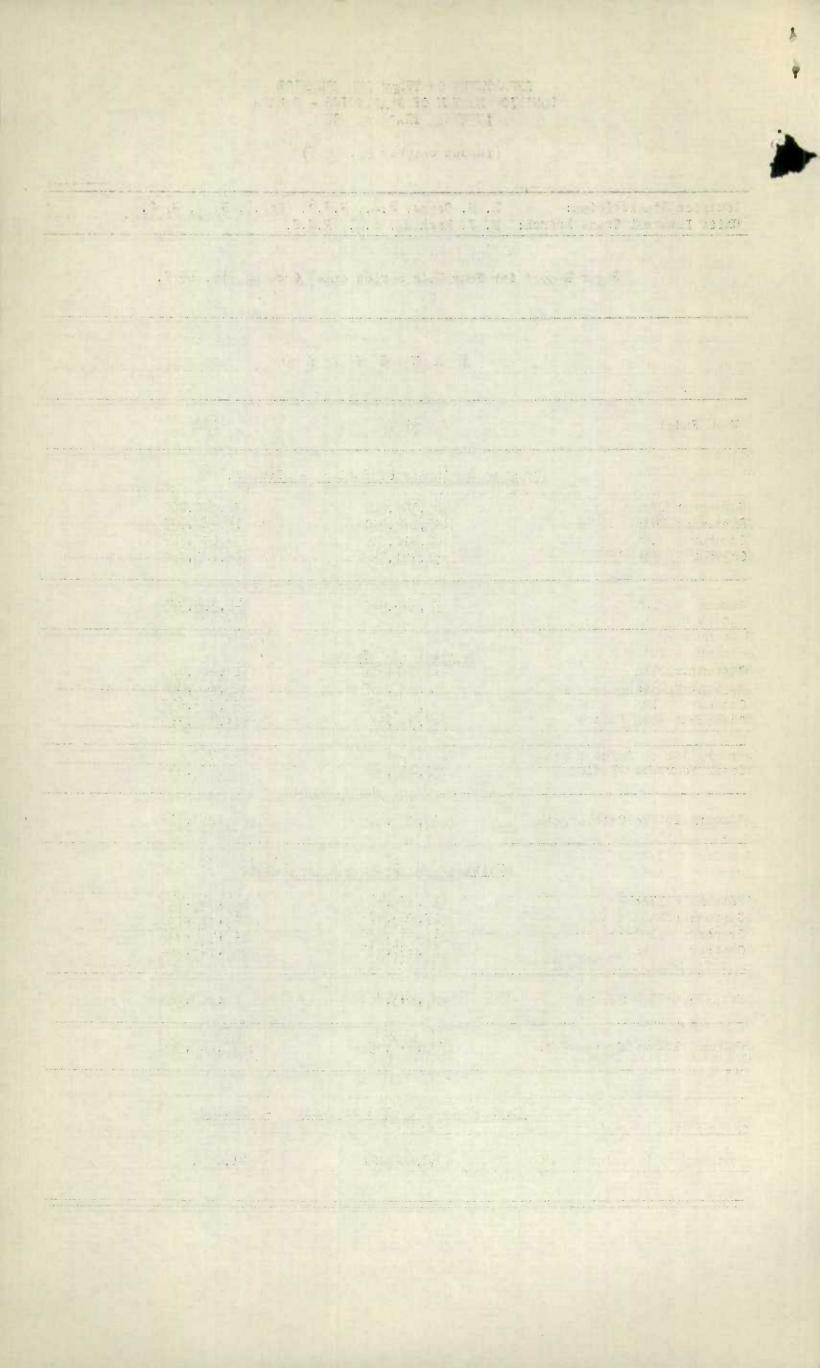
R A W S U G A R

Week Ended	1927	1926	
Sto	ck at Beginning of Period -	Pounds.	
September 17th September 24th October 1st October 5th	65,328,308 49,172,501 62,810,710 51,701,743	32,540,209 14,722,139 34,072,626 55,183,790	
January 1st	39,549,460	46,305,389	
	Receipts - Prunds		
September 17th September 24th October 1st October 8th	781,618 31,507,685 8,194,363 29,776,010	12,055,205 35,808,266 37,785,697 11,729,369	
Tetal Four Week Period	70,259,676	97, 37 8,537	
January 1st to October 5th	802,340,696	865,003,914	
	Meltings and Shipments -	Pounds	
September 17th September 24th October 1st October Sth	16,937,425 17,869,476 19,303,330 18,833,533	29,873,275 16,457,779 16,674,533 25,624,182	
Total Four Wock Period	72,943,764	88,629,769	
Jenuary 1st to October 8th	779,245,936	870,020,326	

Stock on Hand at End of Period - Pounds

62,644,220

41,288,977



REFINED SUGAR.

2 -

1

(Cane and Beet)

Week Ended	1927	1926	
Meek Milled			
	Stock at Beginning of T		
September 17th	82,136,401 79,967,598	61,659,708	
September 24th	79,967,598	84,368,795	
October 1st October Sth	75,248,257 69,785,584	72,953,356 56,344,661	
	0,10,,01	J0, J., 001	
January 1st	122,084,724	100,928,478	
	Manufactured - Granula	ted - Pounds.	
September 17th	15,931,242	25,646,333	
September 24th	14,301,839	18,180,791	
October 1st	16,655,732	12,629,712	
October Eth	17,103,289	21,600,420	
	±,,,,,,,,,,,,,,,,,,,,,,,,,,,,,,,,,,,,,	42,000,.=0	
Total Four Weck Feriod	63,992,102	78,057,256	
Jamary 1st to October 8th	671,504,484	759,695,996	
Ма	mufactured - Yellow and	Brown - Pounds.	
September 17th	2,450,091	2,170,295	
September 24th	1,832,469	3,510,209	
October 1st	2,478,515	1,467,183	
October Sth	1,965,613	2,679,813	
Total Four Week Period	8,726, 68 3	9,827,500	
IDUNI FOUL WEEK FAFICA	0,120,000	9,027,000	
January 1st to October 8th	80,418,710	89,401,595	
	Total Manufactured - 1	Pounds	
September 17th	18,381,333	27,816,628	
September 24th	16,134,308	21,691,000	
October 1st	19,134,247	14,096,395	
October Sth	19,068,902	24,230,233	
	19,000,900		
Total Four Week Period	72,718,790	87,884,756	
TO GAL FORT MEEK TELLOU	+2,1±0,190	01,001,100	
January 1st to October Sth	751,923,194	849,097,591	
	Total Domestic Shipment	s - Pounds	
Contact and 3 741	10 700	17 017 700	
September 17th	19,755,712	17,813,399	
Scptember 24th	20,229,629	21,727,776	
October 1st	20,546,570	24,312,127	
October Sth	19,705,372	20,004,748	
Motol Form Wester Destand	60 077 047	da ded AFA	
Total Four Week Period	80,237,283	83,858,050	
January 1st to October 5th	629,557,088	654,536,444	

Carlie New March

 $-(4,32;z_{1},35)(z_{1})$

and the second s			
n to make the	3501		
and we have a set of the second	and a substantian a substantian distant of the state of t	1	POPUL CON
	trease of the second	Steelest Somenie (Selests	
			it for under mark
			ATHE HODE, UN 8
	Enr. 4		9.1. 2 for 0
and the second second second second			stab redored
Figure 1 and 1	nan nagana na naganan na ananya da gu sanan na panan na	n n () – min help na prava zana da mang 🦳 prava za da dega rega (an 1147) dega da rega de la da comeda semplera (de faceberaga de	
the second s		101 ann 102	1.1 grav. 7.
		n na hanna an ann an ann an ann an ann an	and and the set of the
	Call Hartston	ing of the second second	
	1 19. Suc. 97.	$(1, L_{1}^{**})$	
		13, <u>10</u> , 14	in a start and a
and formed a pain approximation of the statement of the			
and the second s		201.0k8.78	Set 1 Some Fark South S.
		and the second s	
		44,477.476	January Let to Cardbur Git
The state of the second			anna a' Na shaadday daar - sisse - Nasar syn ort- ara for der sing me to monesticate somethier and Bandd
		Carlos and Line Acausto and	
Intellect Intellection			
	ALL MILL	The Wester	in a destant
	10. M		
			100 - 100 - 100 - 100 - 100 - 100 - 100 - 100 - 100 - 100 - 100 - 100 - 100 - 100 - 100 - 100 - 100 - 100 - 100
	in the second second		
A R R R R R R R R R R R R R R R R R R R	с во стало се сталовани се сталовани Сталовани се сталовани се сталован	and the second	and the second
		2.3	
 Fit de la serie serie appage	e menter a construction of the menters area areas	11.73 	A LANG THE LANG
and a page of the second second	.71,154.1		
	and a second sec	State of the second	The start of data on agin-
	to a k i	al - far al far de de lan dama de la	
		The same and the same and the	
and the second			
			and the second sec
	- Zoo Set	Constant and a second second	
			Annual of the second
		· · · · · · · · · · · · · · · · · · ·	all and the logical
	All the second	all and a state of the second	
		*** * 12*******************************	and the second sector as the
	1 1 1 1 1 1 1 1 1 1 1 1 1 1 1 1 1 1 1		
······································	1 - 1 - 1 - 1 - 1 - 1 - 1 - 1 - 1 - 1 -		
	Research	1. 1.	
			sel preside se sui se come


1

-

4

Wock Ended	1927	1926	ish in the
	Total Export Ship	nents - Pounds	
September 17th	794.424	7,294,142	
September 24th	624,020	11,378,663	
October 1st	4,050,350	6,393,463	
October Sth	3,339,476	2,491,369	
Total Four Week Period	इ,इ०इ,२७०	27,557,637	
January 1st to October Sth	178,641,192	237,360,848	
	Shipments - Granul	ated - Pounds	
September 17th	18,260,995	22,604,693	
September 24th	18,628,662	27,448,287	
October 1st	22,014,322	27,292,353	
October Sth	20,831,718	20, 306, 639	
Total Four Wock Period	79,735,697	97,652,472	
January 1st to October Sth	726,035,386	798,178,750	
5	hipments - Yellow a	nd Brown - Pounds	
September 17th	2,239,141	2,502,348	
September 24th	2,224,987	5,653,152	
October 1st	2,582,598	3,412,737	
October Sth	2,213,130	2,189,478	
Total Four Week Period	9,309,856	13,763,215	
January 1st to October 3th	82,162,894	93,718,542	
	Total Shipments .	Founds	
September 17th	20,550,136	25,107,541	
September 24th	20,853,649	33,106,439	
October 1st	24,596,920	30.705.590	
October 8th	23,044,848	30,705,590 22,496,117	
Total Four Week Period	89,045,553	111,415,687	
January 1st to October 5th	808,198,280	891,897,292	
Stock c	n Hand at End of Per	riod - Founds.	
	65,809,638	58,128,777	

- 3 -



IMPORTS OF RAW AND REFINED SUGAR, SEPTEMBER, 1927 (Compiled by the External Trade Branch)


<u>RAW</u><u>SUGA</u>R

Countries Whence Imported	Quantity Lbs.	Value \$	
British Guiana British West Indies	6,779,800	228,166	
Barbados	21,301,300	737,173	
Jamaica	5,674,800	199,313	
Trinidad	4,542,600	168,104	
Other British West Indies	9,334,200	401,439	
Australia	10,746,900	348,090	
Cuba	668,000	17,160	
Fiji	9,170,000	344,768	
Henduras	320,000	8,416	
San Domingo	8,398,600	225, 728	-
Total September, 1927	76,936,200	2,678,357	
Total September, 1926	107,708,700	2,972,637	
Nine Months ended September, 1927	762,352,000	27,601,045	
Nine Months ended September, 1926	833,428,496	23,279,092	

<u>REFINED</u> SUGAR

United Kingdom	1,100	84
United States	316,000	11,941
Belgiúm	160,300	6,145
Cuba	3,311,000	132,672
Hong Kong	100	4
Total September, 1927	3,788,500	150,546
Total September, 1926	5,611,600	194,369
Nine Months ended September, 1927	25,994,900	1,148,630
Nine Months ended September, 1926	23,623,086	818,886

19/10/27-AV.



EXPORTS OF CANADIAN REFINED SUGAR

Countries of Destination of Canadian Refined Sugar exported during September, 1927.

(Compiled by the External Trade Branch)

Countries of Destinations	September, 1927		
	Quantity Lbs.	Value \$	
To United Kingdom United States Bermuda British Guiana British Honduras British West Indies Barbados	7,313,600 72,600 144,100 168,900 60,000	471,727 3,976 7,442 10,822 3,737	
Jamaica Trinidad Other British West Indies Newfoundland Norway St. Pierre and Miquelon Uruguay	168,500 206,400 214,000 1,769,700 1,505,400 65,300 1,120,000	10,387 12,309 13,128 100,680 97,162 4,400 39,200	
Total September, 1927 Total September, 1926 Nine Months ended September, 1927 Nine Months ended September, 1926	12,808,500 39,087,000 181,235,000 220,281,900	774,970 2,344,152 8,028,305 13,079,654	

19/10/27-AV.

ふうも



and the second sec

1. 1

.



1

1