#### CANADA

#### DEPARTMENT OF TRADE AND COMMERCE

DOMINION BUREAU OF STATISTICS
INTERNAL TRADE BRANCH

Vol. 7

No. 2


## CANADIAN SUGAR STATISTICS

for the four weeks period ended

FEBRUARY 26, 1927

Published by authority of the Hon. James Malcolm, M. P., Minister of Trade and Commerce

OTTAWA



#### DEPARTMENT OF TRADE AND COMMENCE DOMINION BUREAU OF STATISTICS INTERNAL TRADE PRANCH OTTAW.


### (Issued March 16th, 1927)

Dominion Statistician: R. H. Goats, B.A., F.S.S. (Hon.), F. R. S. C. Chief, Internal Trade Branch: F. J. Horning, B.A., F. S. S.

Sugar Report for Four Week Period Ended February 26th, 1927.


# RAW SUGAR

Week Ended	1927	1926		
February 5th February 12th February 17th February 26th	k at Beginning of Period - 53,375,025 72,225,496 82,257,350 83,078,636	58,657,032 47,747,764 48,399,477 47,545,276		
January 1st	39.549,460	46,305,389		
February 5th February 12th February 19th February 26th	Receipts - Pounds 33,999,498 24,023,534 15,059,595 14,191,953	6,960,657 19,529,520 16,617,653 23,616,527		
Total Four Week Period	87,274.580	65,724,357		
January 1st to February 26th	154,394.606	126,506,912		
February 5th February 12th February 19th February 26th Total Four Week Period	Meltings and Shipments - 15,149,027 13,991,630 14,236,309 20,079,469	Pounds 17,769,925 16,977,507 19,471,654 18,658,106 74,577,692		
January 1st to February 26th	116,752,946	120,308,604		
Stock on Hand at End of Period - Pounds				
	77,191,120	52,503,697		



(Cane and Beat)

Beek Ended	1927	1926	
Pebruary 5th	Stock on Hand at Beginning o	Period - Pounds	
February 12th	130,115,358	94,751,182 98,915,812	
February 19th	130,759,853 131,827,884	93,258,024	
February 26th	124,630,862	98,268,890	
January 1st	122,084,724	100,928,478	
o mady 13v	Mamufactured - Gramulate		
February 5th	12,800,248	17,319,769	
February 12th	11,164,601	14,403,801	
February 19th	11,889,577	16,939,515	
February 26th	16,504,709	15,996,205	
Total Four Week Period	52,359,135	64,659,290	
Jemiary 1st to February 26th	99,792,828	117,208,463	
	Manufactured - Yellow and Br		
February 5th	1,530,543	2,217,904	
February 12th	1,103,635	2,487,465	
February 19th	1,361,517	2,503,930	
February 26th	1,724,192	2,135,960	
Total Four Week Period	5,719,887	9,345,259	
January 1st to February 26th	13,147.758	14,676,451	
	Total Mamufactured - Pounds		
February 5th	14,330,791	19,537,673	
February 12th	12,268,236	16,891,266	
February 19th	13,251,094	19,443,445	
February 26th Total Four Week Period	18,228,901	18,132,165 74,004,549	
January 1st to February 26th	58,079,022 112,940,586	131,884,914	
ontidary 150 to represent a confi			
February 5th	Shipments - Granulate	13,249,958	
February 12th	9,733,060	20,223,804	
February 19th	17,124,525	12,109,352	
February 26th	13,845,622	17,057,731	
Total Four Week Period	52,236,655	62,640,845	
January 1st to February 26th	92,631,558	117,593,097	
Sandary 1st to feer dary coth			
	Shipments - Yellow and Br	2,123,085	
February 5th	2,152,848 1,467,145	2,325,250	
February 12th	3, 323, 591	2,323,227	
February 19th February 26th	2,872,566	2,283,735	
Total Four Week Period	9,816,150	9,055,297	
	16,252,177	18,160,706	
January 1st to February 26th			
	Total Shipments -	Pounds	
February 5th	13,686,296	15,373,043	
February 12th	11,200,205	22,549,054	
February 19th	20,448,116	14,432,579	
February 26th	16,718,188 62,052,805	19,341,466 71,696,142	
Total Four Week Period	02,072,007		
Jamuary 1st to February 26th	108,883,735	135,753,803	
	Stock on Hand at End of Period - Pounds		
	126,141,575	97,059,589	



# EXPORTS OF CANADIAN REFINED SUGAR

Ocuntries of Destination of Canadian Refined Sugar exported during January, 1927.

(Josephled by External Trade Branch)

Countries of Destinations	January, 1927	
	Quantity Lbs.	Value \$
To United Kingdom	14,073,700	504,749
United States	•	
Belgium	22,400	613
Bermuda	98,400	5,534
British Guiana	36,900	1,819
British Honduras	78,900	4,238
British West Indies		
Barbados	44,000	2,867
Jamaica	99,700	5,763
Trinidad and Tobago	156,500	10,262
Other British West Indies	190,000	11,545
Newfoundland	1,121,900	75,779
Norway	851,200	28,417
St. Pierre and Miquelon	20,900	1,456
Total, January, 1927 Total, January, 1926	16,794,500 15,706,700	653,0 <b>42</b> 960, <b>48</b> 8

8/3/27 EC.

THE PROPERTY OF STREET THE DESCRIPTION OF THE PROPERTY OF THE PARTY My Comment 227, 5-3... ar ning and the state of South Dariting CHARLEST OF THE PROPERTY 337. Harry Land

### DOMINION BUREAU OF STATISTICS - INTERNAL TRADE BRANCH

IMPORTS OF RAW AND REFINED SUGAR, JANUARY, 1927.

(Compiled by the External Trade Branch)

### RAW SUGAR

Countries Whence Imported

Countries Whence Imported		
	Quantity Lbs.	Value \$
From United States	6,494,400	214,278
Australia	7,200,900	407,927
British Guiana	19,906,100	749,407
Cuba	11,232,200	322,464
Jamaica	225,700	8,996
San Domingo	18,546,100	540,668
Total, January, 1927 Total, January, 1926	63,605,400 41,893,505	2,243,740
REFINED	SUGAR	
From United States	205,900	12,186
British East Africa	900	40
Cuba	855,000	37,848
Nicaragua	1,600	
Total, Jamuary, 1927 Total, Jamuary, 1926	1,063,400 765,999	50,074 23,714

8/3/27 EAC.



....