CANADA

01

PHOPERTY OF THE LIBBARY

No. 12

Bosta DED V

WHENCH ELTERLY of ST.

DEPARTMENT OF TRADE AND COMMERCE DOMINION BUREAU OF STATISTICS AGRICULTURAL BRANCH

Vol. 9

32 013

CANADIAN SUGAR STATISTICS


for the four weeks period ended

NOVEMBER 30, 1929

Published by Authority of the Hon. James Malcolm, M.P.. Minister of Trade and Commerce

> OTTAWA 1929

+ +



DEPARTMENT OF TRADE AND COMMEPCE DOMINION BUREAU OF STATISTICS AGRICULTURAL BRANCH OTTAWA

(Issued December 17th., 1929)


Dominion Statistician:	R.H.	Coats, B.A.,	F.S.S. (Hon.),	F.R.S.C.
Chief, Agricultural Branch:	F.J.	Horning, B.A.	, F.S.S.	

Sugar Report for Four Week's Period Endea November 30th, 1929.

RAW SUGAR				
Week ended	1929	1928		
Stock on Hand at Be	ginning of Period - Pour	<u>ads</u>		
November 9th. "16th. "23rd "30th	46,602,852 78,511,471 70,740,539 79,388,164	35,521,702 31,935,679 42,509,972 33,976,894		
January 1st	39,785,728	59,011,455		
Receipts - Pounds				
November 9th " 16th " 23rd " 30th	53,294,209 9,7 <i>3</i> 9,426 21,874,096 14,772,813	19,630,943 26,401,282 13,745,960 17,834,389		
Total Four Week's Period	99,680,544	77,612,574		
January 1st to November 30th	891,084,772	839,531,143		
Meltings and Shipments - Pounds				
November 9th "16th "23rd "30th	21,385,590 17,510,358 13,226,471 14,708,008	23,216,966 15,826,989 22,250,309 19,480,510		
Total Four Week's Period	66,830,427	80,803,503		
January 1st to November 30th	851,417,531	866,211,825		
Stock on Hand at End of Period - Pounds				

79,452,969

32,330,773




- 2 -

REFINED SUGAR (Cane and Beet)

.

Week Ended	1929	1928
Stock on Hand at 1	Beginning of Period - Pour	<u>nds</u>
Icvember 9th	101,330,165	82,847,632
" lốth	114,961,385	88, 344, 697
" 23rd	123,214,441	91,083,393
" 30th	129,673,192	100,172,575
anuary 1st	102,862,903	98,930,220
Manufactu:	red - Granulated - Pounds	
cvember 9th	30,079,444	22,997,637
" 16th	25,029,952	20,438,814 25,647,430
" 23rd	21,210,732	25,647,430
" 30th	22,649,237	23,498,816
otal Four Week's Period	98,969,365	92,582,697
anuary 1st to November 30th	796,441,442	795,262,695
Manufactu:	red - Yellow and Brown - P	ounds
lovember 9th	2,174,460	1,556,516
" 16th	1,875,652	2,794,705
" 23rd	3,112,425	2,944,751 2,432,254
" 30th	2,562,179	2,432,254
otal Four Week's Period	9,724,716	9,728,226
armary 1st to November 30th	87,770,668	90,063,723
Total	Manufactured - Pounds	
ovember 9th	32,253,904	24,554,153
" 16th	26,905,604	23,233,519
" 23rd " 30th	24,323,157	28,592,181
" 30th	25,211,416	25,931,070
otal Four Week's Period	108,694,081	102,310,923
amuary 1st to November 30th	884,212,110	885, 326, 418
Tota	1 Domestic Shipments - Po	unds
ovember 9th	16,858,059	17,848,709
" 16th	17,767,633	19,978,381
" 23rd	16,283,001	18,653,693
" 30th	23,247,576	19,080,808
ctal Four Week's Period	74,156,269	75,561,591
anuary 1st to November 30th	826,084,259	826,833,424



Week Ended 1928 1929 Total Export Shipments - Pounds 1,208,379 516,442 849,306 811,361 1,765,225 884,915 1,581,405 977,032 November 9th " 16th Ħ 23rd 30th ŧ 3,385,488 Total Four Week's Period 5,208,577 January 1st to November 30th 30, 331, 354 51,211,738 Shipments - Granulated - Pounds 16,833,424 17,016,426 November 9th 16,145,692 15,543,557 19,734,017 17,651,131 16,915,133 16,825,329 " 16th Ħ 23rd

 " 30th
 19,734,017
 16,825,329

 Total Four Week's Period
 68,256,690
 68,408,019

 January 1st to November 30th
 768,049,223
 787,953,773

Shipments - Yellow & Brown - Pounds

November 9th " 16th " 23rd " 30th	1,789,860 2,506,856 2,320,849 4,490,591	2,040,662 2,843,692 2,587,866 3,066,840		
Total Four Week's Period	11,108,156	10,539,060		
January 1st to November 30th	88,366,390	90,091,389		
Total Shipments - Pounds				
November 9th " 16th " 23rd " 30th	18,623,284 18,652,548 17,864,406 24,224,608	19,057,088 20,494,823 19,502,999 19,892,169		
Total Four Week's Period	79,364,846	78,947,079		
January 1st to November 30th	856,415,613	878,045,162		

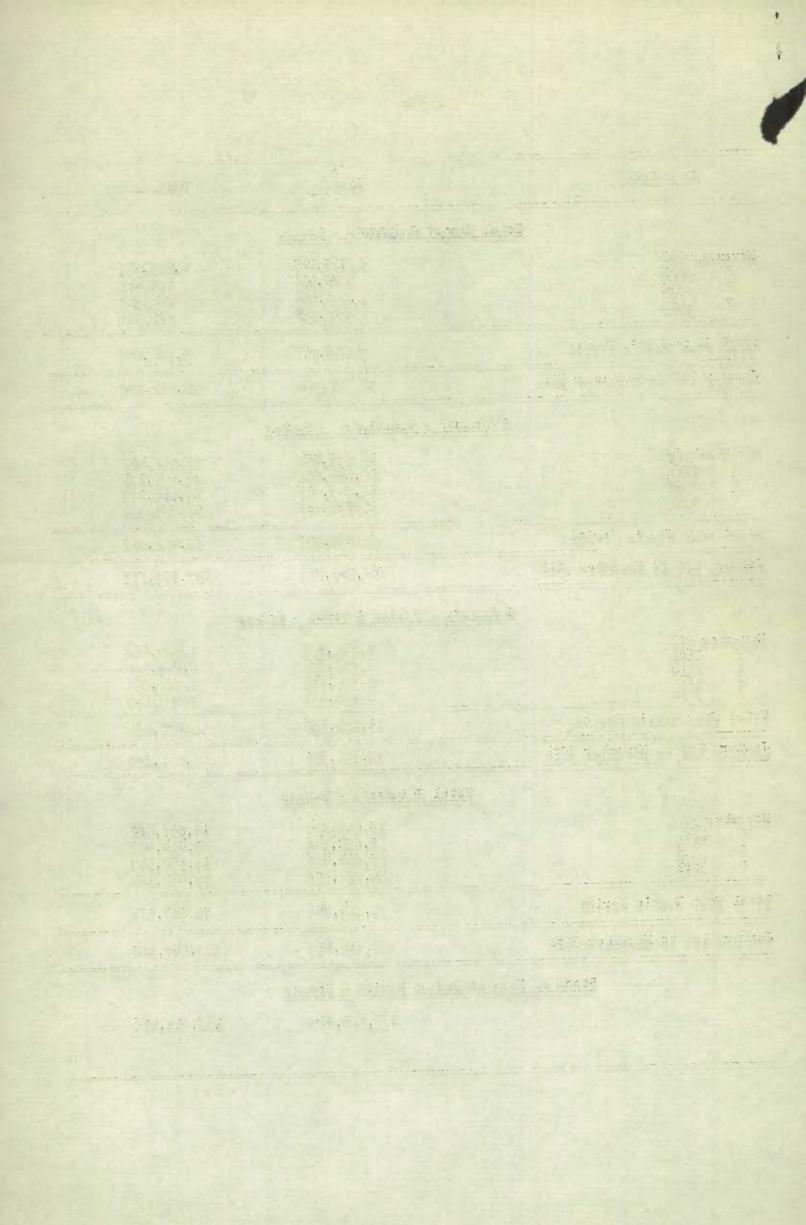
Stock on Hand at End of Period - Pounds

130,659,400

106,211,476

- 3 -

ş



IMPORTS OF RAW AND REFINED SUGAR, October, 1929. (Compiled by the External Trade Branch)

- 4 -


RAW SUGAR

.

Countries Whence Imported	Quantity Lbs.	Value \$		
From United States British Guiana British South Africa	16,100 10,533,600 13,291,900	674 302,090 368,487		
British West Indies Barbados Jamaica Trinidad Cuba Fiji Hayti Honduras Feru San Domingo	46,200 3,440,100 679,500 3,797,200 9,776,200 721,500 2,740,100 23,356,200 24,004,700	1,315 86,519 16,239 68,610 308,859 14,584 48,440 452,943 471,462		
Total October, 1929 Total October, 1928 Ten months ended October, 1929 Ten months ended October, 1928	92,403,300 87,785,100 710,225,900 748,423,700	2,140,222 2,443,309 17,961,735 24,375,601		
REFINED SUGAR				
United States Belgium Cuba Hong Kong Newfoundland	731,700 100,000 7,291,000 600 2,000	34,936 3,331 207,586 26 81		
Total October, 1929 Total October, 1928 Ten months ended October, 1929 Ten months ended October, 1928	8,125,300 4,247,200 35,926,700 35,642,200	245,960 149,740 1,080,208 1,371,922		

Sugar above No. 16 D.S. in colour when imported or purchased in bond in Canada by a recognized Sugar Refiner for refining purposes only.

Australia	7,549,000	191,942
British Guiana	1,588,900	41,953
Dutch East Indies	5,990,500	121,676
Total October, 1929	15,128,400	355,571



EXPORTS OF CANADIAN REFINED SUGAR

Countries of Destination of Canadian Refined Sugar exported during November, 1929. (Compiled by the External Trade Branch)

Countries of Destination	November, 1929	
	Quantity Lbs.	Value \$
United States	661,000	32,409
British Guiana	104,800	4,352
British Honduras	126,700	6,625
British South Africa	620,000	34,410
British West Indies		
Barbados	62,900	2,905
Jamaica	129,200	6,411
Trinidad	220,700	9,408
Other British West Indies	231,700	12,925
Bermuda	70,200	3,580
Newfoundland	2,165,300	117,894
St. Pierre and Miquelon	34,800	1,205
Virgin Islands	20,000	574
Total November, 1929 Total November, 1928 Eleven months ended November, 1929 Eleven months ended November, 1928	4,447,300 2,964,200 25,646,900 46,488,700	1,265,729

.

