

01

CANADA

DEPARTMENT OF TRADE AND COMMERCE

DOMINION BUREAU OF STATISTICS

AGRICULTURAL BRANCH

Vol. 9

No. 7

CANADIAN SUGAR STATISTICS

for the four weeks period ended

JULY 13, 1929

Published by Authority of the Hon. James Malcolm, M.P.,

Minister of Trade and Commerce

OTTAWA

1929


DEPARTMENT OF TRADE AND COMMERCE DOMINION BUREAU OF STATISTICS AGRICULTURAL BRANCH OTTAWA

(Issued July 31st, 1929).

Dominion Statistician: R.H. Coats, B.A., F.S.S.(Hon), F.R.S.C. Chief, Agricultural Branch: J.F. Horning, B.A., F.S.S.


Sugar Report for Four Week's Period Ended July 13, 1929.

Week ended	1929	1928
June 22nd " 29th July 6th " 13th January 1st.	Stock at Beginning of Period - Pounds 102,892,325 101,635,097 87,510,121 96,469,553	117,226,344 120,147,809 116,669,113 102,345,605
janualy 150.	39,785,728	99,011,499
June 22nd 1 29th July 6th 1 13th	Receipts - Pounds 17,805,806 5,236,779 21,720,792 11,848,573	24,127,069 14,664,391 5,129,608 878,087
Total Four Week's Period	56,611,950	44,799,155
Jamuary 1st. to July 13th.	416, 309, 449	496,040,505
Tune 22nd	Meltings and Shipments - Pounds 19.063.034	21,205,604
" 29th July 6th " 13th	19,361,755 12,761,360 17,703,228	18,143,087 19,453,116 23,059,958
otal Four Week's Period	6 8 ,889,377	81,861,765
January 1st. to July 13th	365,480,279	474,888,226
	Stock on Hand at End of Period - Pounds 90,614,898	80,163,734




REFINED SUGAR (Cane and Beet)

Week Ended	1929	1928
St	tock at Beginning of Period - Pou	nds
June 22nd	90,387,896	104,073,900
		302 367 (13)
	89,272,567	102,163,414
July 6th	87,491,017	100,103,096
" 13th	81,255,207	97,541,046
January 1st.	102,862,903	98,930,220
	Manufactured - Granulated - Pound	8
June 22nd		17,913,108
	16,360,263	
-7011	21,167,896	18,196,242
July 6th	16,565,594	14,015,598
n 13th	19,932,758	20,261,912
Total Four Week's Period	74,026,511	70,386,860
January 1st to July 13th	367,458,966	404,267,365
Mar	mufactured - Yellow & Brown - Pou	nds
June 22nd	1,240,573	1,454,437
7 29th	1,442,802	2,022,595
July 6th	1,137,923	1,849,560
" 13th	2,112,060	1,976,628
Total Four Week's Period	5,933,358	7,303,220
January 1st to July 13th	भ्भ, भ्भ5,721	47,501,351
	Total Mamufactured - Pounds	
June 22nd	17,600,836	19,367,545
" 29th	22,610,698	20,218,837
July 6th	17,703,517	15,865,158
1 13th	22,044,818	22,238,540
4) 0 11	22,047,010	
Total Four Week's Period	79,959,869	77,690,080
January 1st to July 13th	411,904,687	451,768,716
	Total Domestic Shipment - Pounds	
		30 400 7114
June 22nd	18, 388, 632	19,857,748
1 29th	23,887,110	21,169,147
July 6th	23,437,858	17,415,825
" 13th	29,961,506	26,194,338
4 / 1/11	c7,701,700	20,27,1770
Total Four Week's Period	9 5,675,106	84,637,058
701104	2),01),1200	
Jamuary 1st to July 13th	430,338,328	421,574,060



Week Ended	1929	1928
Total	Export Shipments - Pounds	
June 22nd	327,533	1,420,283
" 29th	505,138	1,110,008
July 6th	501,469	1,011,383
" 13th	262,512	774,244
Total Four Week's Period	1,596,652	4,315,918
January 1st to July 13th	11, 353 , 2 5 5	36,313,872
Shi pme	nts - Granulated - Pounds	
June 22nd	17,019,416	19,471,245
" 29th	22,290,372	20,401,419
July 6th	21,983,527	16,616,852 24,738,753
" 13th	27,717,147	٢٠,١٥٥,١٥٥
Total Four Week's Period	89,010,462	81,228,269
January 1st to July 13th	394,492,803	410,254,149
June 22nd 1 29th July 6th	Yellow & Brown - Pounds 1,696,749 2,101,876 1,955,800	1,806,786 1,877,736 1,810,356 2,229,829
Total Four Week's Period	2,506,871	7,724,707
	8,261,296	
Jamary 1st to July 13th	47,198,780	47,633,783
Tota	1 Shipments - Pounds	
June 22nd	18,716,165	21,278,031
" 29th	24,392,248	22,279,155
July 6th 13th	23,939,327	18,427,208 26,968,582
1)011	30,224,018	20,700,702
Total Four Week's Period	97,271,758	88,952,976
January 1st to July 13th	441,691,583	457,887,932
Stock on Han	d at End of Period - Pounds	
	73,076,007	92,811,004



Compiled by the External Trade Branch)

RAW SUGAR

Countries Whence Imported	Quantity Lbs.	Value \$
From		
United Kingdom	400	10
United States	44,800	1,243
British Guiana	7,816,200	200,992
British Honduras	9,408,100	164,641
British West Indies		
Barbados	21,821,700	562,484
Jamaica	4,357,200	115,150
Trinidad	19,345,300 434,800	510,507
Other British West Indies	17,861,800	11,556
iji	758,900	25,195
Peru	1,412,800	24,301
San Domingo	3,840,000	71.040
	3,000	,,,,,,,,,,,,,,,,,,,,,,,,,,,,,,,,,,,,,,,
Total June 1929	87,102,000	2,012,727
Total June, 1928	86.971,800	3,047,524
Six months ended June, 1929	352,828,700	9,165,613
Six months ended June, 1928	421,341,000	14,102,828
REFINED SUGAR		
Inited States	95,600	3,287
Barbados	7,800	212
British West Indies Other	44,800	1,243
Belgium	476,000	14,604
Phina	400	15
Cuba Cuba	640,000	16,623
Hong Kong	1,000	39
taly San Domingo	600	g 21
San Domingo		21
Total June, 1929	1,266,300	36,052
Total June, 1928	4,127,000	179,431
Six months ended June, 1929	14,968,200	463,230
Six months ended June, 1928	14,097,000	597.042
Sugar above No. 16 in colour when imported or purchase ized Sugar Refiner for refining purposes only.	ed in bond in Canada	by a recog-
British West Indies		
Jamaica	939,600	23,905
Trinidad	672,600	17,421
Other British West Indies	335,600	8,557
British Guiana	1,746,400	45,923
an Domingo	2,257,400	43,344
Total June, 1929	5,951,600	139,150

ic 1 = - off of beligned (Hoge: ingus Tli Bettermi son i - 2 lite a . asu 1 de. Sil Eme lend de den . 1920 Sil montin baded Jun . 1920 Sin montin . 1921 Countries of Destination of Canadian Refined Sugar exported during June, 1929.

(Compiled by the External Trade Branch)

Countries of Destination		June, 1929.		
	Quantity Lbs.	Value \$		
Inited States	100	7		
British Guiana	41,600	2,230		
British Honduras	115,900	4,778		
British West Indies				
Barbados	94,400	5,035		
Jamai ca	150,000	6,626		
Trinidad	59,600	3,252		
Other British West Indies	156,900	7,779		
ermuda	1,600	97		
Tewfoundland	1,025,100	45,818		
it. Pierre and Miquelon	4,500	216		
Virgin Islands	10,000	520		
Total June, 1929	1,659,700	76,358		
Total June, 1928	7,555,400	454,879		
Six Months ended June, 1929	10,148,000	488,303		
Six Months ended June, 1928	30,186,700	1,443,632		

