C A N A D A DEPARTMENT OF TRADE AND COMMERCE DOMINION BUREAU OF STATISTICS AGRICULTURAL BRANCH 6.1

No. 9

Vol. 9

32 013

CANADIAN SUGAR STATISTICS


for the four weeks period ended

SEPTEMBER 7, 1929

Published by Authority of the Hon. James Malcolm, M.P., Minister of Trade and Commerce

OTTAWA

1929



DEPARTMENT OF TRADE AND COMMERCE DOMINION BUREAU OF STATISTICS AGRICULTUPAL BRANCH OTTAWA


4

(Issued September 21st, 1929)

Dominion Statistician:	R.H.	Coats, B.A.,	F.S.S. (Hon.),	F.R.S.C.
Chief, Agricultural Branch:	F.J.	Horning, 3.A	, F.S.S.	

Sugar Report for Four Week's Period Ended September 7th, 1929.


RAW SUGAR				
Weak ended	1929	1928		
Stock on Hand at	Beginning of Period -	Pounds		
August 17th "24th "31st Sept. 7th	56,755,146 59,269,117 59,765,844 56,945,138	49,271,915 62,258,108 66,507,812 48,889,721		
January 1st	39,785,728	59,011,455		
	Receipts - Pounds			
August 17th 24th 31st Sept. 7th	25,208,975 17,090,964 14,550,927 13,046,792	38,648,276 24,637,634 6,164,826 16,269,576		
Total Four Week's Period	69,897,658	85,720,312		
Jamary 1st to September 7th	545,925,522	631,004,939		
Meltings and Shipments - Pounds				
August 17th "24th "31st September 7th	22,695,004 16,594,237 17,371,633 8,697,462	25,662,083 20,387,930 23,782,917 12,316,744		
Total Four Week's Period	65,358.336	82,149,674		
Jamary 1st to September 7th	524,416,782	637,173,841		
Stock on Hand at End of Period - Pounds				
	61,294,468	52,842,553		



	2	-	
 -	-	-	

REFINED SUGAR (Cane and Beet)

·				
Week Ended	1929	1928		
Stock at	Beginning of Period - Pounds			
August 17th "24th "31st Sept. 7th	77,909,726 84,018,127 85,67 ¹ ,895 84,298,997	79,934,391 77,372,122 79,109,690 81,333,379		
Jamary 1st	102,852,903	98,930,220		
Ma	mufactured - Gramulated - Pou	inds		
August 17th "24th "31st Sept. 7th	21,774,924 16,663,814 15,354,576 8,867,261	19,651,020 20,068,597 20,507,627 12,267,041		
Total Four Week's Period	62,660,575	72,494,285		
January 1st to September 7th	520,098,386	546,699,783		
Mamifac	tured - Yellow & Brown - Pour	nds		
August 17th "24th "31st Sept. 7th	1,606,167 2,196,949 1,672,442 1,081,144	1,472,921 1,526,638 961,995 1,234,833		
Total Four Week's Period	6,556,702	5,196,387		
January 1st to September 7th	61,115,258	60,900,713		
	Total Manufactured - Pounds			
August 17th " 24th " 31st Sept. 7th Total Four Week's Period	23, 381,091 18.860, 763 17,027,018 9,948,405 69,217,277	21,123,941 21,595,235 21,469,622 13,501,874 77,690,672		
January 1st to September 7th	581,213,644	607,600,496		
Total Domestic Shipments - Pounds				
August 17th " 24th " 31st Sept. 7th Total Four Week's Period	16,913,477 16,077,723 17,828,405 16,712,726	22,876,926 18,997,612 18,767,923 17,557,360		
January 1st to September 7th	67,532,331 590,625,045	78,196,821 		




	¢.#
	nzek -
and the second state of the se	4 . H. LAR . H. L.
a second of a s	1.1.1.2
the second se	
the second of an and the second of an and the	S. Int

A State of the second		27.1 A. M. 14.
1964.101.28 A		
en e	na na provinski provinski provinski stranov state stranov na provinski provinski ma provinski	Loby T stoud star Lotel
and the second second	146 A.S. A.	Tredicity of the required
		and a second to be able to the second of the second s

			a manufu	
Teek Inded	1929	1928		
Total Exp	ort Shipments - Pounds		n African analasin a	
August 17th	359,213	812,284		
" 24th	1,126,272	860,055		
" 31st	574,511 474,223	478,010		
Sept. 7th	474,223	872,449		
Total Four Week's Period	2,534,219	3,022,798		
January 1st to September 7th	16,391,045	41,903,192		
Ship	ments - Gramulated - Po	ounds	. A de er er menu	
August 17th	15,823,388	22,100,517		
" 24th	15,681,240	18,065,675		
" 31 st	16,659,053	17,411,324		
Sept. 7th	15,516,572	16,701,790		
Total Four Week's Period	63,680,253	74,279,306		
January 1st to September 7th	546,789,048	569, 373, 206		
Shipments -	- Yellow & Brown - Pour	<u>uds</u>		
August 17th	1,449,302	1,585,693		
" 24th	1,522,755	1,791,992		
" 31st	1,743,863	1,834,609		
Sept. 7th	1,670,377	1,728,019		
Total Four Week's Period	6, 386, 297	6,940,313		
January 1st to September 7th	60 227,046	60,752,066		
Total Shipments - Pounds				
August 17th	17,272,690	23,686,210		
" 24th	17,203,995			
" 31st	18,402,916	19,857,667 19,245,933		
Sept. 7th	17,186,949	18,429,309		
Tctal Four Week's Period	70.0066,550	81,219,619		
January 1st to September 7th	607,016,094	630,125,272		
Stock on Hand at End of Period - Pounds				
	77,060,453	76,405,444		

*



EXPORTS OF CANADIAN REFINED SUGAR

Countries of Destination of Canadian Refined Sugar exported during August, 1929. (Compiled by the External Trade Branch)

Countries of Destination	An	ugust, 1929.
	Quantity Lbs.	Value \$
Fritish Guiana	73,500	4,052
Fritish Honduras	160,000	8,668
Pritish West Indies		
Earbados	17,500	1,025
Jamaica	173,100	8,962
Trinidad	135,200	7,526
Other British West Indies	187,700	10,035
Bermida	46,000	1,093
Newfoundland	1,193,800	58,613
St. Pierre and Miquelon	62,900	2,267
Total August, 1929	2,049,700	102,241
Total August, 1928	3,174,300	180,969
Eight months ended August, 1929	14,234,100	677,090
Eight months ended August, 1928	37,625,800	1,874,897

Note .- Figures of Imports of Sugar for August not yet received.



H. .

Stast the Wildom ...

Countra a subtration for

Stat to the

- the second second second

the minist