34-2147

Published by Authority of the HON. W. D. EULER, M.P., Minister of Trade and Commerce.

CANADA

DOMINION BUREAU OF STATISTICS

CENSUS OF INDUSTRY

GENERAL MANUFACTURES BRANCH

REPORT

ON THE


HAT & CAP INDUSTRY

IN

CANADA

1938





DEPARTMENT OF TRADE AND COMMERCE DOMINION BUREAU OF STATISTICS GENERAL MANUFACTURES BRANCH OTTAWA - CANADA

Dominion Statistician: Chief, General Manufactures Branch: R. H. Costs, LL.D., F.R.S.C., F.S.S. (Hon.)

A. Cohen, B.Com.

THE HAT AND CAP INDUSTRY IN CANADA, 1938.

In 1938 reports were received from 158 establishments whose principal output consisted of hats and caps and hat and cap maker's materials. These establishments had a production valued at \$12,585,204, they employed 4,506 persons, paid out in salaries and wages the sum of \$4,382,654 and expended \$5,937,215 for materials. Capital invested amounted to \$6,548,684.

The hat and cap industry is mainly centered in Quebec and Ontario. Quebec, with 67 establishments in 1938, accounted for 41 per cent of the capital invested, 47 per cent of the persons employed, 46 per cent of the salaries and wages paid and 47 per cent of the gross value of production. Ontario, with 67 establishments in the same year, reported 48 per cent of the capital, 43 per cent of the persons given employment, 46 per cent of the amount paid out in salaries and wages and 44 per cent of the gross value of all production in the industry.

A general decline throughout the hat and cap industry occurred during 1938. The gross value of production decreased by \$1,104,164 or 8 per cent, 141 fewer persons were given employment, a decrease of 3 per cent, and the payroll also diminished to the extent of \$34,083 or 0.8 per cent. The cost of materials decreased by \$772,263 or 12 per cent. Capital invested decreased by \$610,110 or 9 per cent, the decline being due chiefly to a smaller inventory value of materials on hand, stocks in process, finished products, etc. on hand.

Prior to 1937 the hat and cap industry was considered as consisting of three main sections, (a) hats and caps, (b) millinery, factory made and (c) straw hats and shapes. In 1937, however, an attempt was made to arrive at a more advantageous division and the establishments reporting were classified, on the basis of principal products, into four sections, as follows, (a) hats, men's (b) hats, women's and children's, (c) caps and (d) hat and cap maker's materials. From the supplementary table of principal statistics in which the totals for the industry are broken down into the sections enumerated, it may be noted that "hats, women's and children's" accounted for 48 per cent of the gross value of production, 46 per cent of the number of persons given employment, 50 per cent of salaries and wages paid and 34 per cent of the total capital invested. The low percentage of total capital is due largely to the fact that a proportionately smaller inventory value of materials on hand, stocks in process, finished products, etc. on hand was reported, and not to a smaller investment in fixed capital.

In the hat and cap industry as a whole, "women's felt hats" with a value of \$3,395,245 was the most important item of production in 1938. This was followed by "men's felt hats", \$2,500,535 "felt hat bodies in the rough", \$1,856,074, "women's straw hats", \$1,718,549 and "cloth caps", \$1,171,350. These items represented approximately 84 per cent of the total production in the industry.

Statistics covering materials used in the industry are not collected in detail. Therefore, only the total cost is shown.

Of the 3,696 wage-earners employed by the hat and cap industry in 1938, males numbered 1,816 and females 1,880. Maximum employment was reached in April with 4,249 employed while the minimum numbered was 2,931 in December.

The imports of raw materials, partly manufactured and fully manufactured hats and caps during the year 1938 were valued at \$2,314,295 or \$489,955 less than in 1937. Fully manufactured headwear of all kinds accounted for \$583,290 of this total.

Hets and caps exported during 1938 were valued at \$231,412 or \$65,011 more than the 1937 total.

Table 1. - Principal Statistics, 1925 to 1938. Estab-Cost of Gross Year and lish-Capital Em-Salaries Materials Value of Used Production ments Invested and Wages Provinces ployees \$ No. \$ No. \$ 1925 119 7,168,891 3,782 3,454,172 5,891,213 11,862,745 4,843 4,490,204 7,593,496 15,896,059 150 7,853,564 1927 4,917 4,379,405 8,290,055 16,973,193 1928 159 8,164,615 1929 15,523,3.6 152 7,709,270 4,662 4,455,829 7,710,546 153 7,274,087 4,207 4,238,305 6,662,631 14,224,789 1930 6,935,142 3,679 3,642,713 6,107,297 12,037,652 1931 144 3,095 2,950,088 4,522,711 9,464,267 5,891,615 1932 130 3,350 2,755,766 3,900,160 8,786,642 5,521,356 1933 149 168 5,812,476 3,957 3,331,879 5,188,631 10,845,759 1934 3,659,281 5,549,013 11,524,478 6.451.000 4.211 169 1935 1936 170 6.892,337 4,465 4,015,492 6,148,286 12,373,810 CANADA Nova Scotia and New 95,427 212,697 316,538 Brunswick 3 331,178 153 2,878,812 2,036 1,778,914 2,815,447 5,623,518 Cuebec 75 2,793,461 2,043 1,968,182 3,307,186 5,834,148 Ontario71 16 320,560 195 143,271 292,315 525,751 Manitoba and Alberta 5 54,601 38 29,698 34,366 73,855 British Columbia ... 1937 171 7,158,794 4,647 4,416,717 6,709,478 13,689,368 CANADA Nova Scotia and New 3 164 265,578 455,168 Brunswick 345,410 114,700 2,023,368 3,155,861 6,480,112 Quebec 74 2,946,139 2,187 3,428,786 2,056 2,084,404 2,957,403 6,105,373 Onterio 73 Manitoba and Alberta 385,708 204 164,717 296,281 572,049 17 29,528 34,355 76,666 British Columbia ... 52,751 36 4

Table 1. - Principal Statistics, 1925 to 1938 - (Concl'd.) Estab-Cost of Gross Capital Materials Value of Year and lish-Em-Salaries Used Production and Wages Provinces ments Invested ployees \$ \$ \$ \$ No .. No. 1938 4,382,634 CANADA 158 6,548,684 4,506 5,937,215 12,585,204 Nova Scotia and New 3 170,000 275,934 513,526 Brunswick 203 246,316 Quebec 67 2,730,127 2,108 2,001,637 2,840,083 5,904,480 3,121,446 2,009,588 2,531,164 5,589,640 Ontario 67 1,945 Manitoba and Alberta 17 402,768 208 170,480 256,611 510,144 33,423 67,414 British Columbia ... 4 48,027 42 30,929

Profits or losses cannot be estimated from the Census figures as no data are collected for certain expense items, such as interest, rent, depreciation, taxes, insurance, advertising, etc.

Table 2. - Principal Statistics, Compared, 1937 and 1938,

Items		1937	1938		ncrease ecrease
Establishments reporting	No.	171	158	_	13
Capital invested Employees on salaries -	\$	7,158,794	6,548,684		610,110
Total	No.	810	810	O I V	
Male	No.	588	595	+	7
Female	No.	222	215		7
Total salaries	\$	1,354,703	1,335,714	-	18,989
Employees on wages -		- 07-	7 000		- 4-
Monthly average	No.	3,837	3,696	0	. 141
Male	No.	1,837	1,816	1000	21
Female	No.	2,000	1,880	-	120
Total wages	\$	3,062,014	3,046,920	- 1	15,094
Power Equipment -					
Units	No.	710	781	+	71
Horsepower capacity	H.P.	2,038	2,558	+	520
Cost of fuel and electricity.	\$	137,455	131,967	_	5,488
Cost of materials used	\$	6,709,478	5,937,215	6-5	772,263
Gross value of production	\$	13,689,368	12,585,204	- 1	,104,164

	Table 3.	- Principal	Statisti	cs by Sections	s, 1937 and	1938
Sections	Estab- lish- ments No.	Capital Invested	Em- ployees No.	Salaries and Wages	Cost of Materials Used	Gross Value of Production
1937		**	110 *	₹************************************	₩	Ψ
Hats, men's Hats, women's and	19	2,381,993	1,083	1,085,498	1,833,039	3,521,487
children's	1	2,373,844	2,179	2;238,241	2,978,522	6,502,509
Caps	61	1,636,728	863	694,080	1,233,339	2,344,858
makers' materials	11	766,229	522	398,898	664,578	1,320,514
TOTAL	171	7,158,794	4,647	4,416,717	6,709,478	13,689,368
1938						
Hats, men's Hats, women's and	17	2,166,780	1,078	1,078,735	1,535,141	3,281,024
children's	71	2,227,460	2,071	2,171,916	2,784,834	6,028,794
Caps	58	1,417,887	829	711,676	1,030,350	2,084,002
makers' materials	12	736,557	528	420,307	586,890	1,191,384
TOTAL	158	6,548,684	4,506	4,382,634	5,937,215	12,585,204

Table 4. - Total Production in the Hat and Cap Industry, 1937 and 1938 (For production by sections, see Table 5)

		1 9	3 7	1 9 3	8
Principal Products	Unit of Measure	Quantity	Selling Value at Factory	Quantity	Selling Value at Factory
Caps -			\$		\$
Cloth	Dozen	218,813	1,387,935	196,937	1,171,350
Uniform	11	6,879	111,767	8,829	125,151
Advertising and shop	H	21,395	21,463	31,666	32,743
Fur	n	8,192	85,630	4,115	42,845
Leather	11	13,074	95,847	13,533	88,846
Sport	11) 7 044	0.000	2,649	13,758
Other	n	1,844	8,866	115	650
lelmets	11	14,411	83,387	8,748	127,038
iats, men's -				12-11	
Felt -	11	05 750	0 347 070	00 400	0 037 000
Fur	"	85,750	2,143,678	82,466	2,017,600
Wool	11	49,998	629,400	41,470	482,735
Straw	11	25,091	137,395	37,171	146,938
Other	"	1,857	17,615	1,828	21,891

Table 4. - Total Production in the Hat andCap Industry, 1937 and 1938

P			s, see Table	19	3 8
*	Unit of Measure	Quantity	Selling Value at Factory	Quantity	Selling Value at Factory
			\$		\$
Hats, women's		C. L. O. H. T.	4		
Felt -	D	50 507	3 300 007	F4 707	2 02 0 4 99
Fur accessors	Dozen	52,381	1,166,063	54,393	1,212,475
Wool oncommend	57	178,555	2,134,703	172,662	2,066,391
Velour approved approve	88	5,403	161,617	6,242	116,379
Straw	\$8	11.4,576	1,824,446	103,620	1,718,549
Panama	99	4,659	53,641	3,758	55,358
Fabric		COLUMN TO STATE OF THE PARTY OF			ALL ME
Cotton	99	9,407	61,990	17,285	86,777
Silk all kinds	51	15,610	173,356	14,535	157,088
Wool	61	2,251	12,606	(1)	(1)
Velvet	41	10,814	167,483	10,087	159,216
Linen	11	_		1,394	21, 444
Other	11	(2)	(2)	en	134,854
lats, children's -		()	(-)		
Felt -				111111111111111111111111111111111111111	
Fur.	11	467	7,212	1	
Velour	41	(3)	(3)	296	2,794
	51			0 007	
Wool	11	13,074	112,478	9,067	77,836
Other		100	800	30.350	40.040
Straw	44	12,174	35,405	16,156	49,249
Fabric -					
Cotton	84	5,600	25, 250	3,750	12,789
Silk	84	3,667	24,400	(1)	(1)
Velvet	64	4,000	16,900	2,227	17,633
Other	44	1,389	18,875	2,979	20,574
lats, other	64	quant 2	180,911		
leadwear, other -			L, VIII DE		100000000000000000000000000000000000000
Tams and berets	11	30,129	93,560	21,133	52,951
Children's, not specified	11	3,759	22,557	26,729	82,342
Other	11	2004	ands.	5,000	10,000
at and cap makers' materia	1s-	1 7 7 LUL		,,,,,,,,,,,,,,,,,,,,,,,,,,,,,,,,,,,,,,,	20,000
Hat bodies in the rough	Ī				
Fur felt	11	77,063	802,764	85,491	784,070
Wool felt	11	290,829	1,282,430	281,663	1,072,004
Hat linings made for sal	e II	1	29100109 200	96,041	43,739
Hat sweat bands	ti ti	-	85,656	41,363	4,329
Buttons, badges, letterin)		41,000	4,000
	5, 11	1 2 200	40 837		57 494
other	99		40,837 69,693		51,494 48,878
lothing and personal fur-			00,000		10,010
nishings other than neck-				100	
Wear accessors of the fleck-	_		190,679)	
Neckwear		-	110,958	-	144,606
All other products (3)			52,772	/	69,769
Hats cleaned and reblocked	Dozen	4.095	36, 343	9,417	40,071
	NA CHARLE	1	13,689,368	7,72,	12,585,204
1) Included under "Other".	(0) 7	To a See Co	"Hats.other"	1937.	12000000

(1) Included under "Other" (2) Included in "Hats, other" 1937.
(3) Included in "Other" 1937.

The data given in the foregoing table must not be regarded as representing the total production of hats and caps in Canada as these are also produced in other industries. For complete output reference should be made to Alphabetical List of Products in the appendix to append monoral Manufactures of Canada

Table 5. - Production by Sections, (a) Hats, Men's, (b) Hats, Women's and Children's (c) Caps and (d) Hat and Cap Makers' Materials, for the Year 1938

		19	1938		
Principal Products	Unit of Measure	Quantity	Selling Value at Factory		
			\$		
Hats, men's -					
Fur felt	Dozen	74,744	1,917,106		
Wool felt	n	37,240	434,335		
Straw	ti	37,171	146,938		
Other	п	428	11,816		
Hets, women's -					
Fur felt, wool felt and velour	n	6,704	139,867		
Other	11	15,891	39,206		
All other hats, including helmets					
and cloth and leather caps	Ħ	3,969	27,252		
Hat bodies in the rough, fur felt	11	55,785	543,754		
Hats, cleaned and reblocked	n	2,724	20,750		
The state of the s		,	100,100		
TOTAL			3,231,024		

(b) Hats, Women's and Children's

Hats, women's -			
Felt			
Fur	Dozen	47,923	1,075,416
Wool	и	172,428	2,063,583
Velour	п	6,242	116,379
Straw	п	98,546	1,701,963
Panama	п	3,663	50,608
Fabric			
Cotton	11	16,625	85,923
Silk	11	14,535	157,088
Wool	n'	4,400	25,223
Velvet	п	10,087	159,216
Linen	н	1,394	21,444
Other	н		109,631
Hats, children's -			
Felt			
Wool	tt .	9,067	77,836
Other	tt tt	296	2,794
Straw	tt .	5,434	31,379
Out of a second	3	0, 101	01,013

Table 5. - Production by Sections, (a) Hats, Men's, (b) Hats, Women's and Children's, (c) Caps and (d) Hat and Cap Makers' Materials, for the Year 1938 - (Cont'd.)

		1938			
Principal Products	Unit of Measure	Quantity	Selling Value at Factory		
			\$		
(b) Hats, Wo	men's and Children'	s - (Cont'd.)			
		4-11-11	baseli		
Hats, children's - (Cont'd.)			THE RESERVE		
Velvet	Dozen	2,227	17,633		
Other headwear, not	11	6,275	31,225		
specified	п	26,729	82,342		
felt	TH.	4,570	60,890		
ther headwear	- 11	27,527	63,786		
Clothing and personal furnishings	AMA.	-	62,000		
All other products			32,435		
TOTAL		-	6,028,794		

(c) Caps

Caps -			
Cloth	Dozen	192,005	1,145,478
Uniform	n	8,829	125,151
Advertising and shop	п	31,666	32,743
Fur	11	4,115	42,845
Leather	11	13,046	84,466
Sport	-	2,764	14,408
Helmets	Dozen	5,048	37,538
Hats, men's -			
Fur felt and wool felt	п	11,060	177,020
Other	n	1,375	10,075
Hats, women's and children's	ff.	1,114	2,992

Table 5. - Production by Sections (a) Hats, Men's, (b) Hats, Women's and Children's (c) Caps and (d) Hat and Cap Makers' Materials, for the Year 1938 - (Concl'd.)

		1 9	3 8
Principal Products	Unit of Measure	Quantity	Selling Value at Factory
			\$
(c) Caps - (Cont'd.)		
Other headwear		106	2,165
Hat bodies in the rough, fur felt and wool felt. Buttons, badges, letter-	Dozen	(1)	(1)
ing, etc	**		48,100 232,627
furnishings, including			
neckwear			82,606
All other products	•	1	45,788
TOTAL			2,084,002

⁽¹⁾ Included in "Other".

(d) Hat and Cap Makers! Materials

Hat bodies in the rough, fur felt and wool felt Hat lining made for sale	Dozen	281,809	1,075,070
and hat sweat bands		•	48,064 48,929
Hats, cleaned and reblocked.	Dozen	6,693	19,321
TOTAL	The summer of th		1,191,384

x Includes only a small no. of doz. of fur felt hat bodies.

Table. 6 - Principal Statistics Grouped according to the size of Establishments, 1937 and 1938.

Production	Estab- 1 sh- ments	Capital Invested	Em	Salaries	Cost of Materials Used	Gross Value of Production
	No.	\$	No a	\$	\$	\$ -
1937	RELIGIO	BROW BUS		Man of		
Under \$5,000	16 45 39 39 29 2	57,744 483,332 750,559 1,274,429 3,062,304) 1,530,426	37 285 585 966 1,996	18,124 218,823 499,346 916,236 2,014,843 749,345	15,654 290,814 667,470 1,403,847 3,118,628 1,213,065	623,899 1,416,598 2,797,581 6,302,802
TOTAL	171	7,158,794	4,647	4,416,717	6,709,478	13,689,368

1938	F 6.8					a province
Under \$5,000	19 42 31 37 25 4	77,261 491,402 648,459 1,222,219 2,638,415 1,470,928	51 .290 480 940 1,753 992	25,649 236,221 394,740 908,543 1,882,973 934,508	23,588 262,664 524,700 1,244,106 2,565,714 1,316,443	53,502 585,652 1,115,875 2,630,484 5,253,581 2,946,110
TOTAL	158	6,548,684	4,506	4,382,634	5,937,215	12,585,204

Table 7. - Capital Invested, 1925 - 1938.

	Table 1 Capita	ul Invested, 1925 -	1900.	
	Fixed Capital	Working Ca	pital	
Year and Provinces	Present value of land, buildings, fixtures, machinery, tools, etc.	Inventory value of Materials on hand, Stocks in process, finished products, Fuel and Miscellaneous supplies, etc.	Cash, trad- ing and operating accounts, etc.	Total Capital
	\$	\$	\$	\$
1925	2,170,864 1,884,637 2,209,054 2,123,901 2,241,566 2,114,989 2,322,668 2,898,793	2,758,817 2,844,833 3,365,515 2,879,930 1,969,467 1,829,971 1,801,631 1,930,174	2,239,210 2,377,910 2,590,046 2,270,256 1,680,582 1,576,396 1,688,177 1,622,033	7,168,891 7,107,380 8,164,615 7,274,087 5,891,615 5,521,356 5,812,476 6,451,000
		2,300,000	2,044,000	0,101,000
1936				
Nova Scotia and New Brunswick Quebec	2,958,335 136,789 1,323,114	2,227,550 138,346 767,459	1,706,452 56,043 788,239	6,892,337 331,178 2,878,812
Ontario	1,331,561 136,388 30,483	1,177,516 125,223 19,006	798,109 58,949 5,112	3,307,186 320,560 54,601
1937	The state of			
CANADA Nova Scotia and New	2,995,475	2,377,978	1,785,341	7,158,794
Brunswick	143,610 1,317,679 1,354,417 149,640 30,129	133,700 885,414 1,193,816 151,006 14,042	68,100 743,046 880,553 85,062 8,580	345,410 2,946,139 3,428,786 385,708 52,751
1938				
CANADA	2,644,892	2,198,747	1,705,045	6,548,684
Nova Scotia and New Brunswick Quebec Ontario Manitoba and Alberta British Columbia	25,798 1,224,467 1,203,195 163,402 28,030	154,655 769,864 1,100,904 159,920 13,404	65,863 735,796 817,347 79,446 6,593	246,316 2,730,127 3,121,446 402,768 48,027

Table 8. - Employees by Sex and Remuneration, 1937 and 1938.

		1 9 3 7	1938
Salaried Employees -			Les Avend - Avend Avend
Total	No.	810	810
Male	No.	533	595
Female	No.	222	215
Total salaries	\$	1,354,703	1,335,714
Wage-earners -			Amen's Ar
Monthly average	No.	3,837	3,696
Male		1,837	1,816
Female		2,000	1,880
Total wages		3,062,014	3,046,920
All Employees -			
Total	No.	4,647	4,506
Male		2,425	2,411
Female		2,222	2,095
Total salaries and wages		4,416,717	4,382,634

Table 9. - Monthly Employment of Wage-earners, 1937 and 1938.

Months	the tent	1937			1938		
	Male	Female	Total	Male	Female	Total	
and the second s	No.	No.	No.	No.	No.	No.	
anuary	1,646	1,694	3,340	1,618	1,674	3,292	
ebruary	1,817	2,040	3,857	1,756	1,938	3,694	
larch	1,955	2,357	4,312	1,903	2,203	4,106	
pril	2,010	2,361	4,371	1,963	2,286	4,249	
lay	1,897	2,263	4,160	1,900	2,080	3,980	
une	1,894	2,011	5,905	1.,771	1,674	3,445	
uly	1,585	1,471	3,056	1,698	1,488	3,186	
ugust	1,837	2,097	3,934	1,924	2,019	3,943	
eptember	2,055	2,377	4,432	2,013	2,183	4,201	
ctober	1,946	2,155	4,101	1,883	2,008	3,891	
ovember	1,816	1,743	3,559	1,760	1,665	3,425	
December	1,665	1,420	3,085	1,600	1,331	2,931	
MONTHLY AVERAGE	1,837	2,000	3,837	1,816	1,880	3,696	

Table 10. - Number of Eage-Earners in the Month of Normal Employment, with Their Regular Hours of work and Average Weekly Earnings, 1938.

Number of Hours Number of Employees		Number of Hours Worked per Week	Number of Employees		
	Male	Female		Male	Female
30 hours or less	91	184	51 - 54 hours	169	58
31 - 43 hours	507	1,025	55 hours	28	6
44 hours	253	378	56 - 64 hours	71	37
45 - 47 hours	549	208	65 hours and over	78	5
48 hours	155	293	Average hours per week	45.1	40.8
19 - 50 hours	69	76	Average weekly earnings	20, 28	14,00

The above table does not include overtime.

Table 11. - Power Installation, 1937 and 1938.

		1937	1938		
Classes of Power	Number of Units	Manufacturers' Rating of Horse-power Capacity	Number of Units	Manufacturers' Rating of Horse-power Capacity	
Steam engines and) In use steam turbines) Idle			1	450 150	
Electric motors operated by) In use purchased power) Idle	680 3 0	1,98 9 49	767 12	1,903 55	
TOTAL POWER USED IN MANUFACTURING	710	2,038	781	2,558	
) In use Boiler installation) Idle	9	945 300	10 2	1,195 250	

Table 12. - Consumption of Fuel and Electricity, 1937 and 1938.

		1 9	3 7	1 9	3 8
Kinds of Fuel	Unit of Measure	Quantity	Cost Value at Factory	Quantity	Cost Value at Factory
Coal -	Ton		\$		\$
Bituminous Anthracite Coke (for fuel only)	(2000 Lb.)	7,288 2,287 33	44,767 14,957 378	7,052 2,178 50	42,573 14,082 508
Gasoline Fuel or diesel oil Wood Gas, manufactured Gas, natural Other fuel	Imp. Gal. " " Cord M.cu. ft. M.cu. ft.	996 1,335 10 11,543 700	216 187 61 9,774 280 448	999 25,216 14 8,932 950	224 1,256 77 9,026 456 278
TOTAL COST OF PUEL.		-	71,068		68,480
Electricity purchased (Including service charges)	K ₩. H.	3,602,335	66,387	3,523,776	63,487
TOTAL COST OF FUEL AND ELECTRICITY	end end		137,455	*** /	131,967

Table 13. - Imports of Materials Used and Products Made by the Hat and Cap Industry, Calendar Years 1937 and 1938.

	1937	1938
	Value	Value
	\$	\$
Hatters' fur, not on the skin	814,959	758,106
exclusively in the manufacture of hats and caps	255, 364	175,089
Hoods and shapes, wool felt	32,880	25,303
Hoods and shapes of fur felt or of wool and fur felt. Hoods and shapes, knitted, crocheted, plaited or woven in a single piece, and hoods and shapes of	35,023	16,108
braid, not sewn	258,014	201,339
Hoods and shapes, n.o.p	14,798	18,499
such bodies or shapes	303,266	226,553

Table 13. - Imports of Materials Used and Products Made by the Hat and Cap Industry, Calendar Years 1937 and 1938 - (Concl'd.)

	1937	1938
	Value	Value
	\$	\$
aterials of a class or kind not made in Canada for		
the manufacture of woven, knitted and plaited hat		
braids	198	74
oven fabrics, not exceeding three inches in width, in lengths of not less than 18 yards, of a class		The state of the
or kind not made in Canada, generally known as		
"single, double or four shot corded ribbon",		63835 TE
imported by manufacturers for use exclusively in		
their own factories in making the bands of hats		
or in binding the edge of the hat brim	116,256	106,703
eathers, fruits, grains, leaves and flowers, arti-	77 7 7 7 7 7 7 7 7 7 7 7 7 7 7 7 7 7 7	00% 0%3
ficial, suitable for ornamenting hats	313,107	203,231
ats of fur felt, or of wool and fur felt	322,803	277,762
ats, wool felt consecution	54,883 59,155	49,049
ets of straw, grass or chip	104,015	98,257
aps, bonnets and berets, n.o.p.	79,277	83,420
erets of wool, knitted and fulled	1,745	3,136
iners' safety helmets, of a class or kind not made	, , , , ,	,,,,,,,,,,,,,,,,,,,,,,,,,,,,,,,,,,,,,,,
in Canada, for use exclusively in mining		
operations	38,507	22,616
TOTAL VALUE OF IMPORTS	2,804,250	2,314,295

Table 14. - Exports of Hats and Caps, Calendar Years 1937 and 1938.

	1937	1938
	Value	Value
	\$	\$
Hats and Caps	166,401	231,412
TOTAL VALUE OF EXPORTS	166,401	231,412

APPENDIX

Firms manufacturing Hats and Caps in Canada in 1938 Classified by principal products as follows:

(a) Hats. Men's

NEW BRUNSWICK

Bardsley Hats Limited

7 King Square, Saint John

QUEBEC

Balfour Hat M'f'g. Co., Buckley-Brooks Hat Manufacturing Du Roy Limitee Globe Hat Works Limited Gotham Hat Company Limited Morgan, D. F. Limited Pelletier & Cie

3575 St. Lawrence Blvd., Montreal 907-911 Bleury Street, Montreal 619 Notre Dame Street, West, Montreal 74 Turgeon Street, Montreal 3575 St. Lawrence Blvd., Montreal 4821 Rouen Street, Montreal 1468 St. Elizabeth Street, Montreal

ONTARIO

Stetson, John B. Co. (Canada) Limited Biltmore Hats Limited Empire Hat & Cap Company Magill The Hatter Shuttleworth, J. R. & Sons Limited Crean, Robert & Company, Limited Fashion Hat & Cap Company Lanning, G. T. Limited

Hamilton Street, Brockville 155 Suffolk Street, Guelph 92 King Street West, Hamilton 69 Dundas Street, London 377 Dundas Street, London 12-18 Balmuto Street, Toronto 205 Richmond Street West. Toronto 79-81 Portland Street, Toronto 2.

ALBERTA

Smithbilt Hat Company

1208 First Street West, Calgary

(b) Hats, Women's and Children's

QUEBEC

Acme Hat Company, Limited Artistic Hat Manufacturing Company, The B. B. Hat Manufacturing Company, Limited, The 1449 St. Alexander Street, Montreal Belmore Hat Company, Limited Blue Bird Hat Manufacturing Company Limited Canadian Hat Manufacturing Company Limited Carleton Headwear Inc.

1193 Phillips Place, Montreal 455 St. Helen Street. Montreal 710 Notre Dame Street West, Montreal Room 606, 423 Mayor Street. Montreal 1470 Peel Street, Montreal 1470 Peel Street, Montreal

QUEBEC - (Concl'd.)

Charlebois Hat Company Columbia Hat Company, Limited Cooper, J. Inc. Crevier, L. P. Dominion Straw Goods Manufacturing Company Limited Fashion Headwear Limited Gloria Headwear Manufacturing Co. Ltd. Justine Hat Manufacturing Company, Limited Lennox Hat Manufacturing Co. Ltd., Lion Cap Company Majestic Hat Company, Limited Milady Hat Manufacturing Co. Ltd., Nadelle Hat Inc. National Hat Manufacturing Company Piko Hat Limited Progress Hat Manufacturing Company Limited

Rambler Hat Manufacturing Co. Ltd.,
Ros-Ann Manufacturing Company
Roy & Company, Limited
Simplex Headwear Company
Snappy Hat Manufacturing Company
Society Hat Manufacturing Company, Limited
Universal Ladies Hats, Inc.
Victoria Hat Manufacturing Company, Ltd.
Wonder Berets & Hats Limited

708 Notre Dame Street West, Montreal 736 Notre Dame Street West, Montreal 1470 Peel Street, Montreal 4076 Parc Lafontaine, Montreal

686 Notre Dame Street West, Montreal

1470 Peel Street, Montreal

690 Notre Dame Street West, Montreal 423 Mayor Street, Montreal Room 103-1485 Bleury Street, Montreal 710 Notre Dame Street West, Montreal 1470 Peel Street, Montreal 907 Victoria Square, Montreal 619 Notre Dame Street West, Montreal 649 Notre Dame Street West, Montreal 1470 Peel Street, Montreal Rooms 608-609, 3575 St. Lawrence Blvd. Montreal 372 St. Catherine St. W. Montreal 3643 St. Lawrence Blvd., Montreal 438 St. Helen Street, Montreal 736 Notre Dame Street West, Montreal 627 Notre Dame Street West, Montreal 460 St. Catherine Street West, Montreal 627 Notre Dame Street West, Montreal 446 St. Helen Street, Montreal Room 902, 1435 Bleury Street, Montreal

ONTARIO

Humphry's Hats American Hat Company, Limited Arlington Hat Company, Limited Art Maid Hat Company Attin Mfg. Co. Ltd., The Berk Hats Bond Hat Manufacturing Company, The Canadian Felt Hat Company Canton Hat Manufacturing Company, Limited Chicago Millinery Co. Ltd., Crozier, M. J. Company Croydon Hats Limited Dorothea Hats Limited Elite Hats Company, Limited Fashion Hat Manufacturing Company, Limited G. & G. Hat Manufacturing Company Gloria Hats Limited Godfrey, Sam J. & Company Goulding, G. & Sons, Limited Greens Canada, Limited

610 Princess Avenue, London 80 Wellington Street West, Toronto 54 Wellington Street West, Toronto 54 Wellington Street West, Toronto 317 Adelaide St. West, Toronto 317 Adelaide Street West, Toronto 54 Wellington Street West, Toronto 312-318 Adelaide Street West, Toronto 71-73 York Street, Toronto 80 Wellington St. West, Toronto 126 Wellington Street West, Toronto 54 Wellington Street West, Toronto 268 King Street West, Toronto 71 York Street, Toronto 317 Adelaide Street West, Toronto 312-318 Adelaide Street West, Toronto 108 Wellington Street West, Toronto 54 Wellington Street West, Toronto 55 Wellington Street West, Toronto 70 Wellington Street West, Toronto

ONTARIO - (Concl'd.)

Ideal Hat Company K & G Hats Limited Karen Ross Company, The Leader Hat Manufacturing Company Newton Hat Company, The Okun Brothers, Limited Paige Hats, Limited Palter Sons, Limited, The Peggy Anne Hat Company Princess Hat Company Rainbow Hats Limited Rogers Frankfort Company, Limited, The Standard Hat Company, Limited Superior Hat Company Suzanne Hat Company Variety Hat Company York Hat and Novelty Co.

352 Adelaide Street West, Toronto
317 Adelaide Street West, Toronto
88 Wellington Street West, Toronto
44 York Street, Toronto
71 York Street, Toronto
266-270 King Street West, Toronto
54 Wellington Street West, Toronto
126 Wellington Street West, Toronto
77 York Street, Toronto
74 Wellington Street West, Toronto
317 Adelaide Street West, Toronto
317-325 Adelaide Street, West, Toronto
54 Wellington Street West, Toronto
54 Wellington Street West, Toronto
54 Wellington Street West, Toronto
554 Wellington Street West, Toronto
5655 Wellington Street West, Toronto
5667 Wellington Street West, Toronto
5767 York Street, Toronto
577 York Street, Toronto
578 Adelaide Street West, Toronto

MANITOBA

Western Hat Manufacturing Co. Limited

290 McDermot Avenue, Winnipeg

BRITISH COLUMBIA

Korsch, Charles Limited

560 Cambie Street, Vancouver

(c) CAPS

NOVA SCOTIA

Lewis Limited

62 Elm Street, Truro

QUEBEC

Bob-Morris Cap Company Limited Backler, L. Limited Boston Cap Company British Hat & Cap Manufacturing Company, The Canadian Cap Manufacturing Company

Capital & Maple Leaf Cap Mfg. Co.
Comfort Cap Company
Crown Cap Manufacturing Company
Independent Cap & Hat Company
Kirel Cap Manufacturing Company
London Hat & Cap Manufacturing Company
Manhattan Cap Manufacturing Company
Paramount Cap Company

89 Montcalm Street, Hull 360 Recollet Street, Montreal 10 Ontario Street, West, Montreal 710 Notre Dame Street West, Montreal Room 203, 3575 St. Lawrence Blvd., Montreal

3660 St. Lawrence Blvd., Montreal 4384 St. Lawrence Blvd., Montreal 4097 St. Lawrence Blvd., Montreal 3563 St. Dominique Street, Montreal 3403 St. Lawrence Blvd., Montreal 710 Notre Dame Street West, Montreal 3666 St. Lawrence Blvd., Montreal 5505 St. Lawrence Blvd., Montreal

QUEBEC - (Conclad.)

Principal Hat & Cap Manufacturing Company, The 390 Graig Street West, Montreal Progress Brand Cap Company St. Lawrence Cap & Hat Manufacturing Co. The Scully, William Limited Sport Cap Compay Star Cap Uniform Company Superior Cap Company, The Winstan, Julius Reg'd. Wolfe Cap Company

440 McGill Street, Montreal 15 Mount Royal Avenue, West, Montreal 1202 University Street, Montreal 3686 St. Lawrence Blvd., Montreal 929 Windsor Street, Montreal 1595 St. Lawrence Blvd., Montreal 10 Ontario Street West, Montreal 680 Notre Dame Street West, Montreal

ONTARIO

Hamilton Uniform Cap Company McFadyen, J. & J. Cap Company Victoria Cap Company Ottawa Imperial Cap Company Travers Aprons Limited Uniform Cap Company Capital Cap & Headwear Company Durable Hat & Cap Co. Eaton, T. Company Limited, The Harris Brothers Cap Company Hewer, A. B. Cap Company Imperial Hat & Cap Company Muir Cap & Regalia Limited Palter Cap Company, Limited Rayman Cap Manufacturing Company, The Royal Hat & Cap Company Style-Bilt Cap Company Triangle Hat Company Windsor Cap & Textiles Limited

214 King-William Street, Hamilton 17 Main Street East, Hamilton 52 John Street North, Hamilton 102 Rideau Street, Ottawa 84 Slater Street, Ottawa 131 Bank Street, Ottawa 44 York Street, Toronto 260 Spadina Avenue, Toronto 33 59 Terauley Street, Toronto 2 654 College Street, Toronto 54 Wellington Street West, Toronto 76 York Street, Toronto 51 Simcoe Street, Toronto 221 Richmond Street West, Toronto 232 Dundas Street West, Toronto 205 Richmond Street West, Toronto 54 Wellington Street West, Toronto 108 Wellington Street West, Toronto 73 Sandwich Street East, Windsor

MANITOBA

Acme Cap Manufacturing Company Limited, The Beaver Cap Company Brill Cap & Neckwear Company Buffalo Cap & Neckwear Limited D. M. C. Cap Manufacturing Company Ltd., Echlin Manufacturing Company Manitoba Cap Company Medzon & Herman Mid-West Cap Company New York Brand Cap Company Progress Cap Manufacturing Company Paine Cap Company Standard Cap & Novelty Manufacturing Co.,

70 Arthur Street, Winnipeg Room 5, 532 Main Street, Winnipeg 70 Arthur Street, Winnipeg 250 McDermot Avenue, Winnipeg 290 McDermot Avenue, Winnipeg 592 Notre Dame Avenue, Winnipeg 376 Donald Street, Winnipeg 286 Bannatyne Avenue, Winnipeg 335 William Street, Winnipeg Room 210, 130 Princess Street, Winnipeg 615 Main Street, Winnipeg Room 8, 205 Alexander Street, Winnipeg 589 Main Street, Winnipeg

ALBERTA

Regal Cap Manufacturing Company

10130 99th Street, Edmonton

BRITISH COLUMBIA

Coast Cap Manufacturing Co. Western Cap Company Limited

446 Homer Street, Vancouver 363 East Hastings Street, Vancouver

(d) HAT AND CAP MAKERS MATERIALS

NEW BRUNSWICK

Hub Hat Manufacturing Company

624 Main Street, Moncton

QUEBEC

Anglo Italian Felt Company Limited, The Canadian Hatters Supply Company Limited Canadian Pompom Mfg. Co., Parisian Hat & Bag Company Rose Gold Stamping & Hat Lining Co. Selco Hat Frame Limited

425 Marien Avenue, Montreal East 360 Recollet Street, Montreal 2329 Delorimier Avenue, Montreal 4140 St Lawrence Blvd. Montreal 3535 De Bullion Street, Montreal 619 Notre Dame Street West, Montreal

ONTARIO

Lancashire Felt Company of Canada Limited, The 252 York Road, Guelph Rideau Hatters 561 Sussex Street, Ottawa North The Hatter 1271 Bloor Street West, Toronto 4.

MANITOBA


Litman, Joseph


465 Dufferin Avenue, Winnipeg

BRITISH COLUMBIA

Linforth Hat Manufacturing Company 112 Hastings Street West, Vancouver

000	





STATISTICS CANADA LIBRARY
BIBLIOTHEQUE STATISTIQUE CANADA
1010758684