47-204

R

CANADA

DEPARTMENT OF TRADE AND COMMERCE DOMINION BUREAU OF STATISTICS FOREST PRODUCTS BRANCH

PRELIMINARY REPORT

on the

SPORTING GOODS INDUSTRY

in CANADA 1928 - 1929

(Subject to revision on further examination of individual reports)

Published by Authority of the Hon. H. H. Stevens, M.P.,
Minister of Trade and Commerce

OTTAWA

+ + +

1931

Note,— Production figures as given in this bulletin do
not necessarily represent the total output in Canada of the
commodities listed, as there may be also a considerable production in other industrial groups. For complete information
this bulletin must be read with the rest of the series on wood-using
industries and other publications of the Census of Industry.

DOMINION BUPEAU OF STATISTICS

CENSUS OF INDUSTRY ----- FOREST PRODUCTS STATISTICS

OTTAWA -- CANADA.

Dominion Statistician: Forest Products Statistics: R. H. Coats, B.A., F.S.S., (Hon.), F.R.S.C.

R. G. Lewis, B. Sc., F.

The Sporting Goods Industry, 1928 and 1929:


Ottawa, January 1931.— A preliminary report on the manufacture of sporting goods in Canada in 1928 and 1929 has recently been issued by the Forest Products Branch of the Dominion Bureau of Statistics. This report covers the operations of wood-working factories which specialize in the manufacture of sporting goods and in most cases covers the greater part of the production of these commodities in Canada. The production of sporting goods, however, is frequently carried on as a side line in wood-working factories classed in other industrial groups.

There were 23 establishments specializing in sporting goods in 1929, of which 15 were located in Ontario, 5 in Quebec, 1 in Nova Scotia and 2 in Manitoba. The capital invested amounted to \$2,022,334 and the employees numbered 525, with wages and salaries amounting to \$505,972. The fuel used cost \$11,725 and the power employed was 1,047 H.P. The materials used cost \$943,709 and the gross value of production was \$2,184,022, the net value or the value added by manufacture being \$712,965.

The wood used in the industry was chiefly sawn softwood lumber amounting to 1,872 M ft. board measure, valued at \$76,576; 756 M ft. hardwood lumber at \$67,609; 341 cords of hardwood bolts at \$4,981 and vencer and plywood valued at \$3.540. All other materials were valued at \$790,903.

The more important items among the principal products were hockey sticks, numbering 532,306 and valued at \$207,852; tennis racquets numbering 43,750 and valued at \$213,861. Comparatively few skils were made in this industry, the greater number being turned out as side lines in boat and conoe factories.

The following tables give, first a comparative summary of the principal statistics of the industry for 1928 and 1929, followed by detailed comparative tables covering the distribution of establishments, materials used, products manufactured, capital invested, employment fuel and power.



The Sporting Goods Industry, 1928 and 1929:

Table 1. - Principal Statistics, 1928 - 1929.


Items		1928	1929
Establishments Capital invested Employees on Salaries Salaries paid Employees on Wages Wages paid	No. \$ No. \$ No. \$	22 1,843,501 70 94,458 426 371,681	23 2,022,334 76 99,246 449 406,726
Fuel used Power employed Cost of materials Value of products	\$ H.P. \$	10,111 856 878,529 1,997,023	11,725 1,047 943,709 2,134,022

Table 2. - Distribution of Establishments by Provinces, 1928 - 1929.

Provinces	1928	1929
P. OVINCES	No.	No.
CANADA	22	23
Nova Scotia	1	1
Quebec	5	5
Cntario	14	15
Mani toba	2	2

Table 3. - Materials Used, 1928 - 1929

Materials -		Que	antity	Value		
		1928	1929	1928	1929	
			1 1 1 1 1 1 1 1 1 1 1 1 1 1 1 1 1 1 1	\$	\$	
TOTAL		-	_	878,529	943.709	
Lumber or logs - softwood	M ft. b.m.	258	462	5,076	13,881	
Lumber or logs - hardwood	п	1,700	2,166	131,420	130,304	
Bolts, etc hardwood	Cords	3,565	341	34,643	4,981	
Venger and plywood	M surf. ft.	110	169	1,989	3,640	
All other materials	Value		dent)	705,401	790,903	



The Sporting Goods Industry, 1928 and 1929.


Table 4. - Products Hanufactured

Products	Numbe	er	Value of Products and work done during the year -	
	1928	1929	1928	1929
	No.	No.	\$	\$
Hockey Sticks	615,732	632, 306	135,947	207,852
Tennis and other racquets	54,023	48,750	177,649	213,861
Skiis Prs.	22,163	18,777	45,825	62,410
All other sporting goods including bowling alley construction, ten, five candle and duck pins, alley bowls, billiard and pool tables, cues and supplies, lacrosse sticks, baseball bats and balls, golf balls, golf stick heads, clubs and shafts, sleighs, coasters, toboggans, gymnasium supplies, blackbird targets and all other sporting goods.			1,507,836	1,623,240
All other wooden products lumber boxes, handles, dowels, furniture, patterns and models,	-	-	79,766	76,659
TOTAL		_	1,997,023	2,184,022

NOTE: Data given above do not necessarily represent the total Canadian production under each heading, since these products are also listed under other industries.

Table 5. - Capital Invested, 1928 - 1929.

	1928	1929
	\$	\$
TOTAL	1,843,501	2,022,334
Land, buildings, fixtures and machinery	781,369	906,500
Materials, stocks, etc., on hand	530,006	555,220
Cash, trading and operating accounts	532,126	560,614



The Sporting Goods Industry, 1923 and 1929.

Table 5A. Employment, 1928.

Classes of Employees	Total Number of Employees	Males	Females	Total Salaries and Wages
				\$
TOTAL	496	363	133	466,139
Salaried Employees Employees on Wages	70 426	46 317	24 109	94,458 371,681

Table 6B. - Employment, 1929


Classes of Employees	sses of Employees of Employees		Females	Total Salaries and Wages	
TOTAL	525	392	133	\$ 505,972	
Salaried Employees Employees on Wages	76 449	49 343	27 106	99,246 406,726	

Table 7. - Fuel Used, 1928 - 1929:

Kind of Fuel	6	Quantity		Value	
		1928	1929	1928	1929
TOTAL				\$ 10,111	\$ 11,725
Eituminous coal	Tons	1 157	3.067		1
Anthracite coal	in Tons	1,153	1,063	6,932 315	7,778
Lignite coal	11	2	155	18	1,037
Coke for fuel only Gasoline	Gals.	- 6	2	- 1	24
Wood	Cords	61	3	469	33
Gas Other fuel	M. c.ft	705	446	576 1,800	369

Table 8. - Power Employed, 1928 - 1929.

Power Units	No. of Un	its	Total H. P.	
	1928	1929	1928	1929
TOTAL POWER USED	121	142	1,288	1,047
Stationary Engines - Steam Oil, gas and casoline	2	3	150	220
Hydraulic Turbines		-		_
Electric Motors - (a) Purchased Power (b) Generated Power	114	139 1	706	827 21
Boilers Installed	5	7	432	547



Sporting Goods were the Principal Products of the Following Firms in 1929-

MOVA SCOTIA

Canada Ski Co. Ltd.

St. Patrick and St. Anthony Sts., Anapolis Royal.

QUEBEC

Bourassa and Reniere Choquette, Jos. Draper-Maynard Co. McNiece and Orchard Ltd. Swedish Canadian Ski Co. St. Paulin. 1439 Ave. Hotel de Ville, Montreal. Sutton, Que. 1629 St. Catherine St. W., Montreal 930 St. George St., Montreal.

QNTARIO

Billiard Cue & Fibre Works
Bentley's Sporting Goods Ltd.
Brunswick-Balke-Collander Co. of Canada
Canada Fishing Tackle Mars. Ltd.
Canada Golf Ball Co. Ltd.
Hespeler Wood Specialty Co. Ltd.
Lally Lacrosse Mfg. Co.
Long, Nelson, and Sons
Martin Golf Co.
Northern Ski Factory (Pajala Bros.)
Spalding, A.G. & Bros., (Canada) Ltd.
Salyards, E.B. & Sons, Ltd.,
Slazengers (Canada) Ltd.,
St. Mary's Wood Specialty Co. Ltd.
Wilson, Harold, A. Co. of Toronto, Ltd.

178 George St., Toronto.
752-2nd Ave., Niagara Falls.
358 Bay Street, Toronto.
Havelock H.O. Toronto.
241 Dovercourt Rd., Toronto.
Hespeler.
Cornwall.
John St. N., Hamilton.
89 Jarvis St., Toronto
404 Copper Cliff Road, Sudbury.
5 Edward St., Brantford.
Guelph St., Preston.
827 Queen St., E., Toronto.
St. Mary's
299 Younge St., Toronto.

MANITOBA

Leduc, J. L. Mason, W.J.

580 Bannatyne Ave., Winnipeg. 406 Stradbrook Ave., Winnipeg.



1. 10