### **Canadian Foreign Post Indexes**

October 2016



Statistics Statistique Canada Canada

# Canada

### How to obtain more information

For information about this product or the wide range of services and data available from Statistics Canada, visit our website, www.statcan.gc.ca.

You can also contact us by

#### email at STATCAN.infostats-infostats.STATCAN@canada.ca

telephone, from Monday to Friday, 8:30 a.m. to 4:30 p.m., at the following numbers:

<ul> <li>Statistical Information Service</li> <li>National telecommunications device for the hearing impaired</li> <li>Fax line</li> </ul>	1-800-263-1136 1-800-363-7629 1-514-283-9350
Depository Services Program	

- Inquiries line
- Fax line

D

1-800-635-7943 1-800-565-7757

### Standards of service to the public

Statistics Canada is committed to serving its clients in a prompt, reliable and courteous manner. To this end, Statistics Canada has developed standards of service that its employees observe. To obtain a copy of these service standards, please contact Statistics Canada toll-free at 1-800-263-1136. The service standards are also published on www.statcan.gc.ca under "Contact us" > "Standards of service to the public."

### Note of appreciation

Canada owes the success of its statistical system to a long-standing partnership between Statistics Canada, the citizens of Canada, its businesses, governments and other institutions. Accurate and timely statistical information could not be produced without their continued co-operation and goodwill.

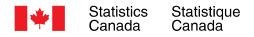
Published by authority of the Minister responsible for Statistics Canada

© Her Majesty the Queen in Right of Canada as represented by the Minister of Industry, 2016

All rights reserved. Use of this publication is governed by the Statistics Canada Open Licence Agreement.

An HTML version is also available.

Cette publication est aussi disponible en français.



### Canadian Foreign Post Indexes October 2016

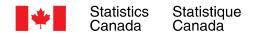
These indexes are calculated to establish and adjust the Post Living Allowance (PLA) paid to Canadian government employees serving outside Canada. They are comparative measurements that numerically express the difference between the retail prices of a representative basket of goods and services at a foreign location with prices for a similar basket of goods and services in Ottawa.

Monthly release notes (www.statcan.gc.ca/pub/62-013-x/2016010/notes-avis-eng.htm )

Four separate groupings of indexes are provided, each among them reflecting the specific terms and conditions of service for the members of one of the following categories of personnel:

- persons serving under the terms and conditions of the Foreign Service Directives (www.statcan.gc.ca/pub/62-013-x/2016010/fsd-dse-eng.htm ) (FSDs);
- persons working under the provisions of the Technical Assistance Handbook (TAH) (www.statcan.gc.ca/pub/62-013-x/2016010/cida-acdi-eng.htm);
- Canadian Forces (www.statcan.gc.ca/pub/62-013-x/2016010/cf-fc-eng.htm ) members serving outside the country either under the terms and conditions of the Military Foreign Service Instructions (MFSIs) or the Foreign Service Directives (FSDs);
- persons working in the Private Sector (www.statcan.gc.ca/pub/62-013-x/2016010/ngo-ong-eng.htm).

The Guide to the Post Index (www.statcan.gc.ca/pub/62f0072g/62f0072g2010001-eng.htm), which was revised in June 2010, remains available.



### Monthly release notes

#### October 2016

This is to advise you of the renewed validity of Post Indexes calculated for the purpose of the Post Living Allowance applicable to Canadian Government expatriate personnel or persons under contract. All users must consult with Statistics Canada to ensure that the appropriate index is used.

The Guide to the Post Index (www.statcan.gc.ca/pub/62f0072g/62f0072g2010001-eng.htm ), which was revised in June 2010, remains available.

New Post Indexes have been requested for the following locations and are now published.

#### Table 1

New Post In	dexes
-------------	-------

Country	Post	Military Code	Requested by	Post Index	Date
Estonia	Tallinn	ES04	Department of National Defence	111	July 2016 - September 2016
Germany	Köln	OS07	Department of National Defence	103	July 2016 - September 2016
Poland	Szczecin	PL04	Department of National Defence	97	July 2016 – September 2016

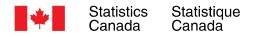
The Department of National Defence and Global Affairs Canada requested that the following Indexes be discontinued.

#### Table 2 Discontinued Indexes

Country	Mission City	Table	DND Code
Afghanistan	OP ADDENDA, Kabul	Canadian Forces	OP23
Afghanistan	Kabul	Canadian Forces	ZZ18
Bahrain	OP FOUNDATION, Bahrain	Canadian Forces	OP54
Cambodia	Phnom Penh	Canadian Forces	ZZ31
Congo, Democratic Republic of	OP CROCODILE, Kinshasa	Canadian Forces	OP13
Congo, Democratic Republic of	OP CROCODILE, Goma	Canadian Forces	OP31
Cyprus	OP LION, Cyprus	Canadian Forces	OP70
Djibouti	OP FOUNDATION (unaccompanied)	Canadian Forces	OP96
Egypt	OP CLUMET, El Gorah	Canadian Forces	OP16
Haiti	OP HAMLET	Canadian Forces	OP42
Haiti	Port-au-Prince	Canadian Forces	ZZ09
Haiti	Regions of Haiti	Canadian Forces	ZZ10
Iraq	OP IMPACT, Baghdad	Canadian Forces	OP35
Iraq	OP IMPACT, Erbil	Canadian Forces	OP36
Israel	OP JADE, Tiberias/Golan Heights	Canadian Forces	OP06
Israel	OP PROTEUS, Jerusalem	Canadian Forces	OP53
Jordan	OP PROVISION, Amman	Canadian Forces	OP03
Jordan	OP FOUNDATION	Canadian Forces	OP95
Kosovo	OP KOBOLD	Canadian Forces	OP76
Kuwait	OP IMPACT, Kuwait	Canadian Forces	OP33
Kuwait	OP SP HUB, Kuwait City	Canadian Forces	OS09
Lebanon	OP PROVISION, Beirut	Canadian Forces	OP05
Lebanon	OP PROVISION, Beirut w/m	Canadian Forces	OP08
Lebanon	OP JADE, Tyre	Canadian Forces	OP20
Poland	OP REASSURANCE, Drawsko Pomorskie	Canadian Forces	OP38
Qatar	OP IMPACT, AI Udeid AFB	Canadian Forces	OP34
Qatar	OP FOUNDATION, Doha	Canadian Forces	OP80
Sudan	OP SAFARI, Sudan	Canadian Forces	OP67
Turkey	OP PROVISION, Ankara	Canadian Forces	OP02
Ukraine	OP UNIFER, Kemenets Pololskiy	Canadian Forces	OPA1
Ukraine	OP UNIFER, Yavoriv	Canadian Forces	OPA2
Ukraine	Kyiv	Canadian Forces	ZZ30

West Bank and Gaza	Palestinian Territories	Canadian Forces	ZZ17
World	HMCS OPS	Canadian Forces	OP91
World	Operations Other	Canadian Forces	OP99

Other Post Index adjustments are indicated on the basis of our continuing monthly reviews. These adjustments are predicated on shifts in the current values of the respective currencies used at the posts relative to the Canadian dollar. They also take into account comparative rates of change in consumer prices at these posts and in Ottawa since the last surveys were carried out.



# **Foreign Service Directives Post Indexes**

(Ottawa = 100)

Post indexes in bold were updated or are new in October 2016.


Country	Post	Survey date	Previous index	Current index	Effective date	Exchange rate CAN\$	Currency
Afghanistan	Kabul			100	Sep-2003	0.029245	Afghani
Algeria	Algiers	Dec-2014	114	107	Apr-2016	0.012528	Dinar (A <b>l</b> geria)
Australia	Canberra	Nov-2013	124	128	Sep-2016	1.011474	Dollar (Australia)
Australia	Canberra	Nov-2013	129	133 (f)	Sep-2016	1.011474	Dollar (Australia)
Australia	Sydney	Nov-2013	127	132	Sep-2016	1.011474	Dollar (Australia)
Australia	Sydney	Nov-2013	132	137 (f)	Sep-2016	1.011474	Dollar (Australia)
Austria	Vienna	Aug-2013	137	131	Apr-2016	1.501226	Euro
Bangladesh	Dhaka	Nov-2013	124	128 (d) (1)	Oct-2016	0.016925	Taka
Barbados	Bridgetown	Feb-2015	138	132	May-2016	0.647274	Dollar (Barbados)
Belgium	Brussels	Aug-2015	131	129	Jun-2016	1.492736	Euro
Belgium	Brussels	Aug-2015	137	136 (d)	Jun-2016	1.492736	Euro
Benin	Cotonou	L		102 (a)	May-2016	0.002262	Franc (C.F.A.)
Bolivia	La Paz	Jul-2011	130	126 (a)	May-2016	0.193416	Boliviano
Brazil	Brasilia	Mar-2015	119	125	Aug-2016	0.406042	Real
Brazil	Rio de Janeiro	L	120	127	Aug-2016	0.406042	Real
Brazil	Sao Paulo	Mar-2015	120	127	Aug-2016	0.406042	Real
Brunei Darussalam	Bandar Seri Begawan	May-2012	115	110 (a)	Apr-2016	0.967223	Dollar (Brunei)
Burkina Faso	Ouagadougou	Mar-2013	127	119	May-2016	0.002262	Franc (C.F.A.)
Burma (Myanmar)	Yangon	Oct-2013	94	98 (a)	Apr-2016	0.001108	Kyat
Cambodia	Phnom Penh	Mar-2013	111	115 (a) (1)	Oct-2016	0.000326	Riel
Cameroon	Yaoundé	Jul-2015	127	122	Apr-2016	0.002289	Franc (C.F.A.)
Chile	Santiago	Feb-2015	108	112	Jan-2016	0.001984	Peso (Chile)
China	Beijing	Jan-2015	131	126	Jul-2016	0.199535	Yuan Renminbi
China	Chongqing	Jan-2015	124	120	Jul-2016	0.199535	Yuan Renminbi
China	Guangzhou	Mar-2015	136	131	Apr-2016	0.207458	Yuan Renminbi
China	Hong Kong	Jan-2015	159	153	May-2016	0.168580	Dollar (Hong Kong)
China	Shanghai	Jan-2015	138	134	Apr-2016	0.207458	Yuan Renminbi
Colombia	Bogotá	Apr-2013	98	101 (1)	Oct-2016	0.000459	Peso (Colombia)
Congo, Democratic Republic of	Kinshasa	Apr-2013	170	165	May-2016	0.001411	Franc (Congo)
Costa Rica	San José	Aug-2015	134	130	Jun-2016	0.002503	Colon (Costa Rica)
Côte d'Ivoire	Abidjan	Oct-2015	130	126	Apr-2016	0.002289	Franc (C.F.A.)
Croatia	Zagreb	Apr-2014	96	92 (a)	Apr-2016	0.198618	Kuna
Cuba	Havana	Apr-2014	127	123	Apr-2016	1.457217	Convertible Peso (Cuba)
Czech Republic	Prague	Nov-2012	111	108	Apr-2016	0.055498	Koruna (Czech Rep.)
Denmark	Copenhagen	Mar-2013	154	147	Apr-2016	0.201329	Krone (Denmark)
Dominican Republic	Santo Domingo	Oct-2013	115	111	May-2016	0.028673	Peso (Dominican Rep.)
Ecuador	Quito	Dec-2013	131	127 (a)	May-2016	1.307494	Dollar (USA)
Egypt	Cairo	Aug-2015	111	115	Aug-2016	0.150495	Pound (Egypt)
El Salvador	San Salvador	Apr-2014	116	112 (a)	May-2016	1.307494	Dollar (USA)
Ethiopia	Addis Ababa	Apr-2013	125	129 (1)	Oct-2016	0.061424	Birr
Finland	Helsinki	Mar-2012	138	133	Apr-2016	1.501226	Euro
France	Lyon	L	136	129 (f)	Apr-2016	1.501226	Euro
France	Paris	Nov-2013	136	129	Apr-2016	1.501226	Euro
					· ·		

France	Paris	Nov-2013	143	136 (f)	Apr-2016	1.501226	Euro
Germany	Berlin	Aug-2015	124	118	Apr-2016	1.501226	Euro
Germany	Düsseldorf	L	133	126	Apr-2016	1.501226	Euro
Germany	Hamburg	Jun-2006	122	115	Apr-2016	1.501226	Euro
Germany	Munich	L	130	124	Apr-2016	1.501226	Euro
Ghana	Accra	Oct-2015	107	111	May-2016	0.344703	Cedi
Greece	Athens	Nov-2014	123	117	Apr-2016	1.501226	Euro
Guatemala	Guatemala City	Mar-2013	129	134 (1)	Oct-2016	0.172093	Quetzal
Guyana	Georgetown	Jun-2013	127	123	Jul-2016	0.006512	Dollar (Guyana)
Haiti	Port-au-Prince	Sep-2013	140	134	Apr-2016	0.022083	Gourde
Honduras	Tegucigalpa	Jul-2015	93	98 (a)	Jun-2016	0.058596	Lempira
Hungary	Budapest	Nov-2014	116	112	Apr-2016	0.004823	Forint
Iceland	Reykjavik	Jan-2015	120	124 (a) (1)	Oct-2016	0.011653	Krona (Iceland)
India	Bangalore	Jan-2014	118	114	Apr-2016	0.020163	Rupee (India)
India	Chandigarh	L	114	118	Sep-2016	0.019806	Rupee (India)
India	Mumbai	L Jan-2014	119	115	Apr-2016	0.020163	Rupee (India)
India	New Delhi	Oct-2013	114	118	Sep-2016	0.019806	Rupee (India)
India	New Delhi	Oct-2013	115	119 (f)	Sep-2016	0.019806	Rupee (India)
Indonesia	Jakarta	Aug-2015	119	117	May-2016	0.000099	Rupiah
Iraq	Baghdad			100	Aug-2004	0.000824	Dinar (Iraq)
Ireland	Dublin	Dec-2014	111	106 (a)	Apr-2016	1.501226	Euro
Israel	Tel Aviv	Aug-2013	141	135	Apr-2016	0.349102	Shekel (Israel)
Italy	Rome	Sep-2012	132	126	Apr-2016	1.501226	Euro
Italy	Rome	Sep-2012	139	133 (f)	Apr-2016	1.501226	Euro
Jamaica	Kingston	Jun-2015	122	117	May-2016	0.010718	Dollar (Jamaica)
Japan	Nagoya	Sep-2014	171	176 (1)	Oct-2016	0.013138	Yen
Japan	Токуо	Sep-2014	171	176 (1)	Oct-2016	0.013138	Yen
Jordan	Amman	Feb-2013	128	124	May-2016	1.846743	Dinar (Jordan)
Kazakhstan	Astana	Oct-2014	97	93	Mar-2016	0.003819	Tenge
Kenya	Nairobi	May-2014	130	125	Apr-2016	0.013287	Shilling (Kenya)
Korea, South	Seoul	Sep-2014	138	142 (1)	Oct-2016	0.001205	Won
Korea, South	Seoul	L	125	118 (e)	Apr-2016	0.001140	Won
Kuwait	Kuwait	- Oct-2015	121	117	Jul-2016	4.360277	Dinar (Kuwait)
			106				
Laos	Vientiane	Jun-2013		109 (a) (1)	Oct-2016	0.000166	Kip
Latvia	Riga	May-2014	103	98 (a)	Apr-2016	1.501226	Euro
Lebanon	Beirut	Feb-2015	133	125	Apr-2016	0.000900	Pound (Lebanon)
Libya	Tripoli	Oct-2008	136	128	Apr-2016	0.970702	Dinar (Libya)
Lithuania	Vilnius	Feb-2015	82	79 (a)	Jul-2016	1.477113	Euro
Malaysia	Kuala Lumpur	May-2015	101	105	Jan-2016	0.326584	Ringgit (Malaysia)
Mali	Bamako	Jan-2015	115	111	May-2016	0.002262	Franc (C.F.A.)
Mexico	Guadalajara	L	95	91	Jul-2016	0.070507	Peso (Mexico)
Mexico	Mexico City	Jul-2015	95	91	Jul-2016	0.070507	Peso (Mexico)
Mexico	Monterrey	L	95	91	Jul-2016	0.070507	Peso (Mexico)
Mongolia	Ulaanbaatar	Apr-2014	107	102 (a) (1)	Oct-2016	0.000598	Tugrik
Могоссо	Rabat	Feb-2012	116	110	Sep-2016	0.140838	Dirham (Morocco)
Mozambique	Maputo	Nov-2013	101	97	Sep-2016	0.019650	Metical
Netherlands, The	The Hague	Dec-2012	129	123	Apr-2016	1.501226	Euro
New Zealand	Auckland	L	126	130	Sep-2016	0.959078	Dollar (New Zealand)
New Zealand	Wellington	Dec-2013	126	130	Sep-2016	0.959078	Dollar (New Zealand)
New Zealand	-						
	Wellington	Dec-2013	129	132 (f)	Sep-2016	0.959078	Dollar (New Zealand)
Nicaragua	Managua	Aug-2014	96	93 (a)	May-2016	0.046365	Cordoba, New
Nigeria	Abuja	Apr-2012	139	130	Sep-2016	0.004181	Naira
Nigeria	Lagos	Apr-2012	140	130	Sep-2016	0.004181	Naira
Norway	Oslo	Mar-2014	138	146	Sep-2016	0.159815	Krone (Norway)
Pakistan	Islamabad	Jul-2015	108	104	Apr-2016	0.012884	Rupee (Pakistan)
Panama	Panama City	Feb-2013	132	125	Apr-2016	1.349275	Balboa

nph pageind <t< th=""><th></th><th></th><th></th><th></th><th></th><th></th><th></th><th></th></t<>								
nambManueManueManueManueManueManueManueManueManueManueManueManueMarqueNameManu	Peru	Lima	Feb-2015	124	121	Mar-2016	0.405078	Nuevo Sol
nephoneindex<index<index<index<index<index<indexindex<index<index<	Philippines	Manila	Feb-2013	115	110	May-2016	0.028196	Peso (Philippines)
namena	Poland	Warsaw	Jun-2012	103	100	Jul-2016	0.336085	Zloty
numberNum	Portugal	Lisbon	Feb-2012	129	121	Apr-2016	1.501226	Euro
nameNoNome<	Qatar	Doha	Mar-2014	112	117 (1)	Oct-2016	0.367331	Riyal (Qatar)
analadaName<	Romania	Bucharest	Nov-2014	101	98	Apr-2016	0.336075	Leu
anapolName	Russia	Moscow	Jan-2015	129	134	Aug-2016	0.020866	Rouble (Russia)
BehanBehanAnyonIndex <th< td=""><td>Saudi Arabia</td><td>Riyadh</td><td>Jan-2014</td><td>134</td><td>129</td><td>Apr-2016</td><td>0.359807</td><td>Riyal (Saudi Arabia)</td></th<>	Saudi Arabia	Riyadh	Jan-2014	134	129	Apr-2016	0.359807	Riyal (Saudi Arabia)
any <b< td=""><td>Senegal</td><td>Dakar</td><td>Jan-2015</td><td>115</td><td>120 (1)</td><td>Oct-2016</td><td>0.002286</td><td>Franc (C.F.A.)</td></b<>	Senegal	Dakar	Jan-2015	115	120 (1)	Oct-2016	0.002286	Franc (C.F.A.)
singaperNagoreNag	Serbia	Belgrade	Jun-2015	112	107	Apr-2016	0.012186	Dinar (Serbia)
SolowichBislawAvanceAvanceBislawAvanceBislawBis	Singapore	Singapore	Jun-2015	147	142	Jun-2016	0.963715	Dollar (Singapore)
shahadakamabakam	Singapore	Singapore	Jun-2015	152	147 (f)	Jun-2016	0.963715	Dollar (Singapore)
subSelectionS	Slovakia	Bratislava	Jun-2012	99	96 (a)	Aug-2016	1.471416	Euro
BachAncoPersonOcc2910BioBi	South Africa	Johannesburg	L	90	93	Sep-2016	0.096245	Rand
shafadamIdam <t< td=""><td>South Africa</td><td>Johannesburg</td><td>L</td><td>91</td><td>94 (f)</td><td>Sep-2016</td><td>0.096245</td><td>Rand</td></t<>	South Africa	Johannesburg	L	91	94 (f)	Sep-2016	0.096245	Rand
shahadanJabaMayadanMayadanMandean	South Africa	-	Oct-2013	90				Rand
spainBarachaL1717.00An-20101.50850EuroSpainMatrixPA-2012127120An-20101.50850EuroSpainColomboOct-2013110110An-20100.00177Aportal (An-2010)SolanSolandAn-2010An-20100.013057Aportal (An-2010)ColomboSolandShoucharAn-2010An-20100.13355Anor (Salassen)SolandSonanAn-2010An-20101.374200Parce (Salasen)SolandardSonanAn-2010An-20100.34280Balan (Salasen)SolandardSonanAn-2010An-20100.34280Balan (Salasen)SolandardSonanAn-2010An-20100.34280Dalar (Salasen)SolandardSonanAn-2010An-20100.34280Dalar (Salasen)TakarSonanAn-2010An-20100.34280Dalar (Salasen)TakarSonanAn-2010An-2010O.30283Dalar (Salasen)TakarSonanAn-2010An-2010O.30283Dalar (Salasen)TakarSonanAn-2010An-2010O.30283Dalar (Salasen)TakarSonanAn-2010An-2010O.30283Dalar (Salasen)TakarSonanAn-2010An-2010O.30141Dalar (Salasen)TakarSonanAn-2010An-2010O.30141Dalar (Salasen)TakarSonanAn-2010An-2010O.30141Dalar								
spanMandaMeadealStart <t< td=""><td></td><td></td><td></td><td></td><td></td><td></td><td></td><td></td></t<>								
SinanaGolonioOdd/miNo.No.App301SummerMarker (Marker)SustanMarkanApp301SintSintApp301SintApp301 <t< td=""><td></td><td></td><td></td><td></td><td></td><td></td><td></td><td></td></t<>								
SubanKnaroumAug-2014S1121Ac-20160.20430Pourd (duckm)SwatenSocialFeb-200914123Ju20160.58355Kore (Swaten)SwatenSemaL161Ac-21181.71200Franc (Swaten)SwatenGenevaMar-2013156167Ac-20181.71200Franc (Swaten)SwatenGenevaMar-2013156167Ac-20181.71200Franc (Swaten)TakanGenevaMay-2014161120Ac-20140.40410SwatenTakanGranc MarceMay-2015150120Ac-20140.00014Dial (Trinsian)TakanArdra MarceMay-2015160140-20160.44592Dial (Trinsian)TurkinTariaMarceMay-2015112Ac-20140.45792Diar (Trinsian)TurkinMarceMarceMay-2015112Ac-20140.45792Diar (Trinsian)TurkinMarceMarceMarce112Ac-20140.45792Diar (Trinsian)TurkinMarceMarceMarce120Ac-2014Ac-2014140MarceUsind ArberindesMarceMarce120Ac-2014Ac-2014Ac-2014I40I40Usind ArberindesMarceMarce120Ac-2014Ac-2014Ac-2014I40I40Usind ArberindesMarceMarce120Ac-2014Ac-2014I40I40I40Usind Ar								
SuedenFee-2009194192Ju-20190.15255Kone (Sweden)SuitzelandBenL169161Ap-2161.374290Fane (Switzeland)SwitzelandGenevaMar-2013161Ap-20161.374290Fane (Switzeland)SwitzelandGenevaMar-2013161Ap-20161.374290Fane (Switzeland)TawanTajeitOct-2015161161Ap-20160.04482Pane (Switzeland)TawanDare SalaanMar-2015182122Ap-20160.03853Ballor (Tanana)TananiaDen of SpainMay-2014183May-20140.426160.48692Delar (Tanana)TanianiaDen of SpainMay-2014132Ap-20140.46792LiraDelar (Tanana)TurkyHamodMay-2014164172Ap-20140.46792LiraLiraUnited AmbErnintesApu-DatiAp-2014174Ap-20140.46792LiraLiraUnited KangdomChelantAp-2014174Ap-20140.46792LiraLiraUnited KangdomChelantAp-2014174Ap-20140.46792LiraLiraUnited KangdomChelantAp-2014174Ap-2014Ap-20141741168Pand (United Kangdom)United KangdomChelantAp-20141741168Ap-20141748168Pane (United Kangdom)United KangdomChelantAp-20141741168Ap-20141748168Pane (U								
SwitzeniancyBornL19161Apc20113/1280Parce (Naternine)SwitzeniancyGenevaMar-2013161Apc210413/1280Parce (Naternine)SwitzeniancyGenevaMar-2013167Apc210413/1280Parce (Naternine)TamarTapacoOct-2014161100Oct-20140.48440DistributionTanarGenevaMay-201417120Oct-20140.48440DistributionTanarPare SalanMay-20141713Oct-20140.48450DistributionTaniancyDaroffMay-20141312Apc21040.40540DistributionTarkancyAnaroDaroff1213Apc21040.40540DistributionTarkancyAnaroDaroff1212Apc21040.40540DistributionTarkancyAnaroDaroff1212Apc21040.40540DistributionUnder AndermineteAnaroApc21041212Apc21040.40540DistributionUnder AndermineteCalanApc21041212Apc210412.4014DistributionUnder AndermineteCalanApc21041212Apc210412.4014DistributionUnder AndermineteCalanApc21041212Apc210412.4014DistributionUnder AndermineteCalanApc21041212Apc210412.4014DistributionUnder Ande	Sudan							
SwitzelandGenevaMar2013191161Apr-2014J.34230Franc (Switzelland)SwitzelandGenevaMar2013175167(1)Apr-2016J.34230Franc (Switzelland)TavanGenevaMar2014175126(1)Apr-2016J.42422Delar (Taivan)TavaniaDare SalaamMay-2014181122(1)Oct-20160.42422Delar (Taivana)Tavania KotogoPor of goainMay-2014181May-20160.420160.40001Delar (Taivana) and and TotogoTaviada KotogoTarisaMay-2014181122Apr-20160.420160.42010Delar (Taivana) and and TotogoTaviada KotogoTaviadaMay-2014181121Apr-20160.42010Delar (Taivana) and and TotogoTaviada KotogoMaranMay-2014181121Apr-20160.42752LinLinTaviayAnkaroMay-2014181121Apr-20160.43752Delar (Taivana) and Apr-2014Uhed Abe EminatesAbu DatiApr-20161321121Apr-20160.34875Delar (Maran)Uhed KingdomChelmanSep-2015126121Apr-20161.42637Delar (Maran)Uhed KingdomChelmanSep-2015126121Apr-20161.42637Delar (Maran)Uhed KingdomChelmanSep-2015126122Apr-20161.34275Delar (Maran)Uhed KingdomChelmanSep-2015126126Ap	Sweden							
SubtradendGenevalMar2013175167 (0)Apr-2016	Switzerland	Bern	L	169	161	Apr-2016	1.374290	Franc (Switzerland)
TaiwanTaipelOct.201916112 (1)Oct.20100.424920.0dar(Taiwan)TanzaniaDares SalaamMay-201411312Ap-20160.00618Shiling Tanzania)TankandBangkokOct.2015118122 (1)Oct.20160.038503BartTinidad TobagoPert of SpainMay-2013137133May-20160.168205Dollar (Trinidad and TobagoTunisaTunisMay-20140.610110.610110.61011Dollar (Trinidad and TobagoTunkayBalmalMay-2014112Ap-20160.467592LinaUnkayBalmalAp-2014112Ap-20160.467592LinaUnkayBalmalAp-201610100.64759LinaLinaUnkayBalmalAp-2016102010.64171Dima (UA.E.)LinaUnkayBalmalAp-2016102010.64171Dima (UA.E.)LinaUnkayBalmalAp-20161240140.64171Dima (UA.E.)LinaUnkayBalmalAp-20161240140.42014Dima (UA.E.)LinaUnkayChelenhamSep-2015136<1	Switzerland	Geneva	Mar-2013	169	161	Apr-2016	1.374290	Franc (Switzerland)
TranzaniaDer es SalaamMay-2014118112Ap-20160.00016Shilling (Tanzania)TrainadaBangkokOct-2014133121(1)Oct-20160.03850.BahtTinisala & TohagoPert of SpainMay-2014137133May-20160.18205.Dolar (Tinisida and TobagoTurkisalTurkisTurkisMaraDec-2014116122Ap-20160.467992.UraUkrainStandulDec-2014116112Ap-20160.45792.UraUraUkrainStandulAp-2016113120-20180.368117.Hyme (Ukraine)UkrainStandulAp-2016113120-20180.364218Diham (ULAE)Ukrain Aba DhabiAp-20161210.420180.36417.Diham (ULAE)Ukrain Aba DhabiAp-20161210.420180.364218Diham (ULAE)Ukrain AkagoAp-2016121.000.364218Diham (ULAE)Ukrain AkagoAp-2016121.000.364218Diham (ULAE)Ukrain AkagoAp-2016124.010.364218Diham (ULAE)Ukrain AkagoAp-2016124.010.364218Diham (ULAE)Ukrain AkagoCelebrianAp-2016124.010.364218Diham (ULAE)Ukrain AkagoCelebrianAp-2016124.010.364218Diham (ULAE)Ukrain AkagoCelebrianAp-2016124.01124.01Diham (ULAE)Ukrain AkagoLondonCelebrianAp-201	Switzerland	Geneva	Mar-2013	175	167 (f)	Apr-2016	1.374290	Franc (Switzerland)
TrailandBangkokOc-2016119122 (1)Oc-20160.03803BahtTrinidad A TobagoPort of SpainMay-2013137133May-20140.196205Dolar (Trinidad and TobagoTurislaTunisMay-20149590Jul-20160.610141Dinar (Tunisia)TurkoyAnkaraDe-2014116112Ap-20160.467592UraTurkoyBatabulJan-2015118113Ap-20160.467592UraUnited Arab EmiratesKiyvAug-2016104107Aug-20160.364167Hynra (Uraine)United Arab EmiratesAbu DhabiApr-20161261260.3402160.340230Dirham (UA.E.)United KringdomChelterhamSep-2016122122Aug-20161.748168Pound (United Kringdom)United KringdomLondonOct-2015138128 (1)Aug-20161.348276Pound (United Kringdom)United KringdomLondonOct-2015138128 (1)Aug-20161.348276Dollar (USA)United States of AmericaAlantaNov-2012128124May-20161.348276Dollar (USA)United States of AmericaGabranSep-2013124120Aug-20161.348276Dollar (USA)United States of AmericaGabranJun-2013124121May-20161.348276Dollar (USA)United States of AmericaGabranSep-2013123118Aug-20161.348276 <td>Taiwan</td> <td>Taipei</td> <td>Oct-2015</td> <td>116</td> <td>120 (1)</td> <td>Oct-2016</td> <td>0.042492</td> <td>Dollar (Taiwan)</td>	Taiwan	Taipei	Oct-2015	116	120 (1)	Oct-2016	0.042492	Dollar (Taiwan)
Triniada & TobagoPort of SpainMay-2013137133May-20160.19205Dellar (Trinidad and TobagoTunisiaTunisMay-20149590Jal-20180.61014Denar (Tunisia)TurkeyAnkaraDeb-2014118112Ap-20160.467592LiraTurkeyBianbulJan-2015118113Ap-20160.467592LiraUkraineKyivAug-2014104107Aug-20160.36817Dirbar (UA.E.)United Arab EmiratesAbu DhabiAp-2015121122Jal-20160.36817Dirbar (UA.E.)United KingdomChelenhamSep-2015126122Aug-20161.748168Pound (Unitel Kingdom)United KingdomChelenhamSep-2015137123Aug-20161.76837Pound (Unitel Kingdom)United KingdomLondonOcl-2015137123Aug-20161.76837Pound (Unitel Kingdom)United KingdomLondonOcl-2015137123Aug-20161.76837Pound (Unitel Kingdom)United KingdomLondonOcl-2015137124Aug-20161.348275Dilar (UAS)United KingdomLondonNo-2012128124May-20161.348275Dilar (UAS)United States of AmericaBatanNo-2013124120Aug-20161.348275Dilar (UAS)United States of AmericaBatanNo-2013121116Aug-20161.348275Dilar (UAS) <td>Tanzania</td> <td>Dar es Salaam</td> <td>May-2014</td> <td>118</td> <td>112</td> <td>Apr-2016</td> <td>0.000618</td> <td>Shilling (Tanzania)</td>	Tanzania	Dar es Salaam	May-2014	118	112	Apr-2016	0.000618	Shilling (Tanzania)
TunisiaTunisiaMay-20149694Jul-20160.801414Dinar (Tunisia)TurkeyAnkaraDec-2014116112Ap-20160.467592LraTurkeyIstanbulJa-2015116113Ap-20180.467592LraUkraineKyivAug-2014104107Aug-20180.364157Hynna (Ukraine)United Arab EmiratesAbu DhabiAp-2016119120Jul-20160.36817Dirham (UA.E.)United Arab EmiratesDubulAp-2016121121Dec20160.36802Dirham (UA.E.)United KingdomChelenhamSep-2015123120Aug-20161.768307Pound (United Kingdom)United KingdomCondonOct-2015137123Aug-20161.3697Pound (United Kingdom)United KingdomLondonNov-2012131123Ap-20161.348275Dollar (USA)United States of AmericaBostonNov-2012132124Aug-20161.31131Dollar (USA)United States of AmericaGhcagoMu-2013124116Aug-20161.348275Dollar (USA)United States of AmericaBostonNov-2012123119Aug-20161.31131Dollar (USA)United States of AmericaBostonJu-2013124119Aug-20161.348275Dollar (USA)United States of AmericaBostonJu-2013124119Aug-20161.348275Dollar (USA) <tr<< td=""><td>Thailand</td><td>Bangkok</td><td>Oct-2015</td><td>118</td><td>122 (1)</td><td>Oct-2016</td><td>0.038503</td><td>Baht</td></tr<<>	Thailand	Bangkok	Oct-2015	118	122 (1)	Oct-2016	0.038503	Baht
TurkeyAnkaraDec2014161162Ap-20160.46792LraTurkeyStahulJa-20151640174Ap-20160.46792LraUkaraKyivAug-20141040107Aug-20160.54170Dirhar (UA.E)United Arab EmiratesAbu DhabiAp-201612101210Jul-20163581170Dirhar (UA.E)United Arab EmiratesDubaiAp-201612101210Aug-20161748180Dirhar (UA.E)United KingdomChalenhamSep-20151371230Aug-20161763070Pound (United Kingdom)United KingdomChalenhamSep-201513101210Aug-20161763070Pound (United Kingdom)United KingdomChalenhamSep-20151314012010Aug-20161763070Pound (United Kingdom)United States of AmericaAlentaNo-2012131412010Aug-20161349270Dilar (UAS)United States of AmericaSelandJun-2013120112010Aug-20161349270Dilar (UAS)United States of AmericaDalenJun-20131201011010Aug-20161349270Dilar (UAS)United States of AmericaDenarSep-2013121011010Aug-20161349270Dilar (UAS)United States of AmericaDenarSep-2013121011010Aug-20161349270Dilar (UAS)United States of AmericaDenarSep-201312101210Aug-201613	Trinidad & Tobago	Port of Spain	May-2013	137	133	May-2016	0.198205	Dollar (Trinidad and Tobago
TurkeyIstanbulJan-2011113P-201814R-752IarUrikeyKyivAug-201414017Aug-20180.54157Inyran (Ukraine)United Arab EmiratesAbu DhabiAp-2016121212-20180.54157Dirham (UA.E.)United Arab EmiratesDubaiAp-201612120.420180.54167Dirham (UA.E.)United KingdomChelenhamSep-201512120.420180.44028Pound (United Kingdom)United KingdomChelenhamSep-20151312120.420181.748168Pound (United Kingdom)United KingdomChelenhamSep-20151312120.420181.748168Pound (United Kingdom)United KingdomChondonSep-201513<14	Tunisia	Tunis	May-2014	95	90	Jul-2016	0.610141	Dinar (Tunisia)
HyraneKyrivAug-2014104107Aug-20180.504173Hyran (Ukrain)Unled Arab EmiratesAu DablaAp-20161201200.420160.58177Diham (U.A.E.)Unled Arab EmiratesDubiAp-20161210212010.420100.46020Diham (U.A.E.)Unled KingdomChelenhamSep-2015121020100.420101.74168Oand (Unled Kingdom)Unled KingdomChelon0.4201513101200.420101.765370Oand (Unled Kingdom)Unled KingdomChalon0.42015131012101.422101.765370Oand (Unled Kingdom)Unled KingdomGalon0.4201013101.262101.422101.422101.422101.42210Unled States of AmericaSolonNo-20121.2121.2121.422101.313110Olar (USA)Unled States of AmericaDenverSep-20131.2121.2121.422101.313110Olar (USA)Unled States of AmericaDenverSep-20131.2121.2121.313110Olar (USA)Unled States of AmericaGalonSep-20131.2121.4221.313110Olar (USA)Unled States of AmericaGalonSun-20131.2121.2121.313110Olar (USA)Unled States of AmericaGalonSun-20141.4221.42270.1014(SA)0.1014(SA)Unled States of AmericaGalonesSun-20151.2121.31210.1014(SA)0.1014(SA) <t< td=""><td>Turkey</td><td>Ankara</td><td>Dec-2014</td><td>116</td><td>112</td><td>Apr-2016</td><td>0.467592</td><td>Lira</td></t<>	Turkey	Ankara	Dec-2014	116	112	Apr-2016	0.467592	Lira
United Xab EmiratesAb DhabiApr-2016190120Jul-20160.5881170Dirham (UA.E.)United Xab EmiratesDubaiApr-2016121125 (1)Jul-20160.584028Dirham (UA.E.)United KingdomCheltenhamSep-2015126120 (1)Aug-20161.748168Peund (United Kingdom)United KingdomLondonOct-2015137123Aug-20161.768307Peund (United Kingdom)United KingdomLondonOct-2015138126 (a)Aug-20161.768307Pound (United Kingdom)United KingdomCodonOct-2015138126 (a)Aug-20161.368377Pound (United Kingdom)United XingdomCodonOct-2015138126 (a)Aug-20161.349275Dollar (USA)United States of AmericaBostonNov-2012139130Apr-20161.349275Dollar (USA)United States of AmericaDenverSep-2013121117Aug-20161.349275Dollar (USA)United States of AmericaDenverSep-2013123119 (f)Aug-20161.349275Dollar (USA)United States of AmericaDenverSep-2013123119 (f)Aug-20161.349275Dollar (USA)United States of AmericaDenverSep-2013123119 (f)Aug-20161.349275Dollar (USA)United States of AmericaDenverSep-2013123124116Aug-20161.349275Dollar (USA)United St	Turkey	Istanbul	Jan-2015	118	113	Apr-2016	0.467592	Lira
United Arab EmiratesDubaiApr-2016121125 (1)Oct-20160.364028Dirham (U.A.E.)United KingdomCheltenhamSep-2015120 (n)Aug-20161.748168Pound (United Kingdom)United KingdomLondonOct-2015137123Aug-20161.76507Pound (United Kingdom)United KingdomLondonOct-2015138126 (d)Aug-20161.76507Pound (United Kingdom)United KingdomLondonOct-2015138126 (d)Aug-20161.349275Dollar (USA)United States of AmericaBostonNov-2012139130Apr-20161.349275Dollar (USA)United States of AmericaBostonNov-2012131121Apr-20161.349275Dollar (USA)United States of AmericaColorado SpringaJur-2013124120Apr-20161.349275Dollar (USA)United States of AmericaDallarJur-2013124120Apr-20161.349275Dollar (USA)United States of AmericaDallarJur-2013121116Apr-20161.349275Dollar (USA)United States of AmericaDelverSep-2013121116Apr-20161.349275Dollar (USA)United States of AmericaDelverSep-2013121116Apr-20161.349275Dollar (USA)United States of AmericaDelverSep-2013123116Apr-20161.349275Dollar (USA)United States of AmericaHous	Ukraine	Kyiv	Aug-2014	104	107	Aug-2016	0.054157	Hryvna (Ukraine)
United KingdomCheltenhamSep-2015128120 (n)Aug-20161.748168Pound (United Kingdom)United KingdomLondonOct-2015137123Aug-20161.765307Pound (United Kingdom)United KingdomLondonOct-2015138126 (d)Aug-20161.765307Pound (United Kingdom)United KingdomLondonOct-2015131123Aug-20161.36937Pound (United Kingdom)United States of AmericaBostonNov-2012131123Apr-20161.307494Dollar (USA)United States of AmericaBostonNov-2012139130Apr-20161.349275Dollar (USA)United States of AmericaColorado SpringsJur-2013124120Aug-20161.349275Dollar (USA)United States of AmericaDallarJur-201312117Aug-20161.349275Dollar (USA)United States of AmericaDallarJur-201312117Aug-20161.349275Dollar (USA)United States of AmericaDenverSep-2013121116Aug-20161.349275Dollar (USA)United States of AmericaDenverSep-2013123191(NAug-20161.349275Dollar (USA)United States of AmericaDenverSep-2013123191(NAug-20161.349275Dollar (USA)United States of AmericaHoustonJur-2015123191(NAug-20161.349275Dollar (USA)United States o	United Arab Emirates	Abu Dhabi	Apr-2016	119	120	Jul-2016	0.358117	Dirham (U.A.E.)
United KingdomLondonOct-2016137123Aug-20161.765307Pound (United Kingdom)United KingdomLondonOct-2015138126 (d)Aug-20161.765307Pound (United Kingdom)United States of AmericaAtlantaNov-2012131123Apr-20161.349275Dollar (USA)United States of AmericaBostonNov-2012128124May-20161.307494Dollar (USA)United States of AmericaChicagoNov-2012139130Apr-20161.349275Dollar (USA)United States of AmericaChicagoJun-2013124120Aug-20161.313131Dollar (USA)United States of AmericaDalasJun-2013124117Aug-20161.31131Dollar (USA)United States of AmericaDenverSep-2013121117Aug-20161.31131Dollar (USA)United States of AmericaDenverSep-2013123119(f)Aug-20161.349275Dollar (USA)United States of AmericaDenverSep-2013123119(f)Aug-20161.349275Dollar (USA)United States of AmericaHoustonJun-2013123119(f)Aug-20161.349275Dollar (USA)United States of AmericaHoustonJun-2013123119(f)Apr-20161.349275Dollar (USA)United States of AmericaHoustonJun-2013120126Apr-20161.349275Dollar (USA)United States of Ameri	United Arab Emirates	Dubai	Apr-2016	121	125 (1)	Oct-2016	0.364028	Dirham (U.A.E.)
LandonLondonOct-2015138126 (d)Aug-20161.765307Pound (Jinted Kingdom)United States of AmericaAtlantaNov-2012131123Apr-20161.349275Dollar (USA)United States of AmericaBostonNov-2012128124May-20161.307494Dollar (USA)United States of AmericaChicagoNov-2012139130Apr-20161.3049275Dollar (USA)United States of AmericaChicagoJun-2013124120Aug-20161.31131Dollar (USA)United States of AmericaDelareSep-2013126118Apr-20161.349275Dollar (USA)United States of AmericaDenverSep-2013121117Aug-20161.31131Dollar (USA)United States of AmericaDenverSep-2013123119 (f)Apr-20161.349275Dollar (USA)United States of AmericaDenverSep-2013123119 (f)Apr-20161.349275Dollar (USA)United States of AmericaDenverSep-2013123119 (f)Apr-20161.349275Dollar (USA)United States of AmericaHoustonJun-2013120116Apr-20161.349275Dollar (USA)United States of AmericaHoustonJun-2013120116Apr-20161.349275Dollar (USA)United States of AmericaMinmeapolsJun-2013120126May-20161.349275Dollar (USA)United States of America<	United Kingdom	Cheltenham	Sep-2015	126	120 (f)	Aug-2016	1.748168	Pound (United Kingdom)
LandonLondonOct-2015138126 (d)Aug-20161.765307Pound (Jinted Kingdom)United States of AmericaAtlantaNov-2012131123Apr-20161.349275Dollar (USA)United States of AmericaBostonNov-2012128124May-20161.307494Dollar (USA)United States of AmericaChicagoNov-2012139130Apr-20161.3049275Dollar (USA)United States of AmericaChicagoJun-2013124120Aug-20161.31131Dollar (USA)United States of AmericaDelareSep-2013126118Apr-20161.349275Dollar (USA)United States of AmericaDenverSep-2013121117Aug-20161.31131Dollar (USA)United States of AmericaDenverSep-2013123119 (f)Apr-20161.349275Dollar (USA)United States of AmericaDenverSep-2013123119 (f)Apr-20161.349275Dollar (USA)United States of AmericaDenverSep-2013123119 (f)Apr-20161.349275Dollar (USA)United States of AmericaHoustonJun-2013120116Apr-20161.349275Dollar (USA)United States of AmericaHoustonJun-2013120116Apr-20161.349275Dollar (USA)United States of AmericaMinmeapolsJun-2013120126May-20161.349275Dollar (USA)United States of America<	United Kinadom	London		137		-	1.765307	Pound (United Kingdom)
Linited States of AmericaAtlantaNov-2012131123Apr-20161.349275Dollar (USA)United States of AmericaBostonNov-2012128124May-20161.307494Dollar (USA)United States of AmericaChicagoNov-2012139130Apr-20161.349275Dollar (USA)United States of AmericaColorado SpringsJur-2013124120Aug-20161.349275Dollar (USA)United States of AmericaDallasJur-2013124120Aug-20161.349275Dollar (USA)United States of AmericaDenverSep-2013121117Aug-20161.349275Dollar (USA)United States of AmericaDenverSep-2013123119 (f)Aug-20161.33131Dollar (USA)United States of AmericaDenverSep-2013123119 (f)Aug-20161.349275Dollar (USA)United States of AmericaDenverSep-2013123119 (f)Aug-20161.349275Dollar (USA)United States of AmericaHoustonJur-2013120116Apr-20161.349275Dollar (USA)United States of AmericaHoustonJur-2013120116Apr-20161.349275Dollar (USA)United States of AmericaMainiNov-2012134126Apr-20161.349275Dollar (USA)United States of AmericaMainiNov-2012134126Apr-20161.349275Dollar (USA)United States of	-							
United States of AmericaBostonNov-2012128124May-20161.307494Dollar (USA)United States of AmericaChicagoNov-2012139130Apr-20161.349275Dollar (USA)United States of AmericaColorado SpringsJun-2013124120Aug-20161.349275Dollar (USA)United States of AmericaDalasJun-2013126118Apr-20161.349275Dollar (USA)United States of AmericaDenverSep-2013121117Aug-20161.331131Dollar (USA)United States of AmericaDenverSep-2013123119 (f)Aug-20161.331131Dollar (USA)United States of AmericaDenverSep-2013123119 (f)Aug-20161.349275Dollar (USA)United States of AmericaDenverSep-2013123119 (f)Apr-20161.349275Dollar (USA)United States of AmericaHoustonJun-2015126118Apr-20161.349275Dollar (USA)United States of AmericaHoustonJun-2013120116Apr-20161.349275Dollar (USA)United States of AmericaMostonJun-2013120116Apr-20161.349275Dollar (USA)United States of AmericaMostonJun-2013120116Apr-20161.349275Dollar (USA)United States of AmericaMiamiNov-2012134126Apr-20161.349275Dollar (USA)United States of A						-		
United States of AmericaChicagoNov-2012139130Apr-20161.349275Dollar (USA)United States of AmericaColorado SpringsJun-2013124120Aug-20161.31131Dollar (USA)United States of AmericaDallasJun-2013126118Apr-20161.349275Dollar (USA)United States of AmericaDenverSep-2013121117Aug-20161.31131Dollar (USA)United States of AmericaDenverSep-2013123119 (r)Aug-20161.331131Dollar (USA)United States of AmericaDervitJun-2015126118Apr-20161.349275Dollar (USA)United States of AmericaDervitJun-2015126118Apr-20161.349275Dollar (USA)United States of AmericaHoustonJun-2013123119 (r)Apr-20161.349275Dollar (USA)United States of AmericaHoustonJun-2013120116Apr-20161.349275Dollar (USA)United States of AmericaHoustonJun-2013120116Apr-20161.349275Dollar (USA)United States of AmericaKiamiNov-2012134126May-20161.349275Dollar (USA)United States of AmericaMineapolsJul-2013120166Apr-20161.349275Dollar (USA)United States of AmericaMineapolsJul-2013120161May-20161.307494Dollar (USA)United States of								
United States of AmericaColorado SpringsJun-2013124120Aug-20161.331131Dollar (USA)United States of AmericaDallasJun-2013126118Apr-20161.349275Dollar (USA)United States of AmericaDenverSep-2013121117Aug-20161.331131Dollar (USA)United States of AmericaDenverSep-2013123119 (ŕ)Aug-20161.331131Dollar (USA)United States of AmericaDervirSep-2013123119 (ŕ)Aug-20161.349275Dollar (USA)United States of AmericaDetroitJun-2015126118Apr-20161.349275Dollar (USA)United States of AmericaHoustonJun-2013123119 (ŕ)Apr-20161.349275Dollar (USA)United States of AmericaHoustonJun-2013120116Apr-20161.349275Dollar (USA)United States of AmericaHoustonJun-2013129125May-20161.349275Dollar (USA)United States of AmericaKiamiNov-2012134126Apr-20161.349275Dollar (USA)United States of AmericaMineapolisJul-2013120116Aug-20161.349275Dollar (USA)United States of AmericaMineapolisJul-2013120116Apr-20161.349275Dollar (USA)United States of AmericaNew York CityNov-2012141136May-20161.307494Dollar (USA)U								
United States of AmericaDallasJun-2013126118Apr-20161.349275Dollar (USA)United States of AmericaDenverSep-2013121117Aug-20161.33131Dollar (USA)United States of AmericaDenverSep-2013123119 (f)Aug-20161.331131Dollar (USA)United States of AmericaDetroitJun-2015126118Apr-20161.349275Dollar (USA)United States of AmericaHoustonJun-2013123119 (f)Apr-20161.349275Dollar (USA)United States of AmericaHoustonJun-2013123119 (f)Apr-20161.349275Dollar (USA)United States of AmericaHoustonJun-2013120116Apr-20161.349275Dollar (USA)United States of AmericaHoustonJun-2013120166Apr-20161.349275Dollar (USA)United States of AmericaKiamiNov-2012134126Apr-20161.349275Dollar (USA)United States of AmericaMinneapolisJul-2013120116Aug-20161.30131Dollar (USA)United States of AmericaMinneapolisJul-2013120116Aug-20161.30131Dollar (USA)United States of AmericaMinneapolisJul-2013120116Aug-20161.30140Dollar (USA)United States of AmericaNew York CityNov-2012141136May-20161.30744Dollar (USA)United S		-						. ,
United States of AmericaDenverSep-2013121117Aug-20161.331131Dollar (USA)United States of AmericaDenverSep-2013123119 (f)Aug-20161.331131Dollar (USA)United States of AmericaDetroitJun-2015126118Apr-20161.349275Dollar (USA)United States of AmericaHoustonJun-2013120116Apr-20161.349275Dollar (USA)United States of AmericaHoustonJun-2013120116Apr-20161.349275Dollar (USA)United States of AmericaHoustonJun-2013120126May-20161.349275Dollar (USA)United States of AmericaKiamiNov-2012134126May-20161.349275Dollar (USA)United States of AmericaMiamiNov-2012134126Apr-20161.349275Dollar (USA)United States of AmericaMiamiNov-2012141136Aug-20161.331131Dollar (USA)United States of AmericaNew York CityNov-2012146142 (f)May-20161.30744Dollar (USA)United States of AmericaNew York CityNov-2012146142 (f)May-20161.349275Dollar (USA)United States of AmericaRaleighNov-2009133125 (f)Apr-20161.349275Dollar (USA)United States of AmericaRaleigh-DurhamNov-2009131126Apr-20161.349275Dollar (USA)Un						-		
United States of AmericaDenverSep-2013123119 (f)Aug-20161.331131Dollar (USA)United States of AmericaDetroitJun-2015126118Apr-20161.349275Dollar (USA)United States of AmericaHoustonJun-2013123119 (f)Apr-20161.349275Dollar (USA)United States of AmericaHoustonJun-2013120116Apr-20161.349275Dollar (USA)United States of AmericaKoustonJun-2013129125May-20161.349275Dollar (USA)United States of AmericaKiamiNov-2012134126Apr-20161.349275Dollar (USA)United States of AmericaMiamiNov-2012134126Apr-20161.349275Dollar (USA)United States of AmericaMiamiNov-2012134126Apr-20161.331131Dollar (USA)United States of AmericaMinneapolisJul-2013120116Aug-20161.307494Dollar (USA)United States of AmericaNew York CityNov-2012141136May-20161.307494Dollar (USA)United States of AmericaNew York CityNov-2012146142 (f)May-20161.307494Dollar (USA)United States of AmericaRaleighNov-2009133125 (f)Apr-20161.349275Dollar (USA)United States of AmericaRaleigh-DurhamNov-2009131123Apr-20161.349275Dollar (USA) <td></td> <td></td> <td></td> <td></td> <td></td> <td></td> <td></td> <td></td>								
United States of AmericaDetroitJun-2015126118Apr-20161.349275Dollar (USA)United States of AmericaHoustonJun-2013123191 (f)Apr-20161.349275Dollar (USA)United States of AmericaHoustonJun-2013120116Apr-20161.349275Dollar (USA)United States of AmericaLos AngelesJun-2013120166Apr-20161.349275Dollar (USA)United States of AmericaKiamiNov-2012134126May-20161.349275Dollar (USA)United States of AmericaMinneapolisJul-2013120166Aug-20161.349275Dollar (USA)United States of AmericaMinneapolisJul-2013120166Aug-20161.349275Dollar (USA)United States of AmericaNew York CityNov-2012141136May-20161.307494Dollar (USA)United States of AmericaNew York CityNov-2012146142 (f)May-20161.307494Dollar (USA)United States of AmericaRaleighNov-2009133125 (f)Apr-20161.349275Dollar (USA)United States of AmericaRaleigh-DurhamNov-2009131126 (f)Apr-20161.349275Dollar (USA)United States of AmericaRaleigh-DurhamNov-2009131128Apr-20161.349275Dollar (USA)	United States of America					-		. ,
United States of AmericaHoustonJun-2013123119 (f)Apr-20161.349275Dollar (USA)United States of AmericaHoustonJun-2013120166Apr-20161.349275Dollar (USA)United States of AmericaLos AngelesJun-2013129125May-20161.30794Dollar (USA)United States of AmericaMiamiNov-2012134126Apr-20161.349275Dollar (USA)United States of AmericaMinneapolisJul-2013120116Aug-20161.349275Dollar (USA)United States of AmericaMinneapolisJul-2013120116Aug-20161.30744Dollar (USA)United States of AmericaNew York CityNov-2012141136May-20161.307494Dollar (USA)United States of AmericaNew York CityNov-2012146142 (f)May-20161.307494Dollar (USA)United States of AmericaRaleighNov-2009133125 (f)Apr-20161.349275Dollar (USA)United States of AmericaRaleigh-DurhamNov-2009131123Apr-20161.349275Dollar (USA)	United States of America	Denver						
United States of AmericaHoustonJun-2013120116Apr-20161.349275Dollar (USA)United States of AmericaLos AngelesJun-2013129125May-20161.30744Dollar (USA)United States of AmericaMiamiNov-2012134126Apr-20161.349275Dollar (USA)United States of AmericaMiamiNov-2012134126Apr-20161.349275Dollar (USA)United States of AmericaMinneapolisJul-2013120116Aug-20161.30744Dollar (USA)United States of AmericaNew York CityNov-2012141136May-20161.30744Dollar (USA)United States of AmericaNew York CityNov-2012146142 (f)May-20161.307494Dollar (USA)United States of AmericaRaleighNov-2009133125 (f)Apr-20161.349275Dollar (USA)United States of AmericaRaleigh-DurhamNov-2009131123Apr-20161.349275Dollar (USA)	United States of America	Detroit	Jun-2015	126	118	Apr-2016	1.349275	Dollar (USA)
United States of AmericaLos AngelesJun-2013129125May-20161.307494Dollar (USA)United States of AmericaMiamiNov-2012134126Apr-20161.349275Dollar (USA)United States of AmericaMinneapolisJul-2013120116Aug-20161.307494Dollar (USA)United States of AmericaMinneapolisJul-2013120116Aug-20161.307494Dollar (USA)United States of AmericaNew York CityNov-2012141136May-20161.307494Dollar (USA)United States of AmericaNew York CityNov-2012146142 (f)May-20161.307494Dollar (USA)United States of AmericaRaleighNov-2009133125 (f)Apr-20161.349275Dollar (USA)United States of AmericaRaleigh-DurhamNov-2009131123Apr-20161.349275Dollar (USA)	United States of America	Houston	Jun-2013	123	119 (f)	Apr-2016	1.349275	Dollar (USA)
United States of AmericaMiamiNov-2012134126Apr-20161.349275Dollar (USA)United States of AmericaMinneapolisJul-2013120116Aug-20161.331131Dollar (USA)United States of AmericaNew York CityNov-2012141136May-20161.307494Dollar (USA)United States of AmericaNew York CityNov-2012146142 (f)May-20161.307494Dollar (USA)United States of AmericaRaleighNov-2009133125 (f)Apr-20161.349275Dollar (USA)United States of AmericaRaleigh-DurhamNov-2009131123Apr-20161.349275Dollar (USA)	United States of America	Houston	Jun-2013	120	116	Apr-2016	1.349275	Dollar (USA)
United States of AmericaMinneapolisJul-2013120116Aug-20161.331131Dollar (USA)United States of AmericaNew York CityNov-2012141136May-20161.307494Dollar (USA)United States of AmericaNew York CityNov-2012146142 (f)May-20161.307494Dollar (USA)United States of AmericaRaleighNov-2009133125 (f)Apr-20161.304975Dollar (USA)United States of AmericaRaleigh-DurhamNov-2009131123Apr-20161.349275Dollar (USA)	United States of America	Los Angeles	Jun-2013	129	125	May-2016	1.307494	Dollar (USA)
United States of AmericaNew York CityNov-2012141136May-20161.307494Dollar (USA)United States of AmericaNew York CityNov-2012146142 (f)May-20161.307494Dollar (USA)United States of AmericaRaleighNov-2009133125 (f)Apr-20161.349275Dollar (USA)United States of AmericaRaleigh-DurhamNov-2009131123Apr-20161.349275Dollar (USA)	United States of America	Miami	Nov-2012	134	126	Apr-2016	1.349275	Dollar (USA)
United States of AmericaNew York CityNov-2012146142 (f)May-20161.307494Dollar (USA)United States of AmericaRaleighNov-2009133125 (f)Apr-20161.349275Dollar (USA)United States of AmericaRaleigh-DurhamNov-2009131123Apr-20161.349275Dollar (USA)	United States of America	Minneapolis	Jul-2013	120	116	Aug-2016	1.331131	Dollar (USA)
United States of AmericaRaleighNov-2009133125 (f)Apr-20161.349275Dollar (USA)United States of AmericaRaleigh-DurhamNov-2009131123Apr-20161.349275Dollar (USA)	United States of America	New York City	Nov-2012	141	136	May-2016	1.307494	Dollar (USA)
United States of America Raleigh-Durham Nov-2009 131 123 Apr-2016 1.349275 Dollar (USA)	United States of America	New York City	Nov-2012	146	142 (f)	May-2016	1.307494	Dollar (USA)
United States of America Raleigh-Durham Nov-2009 131 123 Apr-2016 1.349275 Dollar (USA)	United States of America	Raleigh	Nov-2009	133	125 (f)	Apr-2016	1.349275	Dollar (USA)
	United States of America	-						
	United States of America	San Diego	Jan-2015	127	124	May-2016	1.307494	Dollar (USA)

United States of America	San Francisco	Jun-2013	143	134	Apr-2016	1.349275	Dollar (USA)
United States of America	Seattle	Jun-2013	135	127	Apr-2016	1.349275	Dollar (USA)
United States of America	Washington D.C.	Nov-2012	133	125	Apr-2016	1.349275	Dollar (USA)
United States of America	Washington D.C.	Nov-2012	137	128 (f)	Apr-2016	1.349275	Dollar (USA)
Uruguay	Montevideo	Oct-2013	144	149 (1)	Oct-2016	0.046915	Peso (Uruguay)
Vatican City	Vatican	Sep-2012	132	126	Apr-2016	1.501226	Euro
Venezuela	Caracas	Jun-2013	72	76 (1)	Oct-2016	0.002053	Bolivar Fuerte
Vietnam	Hanoi	Nov-2013	128	122	Apr-2016	0.000060	Dong
Vietnam	Ho Chi Minh City	Dec-2013	127	121	Apr-2016	0.000060	Dong
West Bank and Gaza	Ramallah	L	141	135	Apr-2016	0.349102	Shekel (Israel)
Zambia	Lusaka	Jun-2014	85	88 (a)	Aug-2016	0.133113	Kwacha (Zambia)
Zimbabwe	Harare	Jun-2014	121	117	May-2016	1.307494	Dollar (USA)

(1) Post Index has been updated or is new this month.
(2) Previously released Post Index has been revised.
LWhere no Survey Date is shown, the Post Index is linked to another Post Index where a survey has been carried out.
(a) - Based on U.S. Department of State surveys; does not include access to duty-free purchases.
(b) - Based on U.S. Department of State surveys; does not include access to duty-free purchases.
(c) - Index for personnel who do not have U.S. military facility privileges.
(d) - Index for personnel who do not have U.S. military facility privileges.
(e) - Index for personnel who do not have diplomatic privileges.
(g) - Index for personnel who do not have retail tax-free privileges.
(h) - Index for personnel who do not have retail tax-free privileges.
(i) - Index for personnel who purchase rations from a military establishment.



# Persons Working Under TAH Provisions Post Indexes

All indexes are non-diplomatic

(Ottawa = 100)

Post indexes in bold were updated or are new in October 2016.

Country	Post	Survey date	Previous index	Current index	Effective date	Exchange rate CAN\$	Currency
Afghanistan	Kabul			100	Oct-2005	0.026444	Afghani
Afghanistan	Kandahar			100	Dec-2006	0.022927	Afghani
Argentina	Buenos Aires	Feb-2015	116	126	Jun-2016	0.093374	Peso (Argentina)
Bangladesh	Dhaka	Nov-2013	127	132 (1)	Oct-2016	0.016925	Taka
Barbados	Bridgetown	Feb-2015	146	141	May-2016	0.647274	Dollar (Barbados)
Benin	Cotonou	Dec-2012	106	102 (a)	May-2016	0.002262	Franc (C.F.A.)
Bolivia	La Paz	Jul-2011	130	126 (a)	May-2016	0.193416	Boliviano
Bolivia	Santa Cruz	L	130	126 (a)	May-2016	0.193416	Boliviano
Burkina Faso	Ouagadougou	Mar-2013	131	123	May-2016	0.002262	Franc (C.F.A.)
Cambodia	Phnom Penh	Mar-2013	111	115 (a) (1)	Oct-2016	0.000326	Riel
China	Beijing	Jan-2015	136	131	Jul-2016	0.199535	Yuan Renminbi
China	China Other Locations	L	136	131	Jul-2016	0.199535	Yuan Renminbi
China	Lhasa	L	136	131	Jul-2016	0.199535	Yuan Renminbi
Colombia	Bogota	Apr-2013	99	103 (1)	Oct-2016	0.000459	Peso (Colombia)
Congo, Democratic Republic of	Kinshasa	Apr-2013	170	165	May-2016	0.001411	Franc (Congo)
Cuba	Havana	Apr-2013	129	124	Apr-2016	1.457217	Convertible Peso (Cuba)
Dominican Republic	Santo Domingo	Oct-2013	119	115	May-2016	0.028673	Peso (Dominican Rep.)
Egypt	Cairo	Aug-2015	111	116	Aug-2016	0.150495	Pound (Egypt)
El Salvador	San Salvador	Apr-2014	116	112 (a)	May-2016	1.307494	Dollar (USA)
Ethiopia	Addis Ababa	Apr-2013	130	134 (1)	Oct-2016	0.061424	Birr
·		Oct-2015	107	111		0.344703	Cedi
Ghana	Accra	Oct-2015			May-2016		Cedi
Ghana	Tamale		121	111	May-2016	0.344703	
Grenada	St. George's	Sep-2014	99	96 (a)	May-2016	0.486054	Dollar (East Caribbean)
Guatemala	Guatemala City	Mar-2013	136	141 (1)	Oct-2016	0.172093	Quetzal
Haiti	Port-au-Prince	L .	140	134	Apr-2016	0.022083	Gourde
Haiti	St. Marc	L .	140	134	Apr-2016	0.022083	Gourde
Honduras	Tegucigalpa	L	93	98 (a)	Jun-2016	0.058596	Lempira
Indonesia	Jakarta	Aug-2015	119	117	May-2016	0.000099	Rupiah
Israel	Tel Aviv	Aug-2013	149	142	Apr-2016	0.349102	Shekel (Israel)
Jordan	Amman	Feb-2013	137	132	May-2016	1.846743	Dinar (Jordan)
Kenya	Nairobi	May-2014	131	126	Apr-2016	0.013287	Shilling (Kenya)
Malawi	Lilongwe	Mar-2014	87	84 (a)	Sep-2016	0.001789	Kwacha (Malawi)
Mali	Bamako	Jan-2015	117	112	May-2016	0.002262	Franc (C.F.A.)
Morocco	Rabat	Feb-2012	120	114	Sep-2016	0.140838	Dirham (Morocco)
Mozambique	Maputo	L	101	97	Sep-2016	0.019650	Metical
Mozambique	Vilankulos	L	101	97	Sep-2016	0.019650	Metical
Nicaragua	Managua	Aug-2014	96	93 (a)	May-2016	0.046365	Cordoba, New
Nigeria	Abuja	Apr-2012	139	130	Sep-2016	0.004181	Naira
Nigeria	Bauchi	L	140	130	Sep-2016	0.004181	Naira
Nigeria	Calabar	L	140	130	Sep-2016	0.004181	Naira
Nigeria	Lagos	Apr-2012	140	130	Sep-2016	0.004181	Naira
Pakistan	Lahore	L	108	105	Apr-2016	0.012884	Rupee (Pakistan)

Pakistan	Pakistan Other	Jul-2015	108	105	Apr-2016	0.012884	Rupee (Pakistan)
Panama	Panama City	Feb-2013	135	127	Apr-2016	1.349275	Balboa
Peru	Lima	Feb-2015	124	121	Mar-2016	0.405078	Nuevo Sol
Philippines	Manila	Feb-2013	118	113	May-2016	0.028196	Peso (Philippines)
Senegal	Dakar	Jan-2015	116	121 (1)	Oct-2016	0.002286	Franc (C.F.A.)
Senegal	Kolda	L	116	121 (1)	Oct-2016	0.002286	Franc (C.F.A.)
Senegal	Thies	L	116	121 (1)	Oct-2016	0.002286	Franc (C.F.A.)
South Africa	Pretoria	Oct-2013	91	94	Sep-2016	0.096245	Rand
South Sudan	Juba	L	116	142	Sep-2016	0.025822	Pound (South Sudan)
Sri Lanka	Colombo	Oct-2013	113	119	Aug-2016	0.009127	Rupee (Sri Lanka)
Sudan	Khartoum	Aug-2014	132	128	Apr-2016	0.204436	Pound (Sudan)
Tanzania	Dar es Salaam	May-2014	118	112	Apr-2016	0.000618	Shilling (Tanzania)
Tanzania	Tanzania Other	L	118	112	Apr-2016	0.000618	Shilling (Tanzania)
Trinidad & Tobago	Port of Spain	May-2013	142	137	May-2016	0.198205	Dollar (Trinidad and Tobag
Tunisia	Tunis	May-2014	96	92	Jul-2016	0.610141	Dinar (Tunisia)
Uganda	Kampala	Sep-2012	106	101 (a)	May-2016	0.000389	Shilling
Ukraine	Kyiv	Aug-2014	107	111	Aug-2016	0.054157	Hryvna (Ukraine)
Vietnam	Hanoi	Nov-2013	129	123	Apr-2016	0.000060	Dong
West Bank and Gaza	Gaza City	L	149	142	Apr-2016	0.349102	Shekel (Israel)
West Bank and Gaza	Ramallah	L	149	142	Apr-2016	0.349102	Shekel (Israel)
Zambia	Lusaka	L	85	88 (a)	Aug-2016	0.133113	Kwacha (Zambia)
Zimbabwe	Harare	Jun-2014	132	128	May-2016	1.307494	Dollar (USA)

(1) Post Index has been updated or is new this month.
 (2) Previously released Post Index has been revised.
 L Where no Survey Date is shown, the Post Index is linked to another Post Index where a survey has been carried out.
 (a) - Based on U.S. Department of State surveys; does not include access to duty-free purchases.



## **Canadian Forces Post Indexes**

(Ottawa = 100)

Post indexes in bold were updated or are new in October 2016.

Code	Country	Post	Survey date	Post Index	Effective date	Exchange rate CAN\$	Currency
AA99	World	Assignments (No Post Index)		100	Nov-2006		
AF02	Afghanistan	Kabul		95 (g)	Jul-2003		
AF03	Afghanistan	Kabul	L	100	Jul-2003		m
AL01	Algeria	Algiers	Dec-2014	107	Apr-2016	0.012528	Dinar (A <b>l</b> geria)
AL02	Algeria	Algiers	Dec-2014	98 (g)	Mar-2015	0.013590	Dinar (A <b>l</b> geria)
AR10	United Arab Emirates	Abu Dhabi	Apr-2016	120	Jul-2016	0.358117	Dirham (U.A.E.)
AT01	Australia	Canberra	L	133 (f)	Sep-2016	1.011474	Dollar (Austra <b>l</b> ia)
AT02	Australia	Canberra	L	128	Sep-2016	1.011474	Dollar (Austra <b>l</b> ia)
AT05	Australia	Perth	L	133 (f)	Sep-2016	1.011474	Dollar (Austra <b>l</b> ia)
AT06	Australia	Adelaide	L	133 (f)	Sep-2016	1.011474	Dollar (Austra <b>l</b> ia)
AT07	Australia	Brisbane	Nov-2013	137 (f)	Sep-2016	1.011474	Dollar (Austra <b>l</b> ia)
AT08	Australia	Sydney	L	137	Sep-2016	1.011474	Dollar (Austra <b>l</b> ia)
AT11	Australia	Cabartah	L	133	Sep-2016	1.011474	Dollar (Austra <b>l</b> ia)
AT12	Australia	Canungra	L	133	Sep-2016	1.011474	Dollar (Austra <b>l</b> ia)
AT99	Australia	Australia Other	Nov-2013	133 (f)	Sep-2016	1.011474	Dollar (Austra <b>l</b> ia)
AU02	Austria	Vienna	Aug-2013	131	Apr-2016	1.501226	Euro
BA02	Bangladesh	Dhaka	L	128 (1)	Oct-2016	0.016925	Taka
BE01	Be <b>l</b> gium	Brussels	Aug-2015	129	Jun-2016	1.448446	Euro (DND semi- monthly)
BE03	Belgium	Casteau	Aug-2015	118	Aug-2016	1.435029	Euro (DND semi- monthly)
BE15	Belgium	Brussels	Aug 2015	136 (d)	Jun-2016	1.448446	Euro (DND semi-
		0.03015	Aug-2015				monthly)
BE16	Belgium	Brussets	Aug-2015	129	Jun-2016	1.448446	
BE16 BE17	Belgium					1.448446	monthly) Euro (DND semi-
		Brussels	Aug-2015	129	Jun-2016		monthly) Euro (DND semi- monthly) Euro (DND semi-
BE17	Belgium	Brussels	Aug-2015 Aug-2015	129 129	Jun-2016 Jun-2016	1.448446	monthly) Euro (DND semi- monthly) Euro (DND semi- monthly)
BE17 BR03	Belgium Brazil	Brussels Brussels Brasilia	Aug-2015 Aug-2015 Mar-2015	129 129 125	Jun-2016 Jun-2016 Aug-2016	0.406042	monthly) Euro (DND semi- monthly) Euro (DND semi- monthly) Real
BE17 BR03 BR05	Belgium Brazil Brazil	Brussels Brasilia Rio de Janeiro	Aug-2015 Aug-2015 Mar-2015 L	129 129 125 127	Jun-2016 Jun-2016 Aug-2016 Aug-2016	1.448446 0.406042 0.406042	monthly) Euro (DND semi- monthly) Euro (DND semi- monthly) Real
BE17 BR03 BR05 CE01	Belgium Brazil Brazil Chile	Brussels Brasilia Rio de Janeiro Santiago	Aug-2015 Aug-2015 Mar-2015 L Feb-2015	129 129 125 127 112	Jun-2016 Jun-2016 Aug-2016 Aug-2016 Jan-2016	1.448446 0.406042 0.406042 0.001984	monthly) Euro (DND semi- monthly) Euro (DND semi- monthly) Real Real Peso (Chile
BE17 BR03 BR05 CE01 CE03	Belgium Brazil Brazil Chile Congo, Democratic	Brussels Brussels Brussels Brasilia Rio de Janeiro Santiago Valparaiso	Aug-2015 Aug-2015 Mar-2015 L Feb-2015 L	129 129 125 127 112 112 112 (g)	Jun-2016 Jun-2016 Aug-2016 Aug-2016 Jan-2016 Jan-2016	1.448446 0.406042 0.406042 0.001984 0.001984	monthly) Euro (DND semi- monthly) Euro (DND semi- monthly) Real Real Peso (Chile; Peso (Chile; Franc

CU01	Cuba	Havana	Apr-2014	123	Apr-2016	1.457217	Convertible Peso (Cuba)
EG02	Egypt	Cairo	Aug-2015	115	Aug-2016	0.150495	Pound (Egypt)
ES04	Estonia	Tallin	Jul-2015	111 (a)	Jun-2016	1.492736	Euro
ET02	Ethiopia	Addis Ababa	L	129 (1)	Oct-2016	0.061424	Birr
FR02	France	Paris	Nov-2013	134 (d)	Apr-2016	1.477035	Euro (DND semi- monthly)
FR03	France	Paris	Nov-2013	128	Apr-2016	1.477035	Euro (DND semi- monthly)
FR23	France	Lyon	L	127 (d)	Apr-2016	1.477035	Euro (DND semi- monthly)
FR26	France	Strasbourg	Oct-2010	123	Apr-2016	1.477035	Euro (DND semi- monthly)
FR27	France	Phalsbourg, France	Nov-2013	128	Apr-2016	1.477035	Euro (DND semi- monthly)
FR28	France	Besançon, France	L	122	Apr-2016	1.477035	Euro (DND semi- monthly)
FR99	France	France Other	L	123	Apr-2016	1.477035	Euro (DND semi- monthly)
GC01	Greece	Athens	Nov-2014	117	Apr-2016	1.501226	Euro
GE06	Germany	Hamburg	Jun-2006	114 (c)	Apr-2016	1.477035	Euro (DND semi- monthly)
GE13	Germany	Ramstein	Jul-2012	105	Apr-2016	1.477035	Euro (DND semi- monthly)
GE16	Germany	Stuttgart	L	105	Apr-2016	1.477035	Euro (DND semi- monthly)
GE23	Germany	Oberammergau	Jun-2009	105	Apr-2016	1.477035	Euro (DND semi- monthly)
GE24	Germany	Munich	L	122 (c)	Apr-2016	1.477035	Euro (DND semi- monthly)
GE30	Germany	Geilenkirchen	Jul-2012	106	Apr-2016	1.477035	Euro (DND semi- monthly)
GE34	Germany	Biefield / Hamelin	Dec-2006	101	Apr-2016	1.477035	Euro (DND semi- monthly)
GE67	Germany	Berlin	L	118 (c)	Apr-2016	1.477035	Euro
GE69	Germany	Kaikar	Jul-2012	115	Apr-2016	1.477035	Euro (DND semi- monthly)
GE75	Germany	Wiesbaden, Germany	L	105	Apr-2016	1.477035	Euro (DND semi- monthly)
GE80	Germany	Wesel	Jul-2012	114	Apr-2016	1.477035	Euro (DND semi- monthly)
GH01	Ghana	Accra	Oct-2015	111	May-2016	0.344703	Cedi
GR01	Greenland	Thule		80	Dec-1994	1.340000	Dollar (USA DND semi- monthly)
GU01	Guatemala	Guatemala City	Mar-2013	141 (c) (1)	Oct-2016	0.172093	Quetzal
HA02	Haiti	Port-au-Prince	Sep-2013	134	Apr-2016	0.022083	Gourde
HA03	Haiti	Haiti	Sep-2013	98 (g)	Jan-2014	0.025177	Gourde
IN02	India	New Delhi	Oct-2013	118	Sep-2016	0.019806	Rupee (India)
IN04	Indonesia	Jakarta	Aug-2015	117 (f)	May-2016	0.000099	Rupiah
<b>I</b> N05	India	Wellington	L	119	Sep-2016	0.019806	Rupee (India)
IR07	Iraq	Baghdad		100	May-2016		
IS02	Israel	Tel Aviv	Aug-2013	135	Apr-2016	0.349102	Shekel (Israel)
<b>I</b> T02	Italy	Latina	Sep-2009	123 (f)	May-2016	1.468286	Euro (DND monthly)
							montn <b>i</b> y)

			1	1	1		
IT03	Italy	Rome	Sep-2009	122	May-2016	1.468286	Euro (DND monthly)
IT04	Italy	Rome	Sep-2012	126	Apr-2016	1.501226	Euro
IT05	Italy	Rome	Sep-2009	103 (g)	Feb-2016	1.545271	Euro (DND monthly)
IT09	Italy	Naples	Sep-2012	114	May-2016	1.468286	Euro (DND monthly)
IT13	Italy	Poggio	L	122	May-2016	1.468286	Euro (DND monthly)
IT14	Italy	Sigonella	Sep-2012	116	Apr-2016	1.477035	Euro (DND semi- monthly)
IT99	Italy	Italy Other	L	114	May-2016	1.468286	Euro (DND monthly)
JA02	Japan	Токуо	Sep-2014	177 (c) (1)	Oct-2016	0.013138	Yen
JA05	Japan	Токуо	Sep-2014	177 (c) (1)	Oct-2016	0.013138	Yen
JM02	Jamaica	Kingston	L	117	May-2016	0.010718	Dollar (Jamaica)
JO01	Jordan	Amman	Feb-2013	124	May-2016	1.846743	Dinar (Jordan)
JO02	Jordan	Amman, Jordan	Feb-2013	101 (g)	Mar-2015	1.798368	Dinar (Jordan)
KE01	Kenya	Nairobi	May-2014	125	Apr-2016	0.013287	Shilling (Kenya)
KU01	Kuwait	Kuwait City	Oct-2015	117	Jul-2016	4.360277	Dinar (Kuwait)
LE02	Lebanon	Beirut	Feb-2015	125	Apr-2016	0.000900	Pound (Lebanon)
MA03	Mali	Bamako	Jan-2015	112	May-2016	0.002262	Franc (C.F.A.)
MA06	Malaysia	Kuala Lumpur, Malaysia	May-2015	105	Jan-2016	0.326584	Ringgit (Malaysia)
ME01	Mexico	Mexico City	Jul-2015	91	Jul-2016	0.070507	Peso (Mexico)
MO02	Morocco	Rabat	L	110	Sep-2016	0.140838	Dirham (Morocco)
NE01	Netherlands, The	Brunssum	Jun-2009	112	Apr-2016	1.477035	Euro (DND semi- monthly)
NE02	Netherlands, The	The Hague	Dec-2012	123	Apr-2016	1.501226	Euro
NE06	Netherlands, The	Den Helder	Dec-2012	122	Apr-2016	1.477035	Euro (DND semi- monthly)
NE07	Netherlands, The	Eindhoven	Dec-2012	122	Apr-2016	1.477035	Euro (DND semi- monthly)
NG05	Nigeria	Abuja	Apr-2012	130	Sep-2016	0.004181	Naira
NG06	Nigeria	Lagos	Apr-2012	130	Sep-2016	0.004181	Naira
NR05	Norway	Stavanger	Jul-2012	134	Sep-2016	0.155450	Krone (Norway, DND monthly)
NZ02	New Zealand	Trentham	Dec-2013	132	Sep-2016	0.959078	Dollar (New Zealand)
OS07	Germany	OP SP HUB Köln (unaccompanied with meals)	Aug-2015	103 (g) (1)	Oct-2016	1.499837	Euro
OS08	Germany	SUP HUB Köln	Aug-2015	116 (c)	Apr-2016	1.477035	Euro (DND semi- monthly)
PA02	Pakistan	Islamabad	Jul-2015	104	Apr-2016	0.012884	Rupee (Pakistan)
PA03	Pakistan	Quetta	Jul-2015	105	Apr-2016	0.012884	Rupee (Pakistan)
PE01	Peru	Lima	Feb-2015	121	Mar-2016	0.405078	Nuevo Sol
PH01	Philippines	Manila	Feb-2013	110	May-2016	0.028196	Peso (Philippines)
PL02	Poland	Warsaw	Jun-2012	100	Jul-2016	0.336085	Zloty
PL03	Poland	Bydgoszcz	L	95	Jul-2016	0.336085	Zloty
PL04	Poland	Szczecin, Poland	Jun-2012	97 (1)	Oct-2016	0.338601	Zloty (Poland, DND x 2)
R002	Romania	Bucharest, Romania	Nov-2014	98	Apr-2016	0.336075	Leu
RU02	Russia	Moscow	Jan-2015	134	Aug-2016	0.020866	Rouble (Russia)

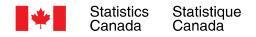
SA01	Saudi Arabia	Riyadh	Jan-2014	129	Apr-2016	0.359807	Riyal (Saudi
SA21	South Africa	Pretoria	Oct-2013	93	Sep-2016	0.096245	Arabia) Rand
SE01	Senegal	Dakar	Jan-2015	120 (c) (1)	Oct-2016	0.002286	Franc (C.F.A.)
SE99	World	Personnel on S. E.		95 (g)	Oct-2000		
S <b>I</b> 03	Singapore	Singapore	Jun-2015	142	Jun-2016	0.963715	Dollar (Singapore)
SK01	Korea, South	Seoul	Sep-2014	119	Apr-2016	0.001140	Won
SK04	Korea, South	Taejon	Sep-2014	152 (c) (1)	Oct-2016	0.001205	Won
SL01	Sri Lanka	Colombo	Oct-2013	115	Aug-2016	0.009127	Rupee (Sri Lanka)
SP03	Spain	Madrid	Feb-2012	120	Apr-2016	1.508585	Euro
SS01	Sudan	Khartoum, accompanied - MSGU	Aug-2014	127	Apr-2016	0.204436	Pound (Sudan)
TH01	Thailand	Bangkok	Oct-2015	122 (1)	Oct-2016	0.038503	Baht
TN01	Tunisia	Tunis	May-2014	90	Jul-2016	0.610141	Dinar (Tunisia)
TU02	Turkey	Ankara	Dec-2014	107	Apr-2016	0.467592	Lira
TU04	Turkey	Izmir	Jan-2015	107	Apr-2016	0.446000	Lira (US \$ Rate, DND monthly)
TU05	Turkey	Istanbul	Jan-2015	109 (f)	Apr-2016	0.446000	Lira (US \$ Rate, DND monthly)
UA03	United States of America	Beale, California	Jun-2013	132	May-2016	1.291430	Dollar (USA, DND semi- monthly)
UA05	United States of America	Edwards, California	Jan-2015	117	May-2016	1.291430	Dollar (USA, DND semi- monthly)
UA07	United States of America	Monterey, California	Jan-2008	124	May-2016	1.291430	Dollar (USA, DND semi- monthly)
UA08	United States of America	San Diego, California	Jan-2015	117	May-2016	1.291430	Dollar (USA, DND semi- monthly)
UA10	United States of America	Whidbey Island, Washington	Jun-2013	111	May-2016	1.291430	Dollar (USA, DND semi- monthly)
UA11	United States of America	Seattle / Tacoma (McChord), Washington	Jun-2013	119	May-2016	1.291430	Dollar (USA, DND semi- monthly)
UA13	United States of America	Los Angeles, California	Jun-2013	128 (c)	May-2016	1.291430	Dollar (USA, DND semi- monthly)
UA16	United States of America	Vandenberg, California	Jul-2013	123	May-2016	1.291430	Dollar (USA, DND semi- monthly)
UA18	United States of America	Whidbey Island, Washington	Jun-2013	98 (g)	Jun-2016	1.274430	Dollar (USA, DND semi- monthly)
UA20	United States of America	Mojave, California (Test Pilot School)	Jan-2015	117	May-2016	1.291430	Dollar (USA, DND semi- monthly)
UA22	United States of America	McChord, (Seattle Residency)	Jun-2013	124	May-2016	1.291430	Dollar (USA, DND semi- monthly)
UA23	United States of America	Las Vegas, Nevada	L	128 (c)	May-2016	1.291430	Dollar (USA, DND semi- monthly)
UA25	United States of America	Creech, Nevada	L	123	May-2016	1.291430	Dollar (USA, DND semi- monthly)
UA26	United States of America	Twentynine Palms	L	117	May-2016	1.291430	Dollar (USA, DND semi- monthly)
UA27	United States of America	Lemoore, California	L	117	May-2016	1.291430	Dollar (USA, DND semi- monthly)
UA99	United Arab Emirates	Abu Dhabi	Apr-2016	100 (g)	Sep-2016	0.360867	Dirham (U.A.E.)
UB01	United States of America	Colorado Springs, Colorado	Jun-2013	118	May-2016	1.291430	Dollar (USA, DND semi- monthly)
UB04	United States of America	Buckley (Denver), Colorado	May-2014	119	May-2016	1.291430	Dollar (USA, DND semi- monthly)

UB06	United States of America	Albuquerque, New Mexico	L	118	May-2016	1.291430	Dollar (USA, DND semi- monthly)
UB08	United States of America	Fort Huachuca, Arizona	L	118	May-2016	1.291430	Dollar (USA, DND semi- monthly)
UC01	United States of America	Fort Bliss, Texas	L	112	May-2016	1.291430	Dollar (USA, DND semi- monthly)
UC02	United States of America	Cavalier, North Dakota	Jun-2013	113 (c)	May-2016	1.291430	Dollar (USA, DND semi- monthly)
UC04	United States of America	San Antonio, Texas	Jan-2015	109	May-2016	1.291430	Dollar (USA, DND semi- monthly)
UC06	United States of America	Houston, Texas, Johnson Space Center	Jun-2013	114 (c)	May-2016	1.291430	Dollar (USA, DND semi- monthly)
UC07	United States of America	Fort Hood, Fort Worth, Sheppard, Wichita Falls	L	112	May <b>-</b> 2016	1.291430	Dollar (USA, DND semi- monthly)
UC08	United States of America	University of Texas (San Antonio), Randolph, Medina, Universal City	Jan-2015	109	May-2016	1.291430	Dollar (USA, DND semi- monthly)
UC09	United States of America	Fort Sill, Tinker, Oklahoma	Jun-2013	112	May-2016	1.291430	Dollar (USA, DND semi- monthly)
UD01	United States of America	Fort Leavenworth, Kansas	Feb-2015	108	May-2016	1.291430	Dollar (USA, DND semi- monthly)
UD03	United States of America	St. Louis, Missouri, Fort Leonard Wood, Missouri, Scott, Elleville, Illinois	Jan-2015	111	May-2016	1.291430	Dollar (USA, DND semi- monthly)
UD04	United States of America	Omaha, Nebraska	L	108	May-2016	1.291430	Dollar (USA, DND semi- monthly)
UE01	United States of America	Dayton, Ohio, Wright-Patterson, Ohio	Nov-2012	116	May-2016	1.291430	Dollar (USA, DND semi- monthly)
UE03	United States of America	Warren, Michigan	Jun-2015	116 (1)	Oct-2016	1.313457	Dollar (USA, DND semi- monthly)
UF01	United States of America	Maryland: Aberdeen, Annapolis, Carderock, Fort Meade, Indian Head, Patuxent River, University of Maryland Virginia: Alexandria, Andrews, Arlington, Crystal City, Falls Church, Quantico, D.C.: Bolling, Washington	Nov-2012	120	May-2016	1.291430	Dollar (USA, DND semi- monthly)
UF02	United States of America	Washington, D. C.	Nov-2012	125 (c)	Apr-2016	1.349275	Dollar (USA)
UF03	United States of America	Cherry Point, Pope	Feb-2015	116 (1)	Oct-2016	1.313457	Dollar (USA, DND semi- monthly)
UF08	United States of America	Chesapeake, Dam Neck, Fort Lee, Fort Monroe, Hampton, Langley, Norfolk, Yorkton	Nov-2012	114	May-2016	1.291430	Dollar (USA, DND semi- monthly)
UF09	United States of America	Fayetteville, Fort Bragg, North Carolina	Feb-2015	116 (1)	Oct-2016	1.313457	Dollar (USA, DND semi- monthly)
UF15	United States of America	Maryland: Aberdeen, Annapolis, Carderock, Fort Meade, Indian Head, Patuxent River, University of Maryland Virginia: Alexandria, Andrews, Arlington, Crystal City, Falls Church, Quantico, D.C.: Bolling, Washington	Nov-2012	120 (f)	May-2016	1.291430	Dollar (USA, DND semi- monthly)
UF17	United States of America	Chapel Hill	Feb-2015	122 (c) (1)	Oct-2016	1.313457	Dollar (USA, DND semi⊷ monthly)
UG01	United States of America	Eglin, Tyndall	Dec-2012	115	May-2016	1.291430	Dollar (USA, DND semi- monthly)
UG02	United States of America	Beaufort Falls	Dec-2012	115 (c)	May-2016	1.291430	Dollar (USA, DND semi- monthly)
UG05	United States of America	Fort Benning, Georgia	L	115	May-2016	1.291430	Dollar (USA, DND semi- monthly)
UG06	United States of America	Fort Gordon, Fort McPherson, Fort Stewart	L	115	May-2016	1.291430	Dollar (USA, DND semi- monthly)
UG07	United States of	Mississippi	L	115	May-2016	1.291430	Dollar (USA,

UG08	United States of America	Gainesville, Florida (University of Florida)	L	115 (c)	May-2016	1.291430	Dollar (USA, DND semi- monthly)
UG09	United States of America	Fort Rucker, Alabama	L	115	May-2016	1.291430	Dollar (USA, DND semi- monthly)
UG10	United States of America	Jacksonville, Florida	L	115	May-2016	1.291430	Dollar (USA, DND semi- monthly)
UG11	United States of America	Maxwell, Montgomery, Alabama	L	115	May-2016	1.291430	Dollar (USA, DND semi- monthly)
UG12	United States of America	Daytona Beach	L	115 (c)	May-2016	1.291430	Dollar (USA, DND semi- monthly)
UG13	United States of America	University of Tennessee	L	115	May-2016	1.291430	Dollar (USA, DND semi- monthly)
UG14	United States of America	MacDill, Tampa	L	115	May-2016	1.291430	Dollar (USA, DND semi- monthly)
UG17	United States of America	West Palm Beach, Florida	Nov-2012	123	May-2016	1.291430	Dollar (USA, DND semi- monthly)
UG19	United States of America	Tyndall, Florida	Dec-2012	99 (g)	May-2016	1.291430	Dollar (USA, DND semi- monthly)
UG21	United States of America	Robins, Georgia	L	115	May-2016	1.291430	Dollar (USA, DND semi- monthly)
UG22	United States of America	Miami	Nov-2012	123 (c)	May-2016	1.291430	Dollar (USA, DND semi- monthly)
UG25	United States of America	Little Rock, Arkansas	L	115	May-2016	1.291430	Dollar (USA, DND semi- monthly)
UG26	United States of America	Hunstville, Alabama	L	115	May-2016	1.291430	Dollar (USA, DND semi- monthly)
UG28	United States of America	Marietta, Georgia	Dec-2012	115 (c)	May-2016	1.291430	Dollar (USA, DND semi- monthly)
UG30	United States of America	KEY WEST FLORIDA	Aug-2014	127	Apr-2016	1.349275	Dollar (USA)
UH02	United States of America	New York City	Nov-2012	137	May-2016	1.310835	Dollar (U.S.A., DND monthly)
UH03	United States of America	Cape Cod, Hanscom	Nov-2012	119	May-2016	1.291430	Dollar (USA, DND semi- monthly)
UH04	United States of America	Boston, University of Boston	Nov-2012	125 (c)	May-2016	1.291430	Dollar (USA, DND semi- monthly)
UH06	United States of America	Carlisle, Pennsylvania	L	110	May-2016	1.291430	Dollar (USA, DND semi- monthly)
UH07	United States of America	Rochester, New York	Jan-2015	110	May-2016	1.291430	Dollar (USA, DND semi- monthly)
UH08	United States of America	Philadelphia, Warminster	L	116 (f)	May-2016	1.291430	Dollar (USA, DND semi- monthly)
UH11	United States of America	Rome, New York	Jan-2015	110	May-2016	1.291430	Dollar (USA, DND semi- monthly)
UH14	United States of America	Newport Rhode Island	L	119	May-2016	1.291430	Dollar (USA, DND semi- monthly)
UH15	United States of America	Newport	Nov-2012	103 (g)	Apr-2015	1.265550	Dollar (USA, DND semi- monthly)
UH16	United States of America	Stratford, Connecticut	Nov-2009	127 (c)	May-2016	1.291430	Dollar (USA, DND semi- monthly)
UJ02	United States of America	Picatinny Arsenal, New Jersey	L	120 (f)	May-2016	1.291430	Dollar (USA, DND semi- monthly)
UJ04	United States of America	Rutgers University, New Jersey	L	120 (f)	May-2016	1.291430	Dollar (USA, DND semi- monthly)
UK12	United Kingdom	Inside the M25 (No VAT Rebates)	Sep-2015	115 (h)	Aug-2016	1.717049	Pound (U.K., DND)

UK13	United Kingdom	Outside the M25 (VAT Rebates)	Sep-2015	107	Aug-2016	1.717049	Pound (U.K., DND)
UK15	United Kingdom	Standing Naval Force Atlantic (STANAVFORLANT)		95	Dec-1999		
UK18	United Kingdom	Inside the M25 (VAT Rebates)	Sep-2015	112	Aug-2016	1.717049	Pound (U.K., DND)
UN99	World	United Nations Missions		50 (g)	Mar-2000		
UO01	United States of America	Elmendorf, Alaska	Jun-2013	123	May-2016	1.291430	Dollar (USA, DND semi- monthly)
UO03	United States of America	Honolulu, Hawaii	Jun-2013	121	May-2016	1.291430	Dollar (USA, DND semi- monthly)
UO05	United States of America	Clear, Alaska	Jun-2013	102 (g)	May-2016	1.291430	Dollar (USA, DND semi- monthly)
UO08	United States of America	Eielson	L	123	May-2016	1.291430	Dollar (USA, DND semi- monthly)
UR01	Ukraine	Kyiv	Aug-2014	107	Aug-2016	0.054157	Hryvna (Ukraine)
VE01	Venezuela	Caracas	Jun-2013	76 (1)	Oct-2016	0.002053	Bolivar Fuerte
WB01	West Bank and Gaza	Ramallah	L	142	Apr-2016	0.349102	Shekel (Israel)
YU02	Serbia	Belgrade	Jun-2015	107	Apr-2016	0.012186	Dinar (Serbia)
ZZ01	Belgium	Casteau	Aug-2015	119	Aug-2016	1.471416	Euro
ZZ03	Netherlands, The	Brunssum	Jun-2012	112	Apr-2016	1.501226	Euro
ZZ04	United States of America	Stratford, Connecticut	Nov-2009	126 (f)	May-2016	1.307494	Dollar (USA)

(1) Post Index has been updated or is new this month.
(2) Previously released Post Index has been revised.
(a) - Based on U.S. Department of State surveys; does not include access to duty-free purchases.
(b) - Based on U.S. Department of State surveys; does not include access to duty-free purchases.
(c) - Index for personnel who do not have U.S. military facility privileges.
(d) - Index for civilian personnel who do not have U.S. military facility privileges.
(f) - Index for personnel who do not have diplomatic privileges.
(g) - Index for personnel who do not have retail tax-free privileges.
(h) - Index for personnel who do not have retail tax-free privileges.
(i) - Index for personnel who do not have retail tax-free privileges.



### **Private Sector Post Indexes**

All indexes are non-diplomatic

(Ottawa = 100)

Post indexes in bold were updated or are new in October 2016.

Country	Post	Survey date	Previous index	Current index	Effective date	Exchange rate CAN\$	Currency
Afghanistan	Kabul			100	Oct-2005	0.026444	Afghani
Afghanistan	Kandahar			100	Dec-2006	0.022927	Afghani
Argentina	Buenos Aires	Feb-2015	116	126	Jun-2016	0.093374	Peso (Argentina)
Australia	Adelaide	L	129	133	Sep-2016	1.011474	Dollar (Australia)
Australia	Brisbane	Nov-2013	132	137	Sep-2016	1.011474	Dollar (Australia)
Australia	Canberra	Nov-2013	129	133	Sep-2016	1.011474	Dollar (Australia)
Australia	Other Australia	Nov-2013	129	133	Sep-2016	1.011474	Dollar (Australia)
Australia	Perth	L	129	133	Sep-2016	1.011474	Dollar (Australia)
Australia	Sydney	Nov-2013	132	137	Sep-2016	1.011474	Dollar (Australia)
Bangladesh	Dhaka	Nov-2013	127	132 (1)	Oct-2016	0.016925	Taka
Barbados	Bridgetown	Feb-2015	146	141	May-2016	0.647274	Dollar (Barbados)
Benin	Cotonou	Dec-2012	106	102 (a)	May-2016	0.002262	Franc (C.F.A.)
Bolivia	La Paz	Jul-2011	130	126 (a)	May-2016	0.193416	Boliviano
Bolivia	Santa Cruz	L	130	126 (a)	May-2016	0.193416	Boliviano
Brunei Darussalam	Bandar Seri Begawan	May-2012	115	110	Apr-2016	0.967223	Dollar (Brunei)
Burkina Faso	Ouagadougou	Mar-2013	131	123	May-2016	0.002262	Franc (C.F.A.)
Burma (Myanmar)	Yangon	Oct-2013	94	98	Apr-2016	0.001108	Kyat
Cambodia	Phnom Penh	Mar-2013	111	115 (a) (1)	Oct-2016	0.000326	Riel
China	Beijing	Jan-2015	136	131	Jul-2016	0.199535	Yuan Renminbi
China	China Other Locations	L	136	131	Jul-2016	0.199535	Yuan Renminbi
China	Hong Kong	Jan-2015	165	159	May-2016	0.168580	Dollar (Hong Kong)
China	Lhasa	L	136	131	Jul-2016	0.199535	Yuan Renminbi
Colombia	Bogota	Apr-2013	99	103 (1)	Oct-2016	0.000459	Peso (Colombia)
Congo, Democratic Republic of	Kinshasa	Apr-2013	170	165	May-2016	0.001411	Franc (Congo)
Croatia	Zagreb	Apr-2014	96	92	Apr-2016	0.198618	Kuna
Cuba	Havana	Apr-2014	129	124	Apr-2016	1.457217	Convertible Peso (Cuba)
Dominican Republic	Santo Domingo	Oct-2013	119	115	May-2016	0.028673	Peso (Dominican Rep.)
Ecuador	Quito	Dec-2013	131	127	May-2016	1.307494	Dollar (USA)
Egypt	Cairo	Aug-2015	111	116	Aug-2016	0.150495	Pound (Egypt)
El Salvador	San Salvador	Apr-2014	116	112 (a)	May-2016	1.307494	Dollar (USA)
Estonia	Tallin	Jul-2015	99	111	Jun-2016	1.492736	Euro
Ethiopia	Addis Ababa	Apr-2013	130	134 (1)	Oct-2016	0.061424	Birr
France	Lyon	L	136	129	Apr-2016	1.501226	Euro
France	Paris	Nov-2013	143	136	Apr-2016	1.501226	Euro
Ghana	Accra	Oct-2015	107	111	May-2016	0.344703	Cedi
Ghana	Tamale	Oct-2015	121	111	May-2016	0.344703	Cedi
Grenada	St. George's	Sep-2014	99	96 (a)	May-2016	0.486054	Dollar (East Caribbean)
Guatemala	Guatemala City	Mar-2013	136	141 (1)	Oct-2016	0.172093	Quetzal
Haiti	Port-au-Prince	L	140	134	Apr-2016	0.022083	Gourde
Haiti	St. Marc	L	140	134	Apr-2016	0.022083	Gourde
Honduras	Tegucigalpa	L	93	98 (a)	Jun-2016	0.058596	Lempira

	i	1	1		1		
India	New De <b>l</b> hi	Oct-2013	115	119	Sep-2016	0.019806	Rupee (India)
Indonesia	Jakarta	Aug-2015	119	117	May-2016	0.000099	Rupiah
Ireland	Dublin	Dec-2014	111	106	Apr-2016	1.501226	Euro
Israel	Tel Aviv	Aug-2013	149	142	Apr-2016	0.349102	Shekel (Israel)
Italy	Rome	Sep-2012	139	133	Apr-2016	1.501226	Euro
Jordan	Amman	Feb-2013	137	132	May-2016	1.846743	Dinar (Jordan)
Kenya	Nairobi	May-2014	131	126	Apr-2016	0.013287	Shilling (Kenya)
Laos	Vientiane	Jun-2013	106	109 (1)	Oct-2016	0.000166	Kip
Latvia	Riga	May-2014	103	98	Apr-2016	1.501226	Euro
Lithuania	Vilnius	Feb-2015	82	79	Jul-2016	1.477113	Euro
Malawi	Lilongwe	Mar-2014	87	84 (a)	Sep-2016	0.001789	Kwacha (Malawi)
Mali	Bamako	Jan-2015	117	112	May-2016	0.002262	Franc (C.F.A.)
Mongolia	Ulaanbaatar	Apr-2014	107	102 (1)	Oct-2016	0.000598	Tugrik
Morocco	Rabat	Feb-2012	120	114	Sep-2016	0.140838	Dirham (Morocco)
Mozambique		L	101	97	Sep-2016	0.019650	Metical
· · · · · · · · · · · · · · · · · · ·	Maputo						Metical
Mozambique	Vilankulos	L	101	97	Sep-2016	0.019650	
New Zealand	Wellington	Dec-2013	129	132	Sep-2016	0.959078	Dollar (New Zealand)
Nicaragua	Managua	Aug-2014	96	93 (a)	May-2016	0.046365	Cordoba, New
Nigeria	Abuja	Apr-2012	139	130	Sep-2016	0.004181	Naira
Nigeria	Bauchi	L	140	130	Sep-2016	0.004181	Naira
Nigeria	Calabar	L	140	130	Sep-2016	0.004181	Naira
Nigeria	Lagos	Apr-2012	140	130	Sep-2016	0.004181	Naira
Pakistan	Lahore	L	108	105	Apr-2016	0.012884	Rupee (Pakistan)
Pakistan	Pakistan Other	Jul-2015	108	105	Apr-2016	0.012884	Rupee (Pakistan)
Panama	Panama City	Feb-2013	135	127	Apr-2016	1.349275	Balboa
Peru	Lima	Feb-2015	124	121	Mar-2016	0.405078	Nuevo Sol
Philippines	Manila	Feb-2013	118	113	May-2016	0.028196	Peso (Philippines)
Senegal	Dakar	Jan-2015	116	121 (1)	Oct-2016	0.002286	Franc (C.F.A.)
				.=. (.)	OCCLUID		
Senegal	Kolda	L	116	121 (1)	Oct-2016	0.002286	Franc (C.F.A.)
Senegal Senegal	Kolda Thies						
		L	116	121 (1)	Oct-2016	0.002286	Franc (C.F.A.)
Senegal	Thies	L	116 116	121 (1) 121 (1)	Oct-2016 Oct-2016 Jun-2016	0.002286 0.002286	Franc (C.F.A.) Franc (C.F.A.)
Senegal Singapore	Thies Singapore Bratislava	L L Jun-2015	116       116       152       99	<b>121 (1)</b> <b>121 (1)</b> 147 96	Oct-2016 Oct-2016 Jun-2016 Aug-2016	0.002286 0.002286 0.963715 1.471416	Franc (C.F.A.) Franc (C.F.A.) Dollar (Singapore) Euro
Senegal Singapore Slovakia South Africa	Thies Singapore Bratislava Johannesburg	L L Jun-2015 Jun-2012 L	116       116       152       99       91	<b>121 (1)</b> <b>121 (1)</b> 147 96 94	Oct-2016 Oct-2016 Jun-2016 Aug-2016 Sep-2016	0.002286 0.002286 0.963715 1.471416 0.096245	Franc (C.F.A.) Franc (C.F.A.) Dollar (Singapore) Euro Rand
Senegal Singapore Slovakia South Africa South Africa	Thies Singapore Bratislava Johannesburg Pretoria	L L Jun-2015 Jun-2012 L Oct-2013	116       116       152       99       91	121 (1)         121 (1)         147         96         94         94	Oct-2016 Oct-2016 Jun-2016 Aug-2016 Sep-2016 Sep-2016	0.002286 0.002286 0.963715 1.471416 0.096245 0.096245	Franc (C.F.A.) Franc (C.F.A.) Dollar (Singapore) Euro Rand Rand
Senegal Singapore Slovakia South Africa South Africa South Sudan	Thies Singapore Bratislava Johannesburg Pretoria Juba	L Jun-2015 Jun-2012 L Oct-2013 L	116       116       152       99       91       116	121 (1) 121 (1) 147 96 94 94 94 142	Oct-2016           Oct-2016           Jun-2016           Aug-2016           Sep-2016           Sep-2016           Sep-2016	0.002286 0.002286 0.963715 1.471416 0.096245 0.096245 0.025822	Franc (C.F.A.) Franc (C.F.A.) Dollar (Singapore) Euro Rand Rand Pound (South Sudan)
Senegal Singapore Slovakia South Africa South Africa South Sudan Sri Lanka	Thies Singapore Bratislava Johannesburg Pretoria Juba Colombo	L Jun-2015 Jun-2012 L Oct-2013 L Oct-2013	116           1152           99           91           91           116           113	<b>121 (1)</b> <b>121 (1)</b> 147 96 94 94 142 119	Oct-2016           Oct-2016           Jun-2016           Aug-2016           Sep-2016           Sep-2016           Aug-2016	0.002286 0.002286 0.963715 1.471416 0.096245 0.096245 0.025822 0.009127	Franc (C.F.A.) Franc (C.F.A.) Dollar (Singapore) Euro Rand Rand Pound (South Sudan) Rupee (Sri Lanka)
Senegal Singapore Slovakia South Africa South Africa South Sudan Sri Lanka Sudan	Thies Singapore Bratislava Johannesburg Pretoria Juba Colombo Khartoum	L Jun-2015 Jun-2012 L Oct-2013 L Oct-2013 Aug-2014	116         152         99         91         116         113         132	<b>121 (1)</b> <b>121 (1)</b> 147 96 94 94 142 119 128	Oct-2016           Oct-2016           Jun-2016           Aug-2016           Sep-2016           Sep-2016           Aug-2016           Aug-2016           Aug-2016           Aug-2016	0.002286 0.002286 0.963715 1.471416 0.096245 0.096245 0.025822 0.009127 0.204436	Franc (C.F.A.) Franc (C.F.A.) Dollar (Singapore) Euro Rand Rand Pound (South Sudan) Rupee (Sri Lanka) Pound (Sudan)
Senegal Singapore Slovakia South Africa South Africa South Sudan Sri Lanka Sudan Sudan	Thies Singapore Bratislava Johannesburg Pretoria Juba Colombo Khartoum Geneva	L Jun-2015 Jun-2012 L Oct-2013 L Oct-2013 Aug-2014 Mar-2013	116         1152         999         91         116         113         132         175	121 (1)         121 (1)         147         96         94         94         142         119         128         167	Oct-2016           Oct-2016           Jun-2016           Aug-2016           Sep-2016           Sep-2016           Aug-2016           Aug-2016           Apr-2016           Apr-2016	0.002286 0.963715 1.471416 0.096245 0.096245 0.025822 0.009127 0.204436 1.374290	Franc (C.F.A.) Franc (C.F.A.) Dollar (Singapore) Euro Rand Rand Pound (South Sudan) Rupee (Sri Lanka) Pound (Sudan) Franc (Switzerland)
Senegal Singapore Slovakia South Africa South Africa South Sudan Sri Lanka Sudan Switzerland Tanzania	Thies Singapore Bratislava Johannesburg Pretoria Juba Colombo Khartoum Geneva Dar es Salaam	L Jun-2015 Jun-2012 L Oct-2013 L Oct-2013 Aug-2014 Mar-2013 May-2014	116         1152         99         91         91         116         113         132         175         118	121 (1) 121 (1) 147 96 94 94 142 119 128 167 112	Oct-2016           Oct-2016           Jun-2016           Aug-2016           Sep-2016           Sep-2016           Aug-2016           Aug-2016           Apr-2016           Apr-2016           Apr-2016	0.002286 0.002286 0.963715 1.471416 0.096245 0.096245 0.025822 0.009127 0.204436 1.374290 0.000618	Franc (C.F.A.) Franc (C.F.A.) Dollar (Singapore) Euro Rand Rand Pound (South Sudan) Rupee (Sri Lanka) Pound (Sudan) Franc (Switzerland) Shilling (Tanzania)
Senegal Singapore Slovakia South Africa South Africa South Sudan Sri Lanka Sudan Switzerland Tanzania	Thies Singapore Bratislava Johannesburg Pretoria Juba Colombo Khartoum Geneva Dar es Salaam Tanzania Other	L Jun-2015 Jun-2012 L Oct-2013 L Oct-2013 Aug-2014 May-2014 L	116         1152         99         91         91         116         113         132         175         118         118	121 (1)         121 (1)         147         96         94         94         142         119         128         167         112         112	Oct-2016           Oct-2016           Jun-2016           Aug-2016           Sep-2016           Sep-2016           Aug-2016           Aug-2016           Apr-2016           Apr-2016           Apr-2016           Apr-2016           Apr-2016	0.002286 0.002286 0.963715 1.471416 0.096245 0.096245 0.025822 0.009127 0.204436 1.374290 0.000618	Franc (C.F.A.) Franc (C.F.A.) Dollar (Singapore) Euro Rand Rand Pound (South Sudan) Rupee (Sri Lanka) Pound (Sudan) Franc (Switzerland) Shilling (Tanzania) Shilling (Tanzania)
Senegal Singapore Slovakia South Africa South Africa South Sudan Sri Lanka Sudan Switzerland Tanzania	Thies Singapore Bratislava Johannesburg Pretoria Juba Colombo Khartoum Geneva Dar es Salaam	L Jun-2015 Jun-2012 L Oct-2013 L Oct-2013 Aug-2014 Mar-2013 May-2014	116         1152         99         91         91         116         113         132         175         118	121 (1) 121 (1) 147 96 94 94 142 119 128 167 112	Oct-2016           Oct-2016           Jun-2016           Aug-2016           Sep-2016           Sep-2016           Aug-2016           Aug-2016           Apr-2016           Apr-2016           Apr-2016	0.002286 0.002286 0.963715 1.471416 0.096245 0.096245 0.025822 0.009127 0.204436 1.374290 0.000618	Franc (C.F.A.) Franc (C.F.A.) Dollar (Singapore) Euro Rand Rand Pound (South Sudan) Rupee (Sri Lanka) Pound (Sudan) Franc (Switzerland) Shilling (Tanzania)
Senegal Singapore Slovakia South Africa South Africa South Sudan Sri Lanka Sudan Switzerland Tanzania	Thies Singapore Bratislava Johannesburg Pretoria Juba Colombo Khartoum Geneva Dar es Salaam Tanzania Other	L Jun-2015 Jun-2012 L Oct-2013 L Oct-2013 Aug-2014 May-2014 L	116         1152         99         91         91         116         113         132         175         118         118	121 (1)         121 (1)         147         96         94         94         142         119         128         167         112         112	Oct-2016           Oct-2016           Jun-2016           Aug-2016           Sep-2016           Sep-2016           Aug-2016           Aug-2016           Apr-2016           Apr-2016           Apr-2016           Apr-2016           Apr-2016	0.002286 0.002286 0.963715 1.471416 0.096245 0.096245 0.025822 0.009127 0.204436 1.374290 0.000618	Franc (C.F.A.) Franc (C.F.A.) Dollar (Singapore) Euro Rand Rand Pound (South Sudan) Rupee (Sri Lanka) Pound (Sudan) Franc (Switzerland) Shilling (Tanzania)
Senegal Singapore Slovakia South Africa South Africa South Sudan Siri Lanka Sudan Switzerland Tanzania Tanzania	Thies Singapore Bratislava Johannesburg Pretoria Juba Colombo Khartoum Geneva Dar es Salaam Tanzania Other Port of Spain	L Jun-2015 Jun-2012 L Oct-2013 L Oct-2013 Aug-2014 Mar-2013 May-2014 L	116         1152         99         91         91         116         113         132         175         118         118         118         1142	121 (1)         121 (1)         147         96         94         142         119         128         167         112         112         113         137	Oct-2016           Oct-2016           Jun-2016           Aug-2016           Sep-2016           Sep-2016           Aug-2016           Aug-2016           Apr-2016           Apr-2016           Apr-2016           Apr-2016           Apr-2016           Apr-2016           Apr-2016	0.002286 0.002286 0.963715 1.471416 0.096245 0.096245 0.025822 0.009127 0.204436 1.374290 0.000618 0.000618 0.198205	Franc (C.F.A.) Franc (C.F.A.) Dollar (Singapore) Euro Rand Rand Pound (South Sudan) Pound (South Sudan) Pound (Sudan) Pound (Sudan) Franc (Switzerland) Shilling (Tanzania) Shilling (Tanzania)
Senegal Singapore Slovakia South Africa South Africa South Sudan Sir Lanka Sudan Switzerland Tanzania Tanzania Trinidad & Tobago	Thies Singapore Bratislava Johannesburg Pretoria Juba Colombo Khartoum Geneva Dar es Salaam Tanzania Other Port of Spain Tunis	L Jun-2015 Jun-2012 L U Oct-2013 L Oct-2013 Aug-2014 Mar-2013 May-2014 L May-2013 May-2013 May-2013	116         1152         999         91         91         116         113         132         175         118         118         118         142         96	121 (1)         121 (1)         147         96         94         142         119         128         167         112         137         92	Oct-2016           Oct-2018           Jun-2016           Aug-2016           Sep-2016           Sep-2016           Aug-2018           Apr-2018           Apr-2016           Apr-2016           Apr-2016           Apr-2016           Apr-2016           Jup-2016           Jup-2016	0.002286 0.002286 0.963715 1.471416 0.096245 0.096245 0.025822 0.009127 0.204436 1.374290 0.000618 0.000618 0.198205 0.610141	Franc (C.F.A.) Franc (C.F.A.) Dollar (Singapore) Euro Rand Rand Pound (South Sudan) Pound (South Sudan) Pound (Sudan) Franc (Switzerland) Franc (Switzerland) Shilling (Tanzania) Shilling (Tanzania) Dollar (Trinidad and Tobago)
Senegal Singapore Slovakia South Africa South Africa South Africa South Sudan Sri Lanka Sudan Switzerland Tanzania Tanzania Tanzania Tinidad & Tobago	Thies Singapore Bratislava Johannesburg Pretoria Juba Colombo Khartoum Geneva Dar es Salaam Tanzania Other Port of Spain Tunis Kampala	L Jun-2015 Jun-2012 L Oct-2013 L Oct-2013 Aug-2014 Mar-2013 L May-2014 L May-2014 May-2014 Sep-2012	116         1152         99         91         91         116         113         132         175         118         1142         96         106	121 (1) 121 (1) 147 96 94 94 142 119 128 167 112 112 137 92 101 (a)	Oct-2016           Oct-2016           Jun-2016           Aug-2016           Sep-2016           Sep-2016           Aug-2016           Aug-2016           Aug-2016           Apr-2016           Apr-2016           Apr-2016           Apr-2016           Apr-2016           Apr-2016           May-2016           May-2016           Jul-2016           May-2016	0.002286 0.002286 0.963715 1.471416 0.096245 0.096245 0.025822 0.009127 0.204436 1.374290 0.000618 0.000618 0.000618 0.198205 0.610141	Franc (C.F.A.)         Franc (C.F.A.)         Dollar (Singapore)         Euro         Rand         Rand         Pound (South Sudan)         Rupee (Sri Lanka)         Pound (Sudan)         Franc (Switzerland)         Shilling (Tanzania)         Dollar (Trinidad and Tobago)         Dinar (Tunisia)         Shilling
Senegal Singapore Slovakia South Africa South Africa South Sudan Sri Lanka Sidan Sidan Switzerland Tanzania Tanzania Tinidad & Tobago Tunisia Uganda	Thies Singapore Bratislava Johannesburg Pretoria Juba Colombo Khartoum Geneva Dar es Salaam Tanzania Other Port of Spain Tunis Kampala Kyiv	L Jun-2015 Jun-2012 L Oct-2013 L Oct-2013 Aug-2014 Mar-2013 May-2014 L May-2014 Sep-2012 Aug-2014	116         1152         99         91         91         116         113         132         175         118         118         142         96         106         107	121 (1)         121 (1)         147         96         94         142         119         128         167         112         137         92         101 (a)         111	Oct-2016           Oct-2016           Jun-2016           Aug-2016           Sep-2016           Sep-2016           Aug-2016           Aug-2016           Aug-2016           Aug-2016           Aug-2016           Apr-2016           Apr-2016           Apr-2016           Apr-2016           Apr-2016           May-2016           Jul-2016           Aug-2016	0.002286 0.002286 0.963715 1.471416 0.096245 0.096245 0.025822 0.009127 0.204436 1.374290 0.000618 0.000618 0.000618 0.198205 0.610141 0.000389 0.054157	Franc (C.F.A.)         Franc (C.F.A.)         Dollar (Singapore)         Euro         Rand         Rand         Pound (South Sudan)         Pound (South Sudan)         Pound (Suth Sudan)         Pound (Suthan)         Shilling (Tanzania)         Shilling (Tanzania)         Dollar (Trinidad and Tobago)         Dinar (Tunisia)         Shilling (Tanzania)
Senegal Singapore Slovakia South Africa South Africa South Sudan South Sudan Sri Lanka Sudan Switzerland Tanzania Tanzania Tanzania Trinidad & Tobago Tunisia Uganda Ukraine	Thies Singapore Bratislava Johannesburg Pretoria Juba Colombo Khartoum Geneva Geneva Dar es Salaam Tanzania Other Port of Spain Tunis Kampala Kyiv Cheltenham	L Jun-2015 Jun-2012 L Oct-2013 L Oct-2013 Aug-2014 Mar-2013 May-2014 L May-2013 May-2014 Sep-2012 Aug-2014 Sep-2015	116         1152         99         91         91         116         113         132         175         118         142         96         106         107         126	121 (1)         121 (1)         147         96         94         142         119         128         167         112         137         92         101 (a)         111         120	Oct-2016           Oct-2016           Jun-2016           Aug-2016           Sep-2016           Sep-2016           Aug-2016           Aug-2016           Apr-2016           Apr-2016           Apr-2016           Apr-2016           Apr-2016           Apr-2016           Apr-2016           Apr-2016           Aug-2016           Aug-2016           Aug-2016           Aug-2016           Aug-2016	0.002286         0.002286         0.963715         1.471416         0.096245         0.096245         0.009127         0.204436         1.374290         0.000618         0.198205         0.610141         0.000389         0.054157         1.748168	Franc (C.F.A.)         Franc (C.F.A.)         Dollar (Singapore)         Euro         Rand         Rand         Pound (South Sudan)         Pound (South Sudan)         Pound (Suth Sudan)         Pound (Suthana)         Franc (Switzerland)         Shilling (Tanzania)         Dollar (Trinidad and Tobago)         Dinar (Tunisia)         Shilling         Hryvna (Ukraine)         Pinyuna (Ukraine)
Senegal Singapore Slovakia South Africa South Africa South Sudan South Sudan Sir Lanka Sudan Switzerland Tanzania Tanzania Tanzania Tinidad & Tobago Tinidad & Tobago Ukraine Ukraine	Thies         Singapore         Bratislava         Johannesburg         Johannesburg         Pretoria         Juba         Colombo         Khartoum         Geneva         Dar es Salaam         Tanzania Other         Port of Spain         Tunis         Kampala         Kyiv         Denver	L Jun-2015 Jun-2012 L U Oct-2013 L Oct-2013 L Oct-2013 Aug-2014 Mar-2013 May-2014 L May-2013 May-2014 Sep-2012 Aug-2014 Sep-2015 Sep-2015 Sep-2013	116         1152         99         91         91         116         113         132         175         118         142         96         106         107         126         123	121 (1)         121 (1)         121 (1)         147         96         94         142         119         128         167         112         137         92         101 (a)         111         120         119	Oct-2016           Oct-2018           Jun-2016           Aug-2016           Sep-2016           Sep-2016           Aug-2016           Aug-2016           Apr-2016           Apr-2016           Apr-2016           Jul-2016           May-2016           Jul-2016           Aug-2016           Aug-2016           Aug-2016           Aug-2016           Aug-2016           Aug-2016           Aug-2016	0.002286         0.002286         0.963715         1.471416         0.096245         0.096245         0.009127         0.204436         1.374290         0.000618         0.198205         0.610141         0.000389         0.054157         1.748168         1.331131	Franc (C.F.A.) Franc (C.F.A.) Dollar (Singapore) Euro Rand Rand Pound (South Sudan) Pound (South Sudan) Pound (Sudan) Pound (Sudan) Franc (Switzerland) Franc (Switzerland) Shilling (Tanzania) Dollar (Trinidad and Tobago) Dinar (Tunisia) Dollar (Tunisia) Finlling Hnyvna (Ukraine) Pound (United Kingdom) Dollar (USA)
Senegal Singapore Slovakia South Africa South Africa South Africa South Africa South Africa Suth	Thies         Singapore         Bratislava         Johannesburg         Pretoria         Juba         Colombo         Khartoum         Geneva         Dar es Salaam         Tanzania Other         Port of Spain         Tunis         Kampala         Kyiv         Chettenham         Denver         Houston	L Jun-2015 Jun-2012 L Oct-2013 L Oct-2013 Aug-2014 Mar-2013 May-2014 L May-2014 Sep-2012 Aug-2014 Sep-2012 Sep-2015 Sep-2013 Jun-2013	116         152         99         91         91         116         113         132         175         118         142         96         106         107         126         123	121 (1)         121 (1)         147         96         94         94         142         119         128         167         112         137         92         101 (a)         111         120         119         119         111         120         119         119         111         120         119         119         119         119         119	Oct-2016           Oct-2018           Jun-2018           Aug-2016           Sep-2016           Sep-2016           Aug-2016           Aug-2016           Aug-2016           Aug-2016           Aug-2016           Aug-2016           Apr-2016           Apr-2016           May-2016           Jul-2016           Aug-2016	0.002286           0.002286           0.963715           1.471416           0.096245           0.096245           0.0025822           0.009127           0.204436           1.374290           0.000618           0.000618           0.000618           0.000618           0.000618           0.000618           0.000618           0.000618           1.374290           0.610141           0.000389           0.054157           1.748168           1.331131           1.349275	Franc (C.F.A.)         Franc (C.F.A.)         Dollar (Singapore)         Euro         Rand         Rand         Pound (South Sudan)         Rupee (Sri Lanka)         Pound (Suth Sudan)         Franc (Switzerland)         Shilling (Tanzania)         Dollar (Trinidad and Tobago)         Dinar (Tunisia)         Shilling         Hayvna (Ukraine)         Pound (United Kingdom)         Dollar (USA)
Senegal Singapore Slovakia South Africa South Africa South Sudan South Sudan Sir Lanka Sudan Switzerland Tanzania Tanzania Tanzania Tinidad & Tobago Tunisia Uganda Ukraine Ukraine United Kingdom United States of America	Thies         Singapore         Bratislava         Johannesburg         Pretoria         Juba         Colombo         Khartoum         Geneva         Dar es Salaam         Tanzania Other         Port of Spain         Tunis         Kampala         Kyiv         Cheltenham         Denver         Houston         New York City	L Jun-2015 Jun-2012 L Oct-2013 L Oct-2013 L Oct-2013 Aug-2014 Mar-2013 May-2014 L May-2014 Sep-2012 Aug-2014 Sep-2012 Sep-2015 Sep-2013 Jun-2013 Jun-2013	116         1152         99         91         91         116         113         132         175         118         1142         96         106         107         126         123         123         146	121 (1)         121 (1)         147         96         94         142         119         128         167         112         137         92         101 (a)         111         120         119         119         1211         137         92         101 (a)         111         120         119         119         119         1142	Oct-2016           Oct-2016           Jun-2016           Aug-2016           Sep-2016           Sep-2016           Aug-2016           Aug-2016           Aug-2016           Aug-2016           Aug-2016           Apr-2016           Apr-2016           Apr-2016           Aug-2016	0.002286           0.002286           0.963715           1.471416           0.096245           0.096245           0.009127           0.204436           1.374290           0.000618           0.000618           0.198205           0.610141           0.000389           0.054157           1.331131           1.349275           1.307494	Franc (C.F.A.)         Franc (C.F.A.)         Dollar (Singapore)         Euro         Rand         Rand         Pound (South Sudan)         Pound (South Sudan)         Pound (South Sudan)         Pound (Suth Sudan)         Pound (Suth Sudan)         Pound (Suth Sudan)         Pound (Suth Sudan)         Pound (Suthana)         Shilling (Tanzania)         Shilling (Tanzania)         Dollar (Tinidad and Tobago)         Dinar (Tunisia)         Shilling         Hryvna (Ukraine)         Pound (United Kingdom)         Dollar (USA)         Dollar (USA)
Senegal Singapore Silovakia South Africa South Africa South Africa South Sudan Siri Lanka Sudan Switzerland Switzerland Tanzania Tanzania Tanzania Tanzania Tanzania Tanzania Tunisia Guited States of America United States of America United States of America	Thies         Singapore         Singapore         Bratislava         Johannesburg         Johannesburg         Pretoria         Juba         Colombo         Khartoum         Geneva         Dar es Salaam         Tanzania Other         Port of Spain         Tunis         Kampala         Kyiv         Denver         Houston         New York City         Raleigh         Stratford, Conn.	L Jun-2015 Jun-2012 Jun-2012 L Oct-2013 L Oct-2013 L Oct-2013 Aug-2014 May-2014 May-2014 L May-2013 May-2014 Sep-2015 Sep-2015 Sep-2015 Sep-2015 Sep-2015 Jun-2013 Nov-2009 Nov-2009	116         1152         99         91         91         116         113         132         175         118         142         96         106         107         126         123         123         146         133         130	121 (1)         121 (1)         121 (1)         147         96         94         142         119         128         167         112         137         92         101 (a)         111         120         119         120         119         122         121         122         121         122         121         122         123         124         125         126	Oct-2016           Oct-2018           Jun-2016           Aug-2016           Sep-2016           Sep-2016           Aug-2016           Aug-2016           Aug-2016           Apr-2016           Apr-2016           Apr-2016           Apr-2016           Aug-2016	0.002286           0.002286           0.963715           1.471416           0.096245           0.096245           0.0096245           0.009127           0.204436           1.374290           0.000618           0.198205           0.610141           0.00054157           1.3748168           1.331131           1.349275           1.307494           1.349275	Franc (C.F.A.)         Franc (C.F.A.)         Dollar (Singapore)         Euro         Rand         Pound (South Sudan)         Rupee (Sri Lanka)         Pound (South Sudan)         Pound (Sudan)         Franc (Switzerland)         Shilling (Tanzania)         Dollar (Trinidad and Tobago)         Dinar (Tunisia)         Shilling         Hoyvna (Ukraine)         Poular (USA)         Dollar (USA)         Dollar (USA)         Dollar (USA)
Senegal Singapore Slovakia South Africa South Africa South Africa South Africa South Africa Suth Sudan Sri Lanka Sudan Switzerland Sudan Switzerland Switzerland Sudan Switzerland Sudan S	Thies         Singapore         Bratislava         Johannesburg         Pretoria         Juba         Colombo         Khartoum         Geneva         Dar es Salaam         Tanzania Other         Port of Spain         Tunis         Kampala         Kyiv         Chettenham         Denver         Houston         New York City         Raleigh         Stratford, Conn.         Washington D.C.	L Jun-2015 Jun-2012 L Jun-2013 L Oct-2013 L Oct-2013 Aug-2014 Mar-2013 May-2014 L May-2014 Sep-2012 Aug-2014 Sep-2012 Sep-2012 Sep-2013 Jun-2013 Jun-2013 Nov-2012 Nov-2009 Nov-2009	116         152         99         91         91         116         113         132         175         118         142         96         106         107         126         123         146         133         130         137	121 (1)         121 (1)         121 (1)         147         96         94         142         119         128         167         112         113         92         101 (a)         111         120         119         119         121         122         137         92         101 (a)         111         120         119         121         125         126         128         129         121         122         123         124         125         126         128	Oct-2016           Oct-2016           Jun-2016           Aug-2016           Sep-2016           Sep-2016           Aug-2016           Aug-2016           Aug-2016           Aug-2016           Aug-2016           Aug-2016           Apr-2016           Apr-2016           May-2016           Jul-2016           Aug-2016	0.002286           0.002286           0.963715           1.471416           0.096245           0.096245           0.009127           0.204436           1.374290           0.000618           0.000618           0.000618           0.000618           0.000618           1.374290           1.349205           1.331131           1.349275           1.307494           1.349275           1.307494           1.349275	Franc (C.F.A.)         Franc (C.F.A.)         Dollar (Singapore)         Euro         Rand         Rand         Pound (South Sudan)         Rupee (Sri Lanka)         Pound (Suth Sudan)         Pound (Suth Sudan)         Shilling (Tanzania)         Shilling (Tanzania)         Dollar (Trinidad and Tobago)         Dinar (Tunisia)         Shilling (Tanzania)         Dollar (Ukraine)         Dollar (USA)
Senegal Singapore Slovakia South Africa South Africa South Africa South Sudan South Sudan Sil Lanka Sudan Switzerland Tanzania Tanzania Tanzania Tanzania Tanzania Carrinidad & Tobago Tunisia Unitad & Tobago Tunisia Unisa Unisa Unisa Unisa Unitad States of America United States of America	Thies         Singapore         Singapore         Bratislava         Johannesburg         Pretoria         Juba         Colombo         Khartoum         Geneva         Dar es Salaam         Tanzania Other         Port of Spain         Kkirtoum         Cheltenham         Denver         Houston         New York City         Raleigh         Stratford, Conn.         Washington D.C.         Hanoi	L Jun-2015 Jun-2012 Jun-2013 U Oct-2013 L Oct-2013 Aug-2014 May-2014 May-2014 Sep-2012 Aug-2014 Sep-2012 Sep-2013 Jun-2013 Jun-2013 Nov-2012 Nov-2009 Nov-2009 Nov-2012	116         1152         99         91         91         116         113         132         175         118         142         96         106         107         126         123         146         133         130         137         129	121 (1)         121 (1)         147         96         94         142         119         128         167         112         137         92         101 (a)         119         120         119         122,         119         120,         119,         120,         119,         120,         121,         122,         123,         124,         125,         126,         128,         129,         124,         125,         126,         128,         129,         124,         125,         126,         123,	Oct-2016           Oct-2016           Jun-2016           Aug-2016           Sep-2016           Sep-2016           Aug-2016           Aug-2016           Aug-2016           Aug-2016           Aug-2016           Apr-2016           Apr-2016           Aug-2016           Aug-2016	0.002286         0.002286         0.963715         1.471416         0.096245         0.096245         0.009127         0.204436         1.374290         0.000618         0.000618         0.000618         0.000618         0.000618         1.349205         1.331131         1.349275         1.307494         1.349275         1.307494         1.349275         1.349275	Franc (C.F.A.)         Franc (C.F.A.)         Dollar (Singapore)         Euro         Rand         Rand         Pound (South Sudan)         Pound (South Sudan)         Pound (South Sudan)         Pound (Suth Sudan)         Pound (Sutan)         Shilling (Tanzania)         Dollar (Trinidad and Tobago)         Dinar (Tunisia)         Shilling         Hayvna (Ukraine)         Pound (United Kingdom)         Dollar (USA)         Dollar (USA)         Dollar (USA)         Dollar (USA)         Dollar (USA)         Dollar (USA)
Senegal Singapore Silovakia South Africa South Africa South Africa South Sudan South Sudan Sir Lanka Sudan Switzerland Tanzania Tanzania Tanzania Tanzania Tanzania Tanzania Tanzania Carrinidad & Tobago Tunisia Tunisia Unitad Statogo Carrini United Statogo America United Stat	Thies         Singapore         Singapore         Bratislava         Johannesburg         Pretoria         Juba         Colombo         Khartoum         Geneva         Dar es Salaam         Tanzania Other         Port of Spain         Kampala         Kyiv         Cheltenham         Denver         Houston         New York City         Raleigh         Stratford, Conn.         Washington D.C.         Hanoi         Gaza City	L	116         1152         99         91         91         116         113         132         175         118         142         96         106         107         126         123         142         133         134         135         142         106         107         126         123         142         133         146         133         130         137         129         149	121 (1)         121 (1)         121 (1)         147         96         94         142         119         128         167         112         137         92         101 (a)         111         120         119         121         121         122         137         92         101 (a)         111         120         121         122         137         122         121         122         121         122         121         122         123         124         125         123         124	Oct-2016           Oct-2016           Jun-2016           Aug-2016           Sep-2016           Sep-2016           Aug-2016           Aug-2016           Aug-2016           Apr-2016           Apr-2016           Apr-2016           Apr-2016           Aug-2016           Apr-2016           Apr-2016           Apr-2016           Apr-2016           Apr-2016           Apr-2016           Apr-2016           Apr-2016	0.002286         0.002286         0.963715         1.471416         0.096245         0.096245         0.009127         0.204436         1.374290         0.000618         0.000618         0.000618         0.000618         0.000618         1.374290         0.000618         1.374290         1.349205         0.610141         0.000389         0.054157         1.748168         1.331131         1.349275         1.307494         1.349275         0.00060         0.00060	Franc (C.F.A.)         Franc (C.F.A.)         Dollar (Singapore)         Euro         Rand         Rand         Pound (South Sudan)         Rupee (Sri Lanka)         Pound (Sudan)         Franc (Switzerland)         Shilling (Tanzania)         Dollar (Trinidad and Tobago)         Dinar (Tunisia)         Shilling         Pound (United Kingdom)         Dollar (USA)
Senegal Singapore Silovakia South Africa South Africa South Africa South Africa South Sudan Siri Lanka Sudan Switzerland Switzerland Tanzania Tanza	Thies         Singapore         Singapore         Bratislava         Johannesburg         Pretoria         Juba         Colombo         Khartoum         Geneva         Dar es Salaam         Tanzania Other         Port of Spain         Tunis         Kampala         Kyiv         Denver         Houston         New York City         Raleigh         Stratford, Conn.         Washington D.C.         Hanoi         Gaza City         Ramellah	L	116         1152         99         91         91         116         113         132         175         118         142         96         106         107         128         123         142         133         134         125         126         127         128         149	121 (1)         121 (1)         147         96         94         142         119         128         167         112         137         92         101 (a)         111         120         119         122,         119         120,         119         122,         123,         124,         125,         126,         128,         123,         142,         142,         142,         142,         142,         142,         142,         142,         142,         142,         142,	Oct-2016           Oct-2018           Jun-2016           Jun-2016           Sep-2016           Sep-2016           Sep-2016           Aug-2016           Apr-2016           Apr-2016           Apr-2016           Apr-2016           Apr-2016           Apr-2016           Apr-2016           Aug-2016           Aug-2016           Aug-2016           Aug-2016           Aug-2016           Aug-2016           Aug-2016           Aug-2016           Apr-2016	0.002286           0.002286           0.963715           1.471416           0.096245           0.096245           0.00127           0.204436           1.374290           0.000618           0.000618           0.198205           0.610141           0.0005157           1.348168           1.331131           1.349275           1.307494           1.349275           0.000600           0.349102	Franc (C.F.A.)         Franc (C.F.A.)         Dollar (Singapore)         Euro         Rand         Rand         Pound (South Sudan)         Pound (United Kingdom)         Pollar (USA)         P
Senegal Singapore Slovakia South Africa South Africa South Africa South Sudan South Sudan Sir Lanka Sudan Switzerland Tanzania Tanzania Tanzania Tanzania Tanzania Tanzania Tanzania Carret Switzerland Tunisda & Tobago Tunisda Switzerland Tunisda Tunisda Tunisda Subago Tunisda Subago Tunisda Subago Tunisda Subago Tunisda Subago Sub	Thies         Singapore         Singapore         Bratislava         Johannesburg         Pretoria         Juba         Colombo         Khartoum         Geneva         Dar es Salaam         Tanzania Other         Port of Spain         Kampala         Kyiv         Cheltenham         Denver         Houston         New York City         Raleigh         Stratford, Conn.         Washington D.C.         Hanoi         Gaza City	L	116         1152         99         91         91         116         113         132         175         118         142         96         106         107         126         123         142         133         134         135         142         106         107         126         123         142         133         146         133         130         137         129         149	121 (1)         121 (1)         121 (1)         147         96         94         142         119         128         167         112         137         92         101 (a)         111         120         119         121         121         122         137         92         101 (a)         111         120         121         122         137         122         121         122         121         122         121         122         123         124         125         123         124	Oct-2016           Oct-2016           Jun-2016           Aug-2016           Sep-2016           Sep-2016           Aug-2016           Aug-2016           Aug-2016           Apr-2016           Apr-2016           Apr-2016           Apr-2016           Aug-2016           Apr-2016           Apr-2016           Apr-2016           Apr-2016           Apr-2016           Apr-2016           Apr-2016           Apr-2016	0.002286         0.002286         0.963715         1.471416         0.096245         0.096245         0.009127         0.204436         1.374290         0.000618         0.000618         0.000618         0.000618         0.000618         1.374290         0.000618         1.374290         1.349205         0.610141         0.000389         0.054157         1.748168         1.331131         1.349275         1.307494         1.349275         0.00060         0.00060	Franc (C.F.A.)         Franc (C.F.A.)         Dollar (Singapore)         Euro         Rand         Pound (South Sudan)         Rupee (Sri Lanka)         Pound (South Sudan)         Pound (Sudan)         Pound (Sudan)         Shilling (Tanzania)         Dollar (Trinidad and Tobago         Dinar (Tunisia)         Shilling         Pound (Uhreine)         Pound (Uhreine)         Dollar (USA)

(1) Post Index has been updated or is new this month.
(2) Previously released Post Index has been revised.
L Where no Survey Date is shown, the Post Index is linked to another Post Index where a survey has been carried out.
(a) - Based on U.S. Department of State surveys; does not include access to duty-free purchases.