Canadian Foreign Post Indexes

February 2018



Statistics Statistique Canada Canada

Canada

How to obtain more information

For information about this product or the wide range of services and data available from Statistics Canada, visit our website, www.statcan.gc.ca.

You can also contact us by

email at STATCAN.infostats-infostats.STATCAN@canada.ca

telephone, from Monday to Friday, 8:30 a.m. to 4:30 p.m., at the following numbers:

 Statistical Information Service National telecommunications device for the hearing impaired Fax line 	1-800-263-1136 1-800-363-7629 1-514-283-9350
Depository Services Program	

- Inquiries line
- Fax line

D

1-800-635-7943 1-800-565-7757

Standards of service to the public

Statistics Canada is committed to serving its clients in a prompt, reliable and courteous manner. To this end, Statistics Canada has developed standards of service that its employees observe. To obtain a copy of these service standards, please contact Statistics Canada toll-free at 1-800-263-1136. The service standards are also published on www.statcan.gc.ca under "Contact us" > "Standards of service to the public."

Note of appreciation

Canada owes the success of its statistical system to a long-standing partnership between Statistics Canada, the citizens of Canada, its businesses, governments and other institutions. Accurate and timely statistical information could not be produced without their continued co-operation and goodwill.

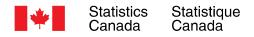
Published by authority of the Minister responsible for Statistics Canada

© Her Majesty the Queen in Right of Canada as represented by the Minister of Industry, 2018

All rights reserved. Use of this publication is governed by the Statistics Canada Open Licence Agreement.

An HTML version is also available.

Cette publication est aussi disponible en français.



Canadian Foreign Post Indexes February 2018

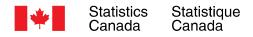
These indexes are calculated to establish and adjust the Post Living Allowance (PLA) paid to Canadian government employees serving outside Canada. They are comparative measurements that numerically express the difference between the retail prices of a representative basket of goods and services at a foreign location with prices for a similar basket of goods and services in Ottawa.

Monthly release notes (www.statcan.gc.ca/pub/62-013-x/2018002/notes-avis-eng.htm)

Four separate groupings of indexes are provided, each among them reflecting the specific terms and conditions of service for the members of one of the following categories of personnel:

- persons serving under the terms and conditions of the Foreign Service Directives (FSDs) (www.statcan.gc.ca/pub/62-013-x/2018002/fsd-dse-eng.htm);
- persons working under the provisions of the Technical Assistance Handbook (TAH) (www.statcan.gc.ca/pub/62-013-x/2018002/cida-acdi-eng.htm);
- Canadian Forces (www.statcan.gc.ca/pub/62-013-x/2018002/cf-fc-eng.htm) members serving outside the country either under the terms and conditions of the Military Foreign Service Instructions (MFSIs) or the Foreign Service Directives (FSDs);
- persons working in the Private Sector (www.statcan.gc.ca/pub/62-013-x/2018002/ngo-ong-eng.htm).

The Guide to the Post Index (www.statcan.gc.ca/pub/62f0072g/62f0072g2010001-eng.htm), which was revised in June 2010, remains available.



Monthly release notes

February 2018

This is to advise you of the renewed validity of Post Indexes calculated for the purpose of the Post Living Allowance applicable to Canadian Government expatriate personnel or persons under contract. All users must consult with Statistics Canada to ensure that the appropriate index is used.

The Guide to the Post Index (www.statcan.gc.ca/pub/62f0072g/62f0072g2010001-eng.htm) , which was revised in June 2010, remains available.

The analysis of Post Index surveys has been completed for the following locations. The results incorporate the analysis of prices and costs for goods and services purchased in the local economy or from import sources at the time these surveys were carried out, as well as adjustments to the indexes as indicated by our continuing monthly reviews.

Table 1

Completed Post Index Surveys

Country	Military Code	Location	Survey Date
Austria		Vienna	October 2017
Austria	AU02	Vienna	October 2017
Guyana		Georgetown	October 2017
Jordan		Amman	September 2017
Jordan	JO01	Amman	September 2017
Jordan	OP95	Amman	September 2017
Switzerland		Bern	October 2017
Switzerland		Geneva	October 2017
not applica	ible		

A new Post Index was requested for the following location and is now published.

Table 2

New Post Ir	ndex
-------------	------

Country	Post	Military Code	Requested by	Post Index	Date
Sweden	Stockholm	SW02	Department of National Defence	138	July 2017 – January 2018

The Department of National Defence requested that the following Index be discontinued.

Table 3

Discontinued Index

Country	Mission City	Table	DND Code	
Guatemala	Guatemala City	Canadian Forces	GU01	

Other Post Index adjustments are indicated on the basis of our continuing monthly reviews. These adjustments are predicated on shifts in the current values of the respective currencies used at the posts relative to the Canadian dollar. They also take into account comparative rates of change in consumer prices at these posts and in Ottawa since the last surveys were carried out.



Foreign Service Directives Post Indexes

(Ottawa = 100)


Post indexes in bold were updated or are new in February 2018.

Country	Post	Survey date	Previous index	Current index	Effective date	Exchange rate CAN\$	Currency
Afghanistan	Kabul			100	Sep-2003	0.029245	Afghani
Algeria	Algiers	Dec-2014	111	107	Aug-2017	0.011950	Dinar (Algeria)
Argentina	Buenos Aires	Feb-2015	129	120	Aug-2017	0.077775	Peso (Argentina)
Australia	Canberra	Apr-2017	129	130	Sep-2017	1.018004	Dollar (Australia)
Australia	Canberra	Apr-2017	134	135 (f)	Sep-2017	1.018004	Dollar (Australia)
Australia	Sydney	Apr-2017	132	134	Sep-2017	1.018004	Dollar (Australia)
Australia	Sydney	Apr-2017	137	141 (f)	Sep-2017	1.018004	Dollar (Australia)
Austria	Vienna	Oct-2017	133	132 (1)	Feb-2018	1.546281	Euro
Bangladesh	Dhaka	Nov-2013	125	129 (d)	Dec-2017	0.016273	Taka
Barbados	Bridgetown	Feb-2015	131	136	Dec-2017	0.644463	Dollar (Barbados)
Belgium	Brussels	Aug-2015	129	134	Jan-2018	1.541645	Euro
Belgium	Brussels	Aug-2015	136	141 (d)	Jan-2018	1.541645	Euro
Benin	Cotonou	L	99	103 (a)	Jul-2017	0.002313	Franc (C.F.A.)
Bolivia	La Paz	Jul-2011	130	124 (a)	Aug-2017	0.187867	Boliviano
Brazil	Brasilia	Mar-2015	134	129	Jul-2017	0.412245	Real
Brazil	Rio de Janeiro	L	135	130	Jul-2017	0.412245	Real
Brazil	Sao Paulo	Mar-2015	135	130	Jul-2017	0.412245	Real
Brunei Darussalam	Bandar Seri Begawan	May-2012	105	109 (a)	Dec-2017	0.957218	Dollar (Brunei)
Burkina Faso	Ouagadougou	Mar-2013	113	117	Jun-2017	0.002299	Franc (C.F.A.)
Burma (Myanmar)	Yangon	Dec-2015	70	73 (a)	Dec-2017	0.000961	Kyat
Cambodia	Phnom Penh	Feb-2016	104	98 (a)	Aug-2017	0.000316	Riel
Cameroon	Yaoundé	Jul-2015	122	118	Jan-2017	0.002185	Franc (C.F.A.)
Chile	Santiago	Feb-2015	111	115	Nov-2017	0.002048	Peso (Chile)
China	Beijing	Jan-2015	120	125 (1)	Feb-2018	0.197151	Yuan Renminbi
China	Chongqing	Jan-2015	114	119 (1)	Feb-2018	0.197151	Yuan Renminbi
China	Guangzhou	Mar-2015	125	130 (1)	Feb-2018	0.197151	Yuan Renminbi
China	Hong Kong	Jan-2015	158	149	Aug-2017	0.165877	Dollar (Hong Kong)
China	Shanghai	Jan-2015	127	131 (1)	Feb-2018	0.197151	Yuan Renminbi
Colombia	Bogotá	Aug-2017	98	102	Nov-2017	0.000439	Peso (Colombia)
Congo, Democratic Republic of	Kinshasa	Apr-2013	166	175	Nov-2017	0.000813	Franc (Congo)
Costa Rica	San José	Aug-2015	119	124	Dec-2017	0.002311	Colon (Costa Rica)
Côte d'Ivoire	Abidjan	Oct-2015	121	125	Jun-2017	0.002299	Franc (C.F.A.)
Croatia	Zagreb	Jun-2016	86	89 (a)	Nov-2017	0.207799	Kuna
Cuba	Havana	Apr-2014	127	123	Apr-2016	1.457217	Convertible Peso (Cuba)
Czech Republic	Prague	Nov-2012	110	114	Dec-2017	0.060833	Koruna (Czech Rep.)
Denmark	Copenhagen	Aug-2017	146	143	Nov-2017	0.204165	Krone (Denmark)
Dominican Republic	Santo Domingo	Oct-2013	111	108	Sep-2017	0.027137	Peso (Dominican Rep.)
Ecuador	Quito	Apr-2016	131	122 (a)	Aug-2017	1.295346	Dollar (USA)
Egypt	Cairo	Aug-2015	92	96	Dec-2017	0.073820	Pound (Egypt)
El Salvador	San Salvador	Nov-2016	110	95 (a)	Sep-2017	1.286317	Dollar (USA)
Ethiopia	Addis Ababa	Apr-2013	124	117	Dec-2017	0.048524	Birr
Finland	Helsinki	Aug-2017	133	139	Dec-2017	1.528337	Euro
France	Lyon	L	130	139 (f)	Oct-2017	1.491627	Euro

France	Davia	A == 0047	400	400	0-+ 0047	4 404607	E.m.
-	Paris	Apr-2017	130	133	Oct-2017	1.491627	Euro
France	Paris	Apr-2017	137	146 (d)	Oct-2017	1.491627	Euro
France	Paris	Apr-2017	137	146 (f)	Oct-2017	1.491627	Euro
Germany	Berlin	Aug-2015	114	119	Jun-2017	1.532341	Euro
Germany	Düsseldorf	L	122	127	Jun-2017	1.532341	Euro
Germany	Munich	L	120	125	Jun-2017	1.532341	Euro
Ghana	Accra	Oct-2015	115	110	Aug-2017	0.299119	Cedi
Greece	Athens	Nov-2014	112	118	Jun-2017	1.532341	Euro
Guatemala	Guatemala City	Aug-2017	137	114	Jan-2018	0.177882	Quetzal
Guyana	Georgetown	Oct-2017	119	112 (1)	Feb-2018	0.005899	Dollar (Guyana)
Haiti	Port-au-Prince	Sep-2013	134	138	Apr-2017	0.021024	Gourde
Honduras	Tegucigalpa	Apr-2017	94	109	Aug-2017	0.055121	Lempira
Hungary	Budapest	Nov-2014	116	112	Apr-2016	0.004823	Forint
Iceland	Reykjavik	Jan-2015	119	123 (a)	Dec-2017	0.012464	Krona (Iceland)
India	Bangalore	Jan-2014	119	115	Aug-2017	0.020101	Rupee (India)
India	Chandigarh	L	122	118	Aug-2017	0.020101	Rupee (India)
	-						
India	Mumbai	Jan-2014	120	116	Aug-2017	0.020101	Rupee (India)
India	New Delhi	Oct-2013	122	118	Aug-2017	0.020101	Rupee (India)
India	New Delhi	Oct-2013	124	120 (f)	Aug-2017	0.020101	Rupee (India)
Indonesia	Jakarta	Aug-2015	117	113	Oct-2017	0.000094	Rupiah
Iraq	Baghdad			100	Aug-2004	0.000824	Dinar (Iraq)
Ireland	Dublin	May-2016	110	115	Jun-2017	1.532341	Euro
Israel	Tel Aviv	Apr-2017	130	124	Sep-2017	0.359306	Shekel (Israel)
Italy	Rome	Sep-2012	121	127	Jun-2017	1.532341	Euro
Italy	Rome	Sep-2012	128	134 (f)	Jun-2017	1.532341	Euro
Jamaica	Kingston	Jun-2015	117	113	Aug-2017	0.010120	Dollar (Jamaica)
Japan	Nagoya	Sep-2014	162	156	Aug-2017	0.011516	Yen
Japan	Tokyo	Sep-2014	162	156	Aug-2017	0.011516	Yen
Jordan	Amman	Sep-2017					
		3ep-2017	124	124 (1)	Feb-2018	1.791312	Dinar (Jordan)
Kazakhstan	Astana	Oct-2014	124	124 (1) 107	Feb-2018 Oct-2017	1.791312 0.003720	Dinar (Jordan) Tenge
	Astana Nairobi	Oct-2014			Oct-2017		
Kenya	Nairobi	Oct-2014 May-2014	113 133	107 127	Oct-2017 Aug-2017	0.003720 0.012491	Tenge Shilling (Kenya)
Kenya Korea, South	Nairobi Seoul	Oct-2014 May-2014 Sep-2014	113 133 136	107 127 140	Oct-2017 Aug-2017 Dec-2017	0.003720 0.012491 0.001182	Tenge Shilling (Kenya) Won
Kenya Korea, South Korea, South	Nairobi Seoul Seoul	Oct-2014 May-2014 Sep-2014 L	113 133 136 122	107 127 140 115 (e)	Oct-2017 Aug-2017 Dec-2017 Aug-2017	0.003720 0.012491 0.001182 0.001143	Tenge Shilling (Kenya) Won Won
Kenya Korea, South Korea, South Kuwait	Nairobi Seoul Seoul Kuwait	Oct-2014 May-2014 Sep-2014 L Oct-2015	113 133 136 122 121	107 127 140 115 (e) 116	Oct-2017 Aug-2017 Dec-2017 Aug-2017 Aug-2017	0.003720 0.012491 0.001182 0.001143 4.277894	Tenge Shilling (Kenya) Won Dinar (Kuwait)
Kenya Korea, South Korea, South Kuwait Laos	Nairobi Seoul Seoul Kuwait Vientiane	Oct-2014 May-2014 Sep-2014 L Oct-2015 Jan-2016	113 133 136 122 121 105	107 127 140 115 (e) 116 99 (a)	Oct-2017 Aug-2017 Dec-2017 Aug-2017 Aug-2017 Aug-2017	0.003720 0.012491 0.001182 0.001143 4.277894 0.000157	Tenge Shilling (Kenya) Won Won Dinar (Kuwait) Kip
Kenya Korea, South Korea, South Kuwait Laos Latvia	Nairobi Seoul Seoul Kuwait Vientiane Riga	Oct-2014 May-2014 Sep-2014 L Oct-2015 Jan-2016 May-2014	113 133 136 122 121 105 98	107 127 140 115 (e) 116 99 (a) 101 (a)	Oct-2017 Aug-2017 Dec-2017 Aug-2017 Aug-2017 Aug-2017	0.003720 0.012491 0.001182 0.001143 4.277894 0.000157 1.532341	Tenge Shilling (Kenya) Won Won Dinar (Kuwait) Kip Euro
Kenya Korea, South Korea, South Kuwait Laos Latvia Lebanon	Nairobi Seoul Seoul Kuwait Vientiane Riga Beirut	Oct-2014 May-2014 Sep-2014 L Oct-2015 Jan-2016 May-2014 Feb-2015	113 133 136 122 121 105 98 125	107 127 140 115 (e) 116 99 (a) 101 (a) 121	Oct-2017 Aug-2017 Dec-2017 Aug-2017 Aug-2017 Aug-2017 Jun-2017 Sep-2017	0.003720 0.012491 0.001182 0.001143 4.277894 0.000157 1.532341 0.000858	Tenge Shilling (Kenya) Won Dinar (Kuwait) Kip Euro Pound (Lebanon)
Kenya Korea, South Korea, South Kuwait Laos Latvia Lebanon Libya	Nairobi Seoul Seoul Kuwait Vientiane Riga Beirut	Oct-2014 May-2014 Sep-2014 L Oct-2015 Jan-2016 May-2014 Feb-2015 Oct-2008	113 133 136 122 121 105 98 125 128	107 127 140 115 (e) 116 99 (a) 101 (a) 121 124	Oct-2017 Aug-2017 Dec-2017 Aug-2017 Aug-2017 Aug-2017 Jun-2017 Sep-2017 Aug-2017	0.003720 0.012491 0.001182 0.001143 4.277894 0.000157 1.532341 0.000858 0.928564	Tenge Shilling (Kenya) Won Dinar (Kuwait) Kip Euro Pound (Lebanon) Dinar (Libya)
Kenya Korea, South Korea, South Kuwait Laos Latvia Lebanon	Nairobi Seoul Seoul Kuwait Vientiane Riga Beirut	Oct-2014 May-2014 Sep-2014 L Oct-2015 Jan-2016 May-2014 Feb-2015	113 133 136 122 121 105 98 125	107 127 140 115 (e) 116 99 (a) 101 (a) 121	Oct-2017 Aug-2017 Dec-2017 Aug-2017 Aug-2017 Aug-2017 Jun-2017 Sep-2017	0.003720 0.012491 0.001182 0.001143 4.277894 0.000157 1.532341 0.000858	Tenge Shilling (Kenya) Won Won Dinar (Kuwait) Kip Euro Pound (Lebanon) Dinar (Libya) Euro
Kenya Korea, South Korea, South Kuwait Laos Latvia Lebanon Libya	Nairobi Seoul Seoul Kuwait Vientiane Riga Beirut	Oct-2014 May-2014 Sep-2014 L Oct-2015 Jan-2016 May-2014 Feb-2015 Oct-2008	113 133 136 122 121 105 98 125 128	107 127 140 115 (e) 116 99 (a) 101 (a) 121 124	Oct-2017 Aug-2017 Dec-2017 Aug-2017 Aug-2017 Aug-2017 Jun-2017 Sep-2017 Aug-2017	0.003720 0.012491 0.001182 0.001143 4.277894 0.000157 1.532341 0.000858 0.928564	Tenge Shilling (Kenya) Won Dinar (Kuwait) Kip Euro Pound (Lebanon) Dinar (Libya)
Kenya Korea, South Korea, South Kuwait Laos Latvia Lebanon Libya Libya	Nairobi Seoul Seoul Kuwait Vientiane Riga Beirut Tripoli Vilnius	Oct-2014 May-2014 Sep-2014 L Oct-2015 Jan-2016 May-2014 Feb-2015 Oct-2008 Feb-2015	113 133 136 122 121 105 98 125 128 79	107 127 140 115 (e) 116 99 (a) 101 (a) 121 124 83 (a)	Oct-2017 Aug-2017 Aug-2017 Aug-2017 Aug-2017 Jun-2017 Sep-2017 Aug-2017	0.003720 0.012491 0.001182 0.001143 4.277894 0.000157 1.532341 0.000858 0.928564 1.532341	Tenge Shilling (Kenya) Won Won Dinar (Kuwait) Kip Euro Pound (Lebanon) Dinar (Libya) Euro
Kenya Korea, South Korea, South Lavia Laos Latvia Lebanon Libya Lithuania Malaysia	Nairobi Seoul Seoul Kuwait Vientiane Riga Beirut Tripoli Vilnius Kuala Lumpur	Oct-2014 May-2014 Sep-2014 L Oct-2015 Jan-2016 May-2014 Feb-2015 Oct-2008 Feb-2015 May-2014	113 133 136 122 121 105 98 125 128 79 102	107 127 140 115 (e) 116 99 (a) 101 (a) 121 124 83 (a) 105 (1)	Oct-2017 Aug-2017 Dec-2017 Aug-2017 Aug-2017 Jun-2017 Sep-2017 Aug-2017 Jun-2017 Feb-2018	0.003720 0.012491 0.001182 0.001143 4.277894 0.000157 1.532341 0.000858 0.928564 1.532341 0.320605	Tenge Shilling (Kenya) Won Won Dinar (Kuwait) Kip Euro Pound (Lebanon) Dinar (Libya) Euro Ringgit (Malaysia)
Kenya Korea, South Korea, South Kuwait Laos Latvia Latvia Lebanon Libya Libya Lithuania Malaysia Mali	Nairobi Seoul Seoul Kuwait Vientiane Riga Riga Beirut Dipidi Vilnius Kuala Lumpur Bamako	Oct-2014 May-2014 Sep-2014 L Oct-2015 Jan-2016 May-2014 Feb-2015 Oct-2008 Feb-2015 May-2014 Jan-2015	113 133 136 122 121 105 98 125 128 79 102 110	107 127 140 115 (e) 116 99 (a) 101 (a) 121 124 83 (a) 105 (1) 114	Oct-2017 Aug-2017 Dec-2017 Aug-2017 Aug-2017 Jun-2017 Sep-2017 Jun-2017 Jun-2017 Feb-2018 Sep-2017	0.003720 0.012491 0.001182 0.001143 4.277894 0.000157 1.532341 0.000858 0.928564 1.532341 0.320605 0.002291	Tenge Shilling (Kenya) Won Won Dinar (Kuwait) Kip Euro Pound (Lebanon) Dinar (Libya) Euro Ringgit (Malaysia) Franc (C.F.A.)
Kenya Korea, South Korea, South Kuwait Laos Latvia Latvia Lebanon Libya Lithuania Malaysia Mali Mexico	Nairobi Seoul Seoul Kuwait Vientiane Riga Riga Beirut Tripoli Vilnius Kuala Lumpur Bamako Guadajara	Oct-2014 May-2014 Sep-2014 L Oct-2015 Jan-2016 May-2014 Feb-2015 Oct-2008 Feb-2015 Jan-2015 Jan-2015 L	 113 133 136 122 121 105 98 125 128 79 102 110 98 	107 127 140 115 (e) 116 99 (a) 101 (a) 121 124 83 (a) 105 (1) 114 94	Oct-2017 Aug-2017 Dec-2017 Aug-2017 Aug-2017 Jun-2017 Sep-2017 Jun-2017 Jun-2017 Sep-2017 Jun-2017 Gct-2017 Oct-2017	0.003720 0.012491 0.001182 0.001143 4.277894 0.000157 1.532341 0.00858 0.928564 1.532341 0.320605 0.002291 0.070266	Tenge Shilling (Kenya) Won Uwon Dinar (Kuwait) Kip Euro Pound (Lebanon) Dinar (Libya) Euro Ringgit (Malaysia) Franc (C.F.A.) Peso (Mexico)
Kenya Korea, South Korea, South Kuwait Laos Latvia Latvia Latvia Libya Libya Libya Malaysia Mala Mexico	Nairobi Seoul Seoul Kuwait Vientiane Riga Beirut Beirut Tripoli Vilnius Kuala Lumpur Bamako Guadalajara	Oct-2014 May-2014 Sep-2014 L Oct-2015 Jan-2016 May-2014 Feb-2015 Oct-2008 Feb-2015 May-2014 Jan-2015 Jan-2015 Jan-2015 Jun-2015	 113 133 136 122 121 105 98 125 128 79 102 110 98 98 98 	107 127 140 115 (e) 116 99 (a) 101 (a) 121 124 83 (a) 105 (1) 114 94	Oct-2017 Aug-2017 Dec-2017 Aug-2017 Aug-2017 Jun-2017 Jun-2017 Jun-2017 Jun-2017 Gep-2017 Jun-2017 Jun-2017 Geb-2018 Sep-2017 Oct-2017	0.003720 0.012491 0.001182 0.001143 4.277894 0.000157 1.532341 0.000858 0.928564 1.532341 0.320605 0.002291 0.070266 0.070266	Tenge Shilling (Kenya) Won Uinar (Kuwait) Kip Euro Pound (Lebanon) Dinar (Libya) Euro Ringgit (Malaysia) Franc (C.F.A.) Peso (Mexico)
Kenya Korea, South Korea, South Kuwait Laos Latvia Latvia Latvia Libya Libya Libya Malaysia Malaysia Mali Mexico	Nairobi Seoul Seoul Kuwait Vientiane Riga Beirut Beirut Tripoli Vilnius Kuala Lumpur Bamako Guadalajara Mexico City	Oct-2014 May-2014 Sep-2014 L Oct-2015 Jan-2016 May-2014 Feb-2015 Oct-2008 Feb-2015 Jan-2015 Jan-2015 L Jul-2015 L	 113 133 136 122 121 105 98 125 128 79 102 110 98 98 98 98 	107 127 140 115 (e) 116 99 (a) 101 (a) 121 124 83 (a) 105 (1) 114 94 94	Oct-2017 Aug-2017 Dec-2017 Aug-2017 Aug-2017 Jun-2017 Sep-2017 Jun-2017 Geb-2018 Sep-2017 Oct-2017 Oct-2017	0.003720 0.012491 0.001182 0.001143 4.277894 0.000157 1.532341 0.000858 0.928564 1.532341 0.320605 0.002291 0.070266 0.070266	Tenge Shilling (Kenya) Won Won Dinar (Kuwait) Kip Euro Pound (Lebanon) Dinar (Libya) Euro Ringgit (Malaysia) Franc (C.F.A.) Peso (Mexico) Peso (Mexico)
Kenya Korea, South Korea, South Kuwait Laos Laos Latvia Latvia Lebanon Libya Libya Lithuania Malaysia Malaysia Malaysia Malaysia Mali Mexico Mexico	Nairobi Seoul Seoul Kuwait Vientiane Riga Riga Beirut Beirut Vilnius Kuala Lumpur Bamako Guadalajara Guadalajara Monterrey	Oct-2014 May-2014 Sep-2014 L Oct-2015 Jan-2016 May-2014 Feb-2015 Oct-2008 Feb-2015 Jan-2015 Jan-2015 Jan-2015 Jan-2015 L Jul-2015 L Jul-2015 L Jul-2015 L Jul-2015 L Jul-2015 L Apr-2014	 113 133 136 122 121 105 98 125 128 79 102 110 98 98 98 98 93 	107 127 140 115 (e) 116 99 (a) 101 (a) 121 124 83 (a) 124 83 (a) 105 (1) 114 94 94 94 94 94 96 (a)	Oct-2017 Aug-2017 Aug-2017 Aug-2017 Aug-2017 Jun-2017 Jun-2017 Jun-2017 Gep-2017 Jun-2017 Gep-2017 Gep-2017 Oct-2017 Oct-2017 Oct-2017 Dec-2017	0.003720 0.012491 0.001182 0.001143 4.277894 0.000157 1.532341 0.000858 0.928564 1.532341 0.320605 0.002291 0.070266 0.070266 0.070266 0.070266	Tenge Shilling (Kenya) Won Won Dinar (Kuwait) Kip Euro Pound (Lebanon) Dinar (Libya) Euro Ringgit (Malaysia) Franc (C.F.A.) Peso (Mexico) Peso (Mexico) Peso (Mexico)
Kenya Korea, South Korea, South Kuwait Laos Latvia Latvia Latvia Libya Libya Libya Libya Malaysia Malaysia Malaysia Malaysia Makico Mexico Mexico	Nairobi Seoul Seoul Kuwait Vientiane Riga Beirut Beirut Vilnius Kuala Lumpur Bamako Guadalajara Guadalajara Mexico City Ulaanbaatar	Oct-2014 May-2014 Sep-2014 L Oct-2015 Jan-2016 May-2014 Feb-2015 Oct-2008 Feb-2015 Jan-2015 Jan-2015 Jan-2015 L Jul-2015 L Jul-2015 L Feb-2015 L Per-2014 Feb-2012	 113 133 136 122 121 105 98 125 128 79 102 110 98 98 98 98 98 93 116 	107 127 140 115 (e) 116 99 (a) 101 (a) 121 124 83 (a) 105 (1) 114 94 94 94 94 94 94 94	Oct-2017 Aug-2017 Dec-2017 Aug-2017 Aug-2017 Aug-2017 Jun-2017 Sep-2017 Jun-2017 Get-2017 Oct-2017 Oct-2017 Oct-2017 Oct-2017 Oct-2017 Sep-2016	0.003720 0.012491 0.001182 0.001143 4.277894 0.000157 1.532341 0.00858 0.928564 1.532341 0.320605 0.002291 0.070266 0.070266 0.070266 0.070266 0.070266	Tenge Shilling (Kenya) Won Uwon Dinar (Kuwait) Kip Euro Pound (Lebanon) Dinar (Libya) Euro Ringgit (Malaysia) Franc (C.F.A.) Peso (Mexico) Peso (Mexico) Peso (Mexico) Tugrik Dinham (Morocco)
Kenya Korea, South Korea, South Kuwait Laos Latvia Latvia Latvia Libya Libya Libya Libya Malaysia Mangolia	Nairobi Seoul Seoul Kuwait Vientiane Riga Beirut Beirut Vilnius Kuala Lumpur Bamako Guadalajara Guadalajara Mexico City Monterrey Ulaanbaatar Rabat	Oct-2014 May-2014 Sep-2014 Sep-2014 Jan-2015 Jan-2016 May-2014 Feb-2015 Oct-2008 Feb-2015 Jan-2015 Jan-2015 Jul-2015 L Jul-2015 L Apr-2014 Feb-2015 L Apr-2014 Feb-2012 Aug-2017	 113 133 136 122 121 105 98 125 128 79 102 110 98 98 98 93 116 108 	107 127 140 115 (e) 116 99 (a) 101 (a) 121 124 83 (a) 124 83 (a) 105 (1) 114 94 94 94 94 94 94 94 94 94	Oct-2017 Aug-2017 Aug-2017 Aug-2017 Aug-2017 Jun-2017 Jun-2017 Jun-2017 Gep-2017 Oct-2017 Oct-2017 Oct-2017 Oct-2017 Oct-2017 Sep-2016 Oct-2017	0.003720 0.012491 0.001182 0.001143 4.277894 0.000157 1.532341 0.000858 0.928564 1.532341 0.320605 0.002291 0.070266 0.07026	Tenge Shilling (Kenya) Won Won Dinar (Kuwait) Kip Euro Pound (Lebanon) Dinar (Libya) Euro Ringgit (Malaysia) Franc (C.F.A.) Peso (Mexico) Peso (Mexico) Peso (Mexico) Tugrik Dirham (Morocco)
Kenya Korea, South Korea, South Kuwait Laos Lavia Labanon Libya Lithuania Malaysia Makico Mexico Morgolia Morocco Mozambique Netherlands, The New Zealand	Nairobi Seoul Seoul Kuwait Vientiane Riga Beirut Beirut Vilnius Kuala Lumpur Bamako Guadalajara Guadalajara Guadalajara Ulaanbaatar Ulaanbaatar Rabat Fabat	Oct-2014 May-2014 Sep-2014 L Oct-2015 Jan-2016 May-2014 Feb-2015 Oct-2008 Feb-2015 Jan-2015 Jan-2015 Jan-2015 Jan-2015 L Jul-2015 L Apr-2014 Feb-2012 Apr-2014 Feb-2015 L Oct-2015 L Participant	 113 133 136 122 121 105 98 125 128 79 102 110 98 98 98 93 116 108 113 130 	107 127 140 115 (e) 116 99 (a) 101 (a) 121 124 83 (a) 124 83 (a) 124 83 (a) 124 83 (a) 124 83 (a) 124 83 (a) 114 94 94 94 94 94 94 94 94 94 94 94 94 94	Oct-2017 Aug-2017 Aug-2017 Aug-2017 Aug-2017 Jun-2017 Sep-2017 Jun-2017 Gct-2017 Oct-2017 Oct-2017 Oct-2017 Sep-2016 Feb-2018 Jun-2017 Oct-2017	0.003720 0.012491 0.001182 0.001143 4.277894 0.000157 1.532341 0.000858 0.928564 1.532341 0.320605 0.002291 0.070266 0.000531 0.140838 0.021532	Tenge Shilling (Kenya) Won Uinar (Kuwait) Kip Euro Pound (Lebanon) Dinar (Libya) Euro Ringgit (Malaysia) Franc (C.F.A.) Peso (Mexico) Peso (Mexico) Peso (Mexico) Companya (Mexico) Peso (Mexico) Peso (Mexico) Peso (Mexico) Companya (Mexico) Peso (Mexico) Peso (Mexico) Peso (Mexico) Peso (Mexico) Peso (Mexico) Peso (Mexico) Companya (Mexico) Peso (Mexi
Kenya Korea, South Korea, South Kuwait Laos Latvia Labanon Libya Libya Malaysia Malaysia Mexico Mongolia Morocco Morashique Netherlands, The New Zealand	Nairobi Seoul Seoul Seoul Seoul Seoul Suvait Vientiane Riga Beirut Beirut Vinius Kuala Lumpur Bamako Guadalajara Guadalajara (Manterrey Ulaanbaatar Rabat Maputo The Hague Seoul Seo	Oct-2014 May-2014 Sep-2014 Jan-2015 Jan-2016 May-2014 Feb-2015 Oct-2008 Feb-2015 Jan-2016 Jan-2015 Jan-2015 Jan-2015 Jan-2015 L Jul-2015 L Apr-2014 Feb-2012 Apr-2014 Feb-2012 Aug-2017 Oct-2015	 113 133 136 122 121 105 98 125 128 79 102 110 98 98 98 98 98 98 98 116 108 113 130 130 130 	107 127 140 115 (e) 116 99 (a) 101 (a) 121 124 83 (a) 105 (1) 114 94 94 94 94 94 94 94 94 94 94 94 91 110 110 110 110 110 110	Oct-2017 Aug-2017 Aug-2017 Aug-2017 Aug-2017 Jun-2017 Sep-2017 Jun-2017 Get-2017 Oct-2017 Oct-2017 Oct-2017 Sep-2016 Feb-2018 Jun-2017 Oct-2017 Oct-2017	0.003720 0.012491 0.001182 0.001143 4.277894 0.000157 1.532341 0.00858 0.928564 1.532341 0.320605 0.002291 0.070266 0.000531 0.140838 0.021532 1.532341 0.908487 0.908487 0.908487 0.908487 0.908487 0.908487 0.90988 0.9098487 0.90988 0.	Tenge Shilling (Kenya) Won Dinar (Kuwait) Kip Euro Pound (Lebanon) Dinar (Libya) Euro Ringgit (Malaysia) Franc (C.F.A.) Peso (Mexico) Peso (Mexico) Peso (Mexico) Peso (Mexico) Peso (Mexico) Pinham (Morocco) Metical Euro Dollar (New Zealand)
Kenya Korea, South Korea, South Kuwait Luos Laos Latvia Labanon Libya Libuania Malaysia Makico Mexico Mongolia Morocco Motherlands, The New Zealand New Zealand	Nairobi Seoul Seoul Kuwait Ciuntiane Riga Beirut Beirut Ciuntiane	Oct-2014 May-2014 Sep-2014 Sep-2014 Jan-2015 Jan-2016 May-2014 Feb-2015 Oct-2008 Feb-2015 Jan-2015 Jan-2015 Jan-2015 L Jul-2015 L Apr-2014 Feb-2015 L Apr-2014 Oct-2015 L Apr-2014 Apr-2017 Apr-2017	 113 133 136 122 121 105 98 125 128 79 102 110 98 98 98 98 93 116 108 113 130 134 	107 127 140 115 (e) 116 99 (a) 101 (a) 121 124 83 (a) 124 83 (a) 124 94 94 94 94 94 94 94 94 94 94 94 94 94	Oct-2017 Aug-2017 Aug-2017 Aug-2017 Aug-2017 Jun-2017 Sep-2017 Aug-2017 Oct-2017 Oct-2017 Oct-2017 Oct-2017 Sep-2017 Oct-2017	0.003720 0.012491 0.001182 0.001143 4.277894 0.000157 1.532341 0.00858 0.928564 1.532341 0.320605 0.070266 0.07026 0.070266 0.07026 0	Tenge Shilling (Kenya) Won Uwn Dinar (Kuwait) Kip Euro Pound (Lebanon) Dinar (Libya) Euro Ringgit (Malaysia) Franc (C.F.A.) Peso (Mexico) Peso (Mexico) Peso (Mexico) Peso (Mexico) Collar (New Zealand) Dollar (New Zealand) Dollar (New Zealand)
Kenya Korea, South Korea, South Korea, South Kuwait Lubanon Labanon Libya Malaysia Malaysia Mexico Mongolia Morocco Motherlands, The New Zealand New Zealand New Zealand New Zealand	Nairobi Seoul Seoul Seoul Seoul Seoul Suvait Vientiane Riga Beirut Beirut Vilnius Vilnius Cuala lampur Guadalajara Guadalajara Mexico City Ilaanbaatar City Rabat Cuala lamput Cualandatar City Cualandatar City Cualandatar City Cualandatar City Cualandatar City City Cualandatar City City City City City City City City	Oct-2014 May-2014 Sep-2014 Sep-2014 Jan-2015 Jan-2016 May-2014 Feb-2015 Oct-2008 Feb-2015 Jan-2016 Jan-2017 Jan-2015 L Jul-2015 L Apr-2014 Feb-2015 Oct-2015 Aug-2017 Oct-2017 Apr-2017 Feb-2017	 113 133 136 122 121 105 98 125 128 79 102 110 98 98 98 98 98 98 93 116 108 113 130 134 88 	107 127 140 115 (e) 116 99 (a) 101 (a) 121 124 83 (a) 124 83 (a) 124 83 (a) 125 114 94 94 94 94 94 94 94 94 94 94 94 94 94	Oct-2017 Aug-2017 Aug-2017 Aug-2017 Aug-2017 Aug-2017 Jun-2017 Sep-2017 Jun-2017 Gct-2017 Oct-2017 Oct-2017 Sep-2017 Oct-2017	0.003720 0.012491 0.001182 0.001143 4.277894 0.000157 1.532341 0.000858 0.928564 1.532341 0.320605 0.002291 0.070266 0.000531 0.00055	Tenge Shilling (Kenya) Won Uinar (Kuwait) Kip Euro Pound (Lebanon) Dinar (Libya) Euro Ringgit (Malaysia) Franc (C.F.A.) Peso (Mexico) Peso (Mexico) Peso (Mexico) Peso (Mexico) Collar (Mex Zealand) Dollar (New Zealand) Dollar (New Zealand) Dollar (New Zealand)
Kenya Korea, South Korea, South Kuwait Laos Lavia Labanon Libya Libya Malaysia Malaysia Mexico Mongolia Morocco Netherlands, The New Zealand New Zealand Nicaragua Nicaragua Nicaragua Nicaragua	Nairobi Seoul Seoul Seoul Seoul Seoul Suvait Vientiane Riga Beirut Beirut Sulat Sulat Sulat Sulatalajara Guadalajara Guadalajara Guadalajara Idanbaatar Claanbaatar Claanbaatar Sulat Sula	Oct-2014 May-2014 Sep-2014 Sep-2014 Jan-2015 Jan-2016 May-2014 Feb-2015 Oct-2008 Feb-2015 Jan-2016 Jan-2015 Jan-2015 Jan-2015 Jan-2015 L Jul-2015 L Got-2014 Feb-2012 Apr-2014 Feb-2015 L Apr-2017 Apr-2017 Feb-2017 Apr-2017 Feb-2017 Apr-2017	 113 133 136 122 121 105 98 125 128 79 102 110 98 98 93 116 108 113 130 134 88 114 	107 127 140 115 (e) 116 99 (a) 101 (a) 121 133 (a) 105 (1) 114 94 96 (a) 110 1110 112 121 132 94 95 (a) 110 116 125 129 (f) 95 (a) 107	Oct-2017 Aug-2017 Aug-2017 Aug-2017 Aug-2017 Aug-2017 Jun-2017 Sep-2017 Jun-2017 Gct-2017 Oct-2017	0.003720 0.012491 0.001182 0.001143 4.277894 0.000157 1.532341 0.000858 0.928564 1.532341 0.320605 0.002291 0.070266 0.000531 0.00055 0.00	Tenge Shilling (Kenya) Won Uinar (Kuwait) Kip Euro Pound (Lebanon) Dinar (Libya) Euro Ringgit (Malaysia) Franc (C.F.A.) Peso (Mexico) Peso (Mexico) Peso (Mexico) Peso (Mexico) Peso (Mexico) Peso (Mexico) Cordoba, New Dollar (New Zealand) Dollar (New Zealand) Dollar (New Zealand)
Kenya Korea, South Korea, South Kuwait Laos Latvia Labanon Libya Libya Malaysia Mala Mexico Mongolia Morocco Morabique Netherlands, The New Zealand Nicaragua Nigeria Nigeria	Nairobi Seoul Seoul Seoul Seoul Seoul Suvait Cuintiane Riga Beirut Beirut Cuintias C	Oct-2014 May-2014 Sep-2014 Sep-2014 Jan-2015 Jan-2016 May-2014 Feb-2015 Oct-2008 Feb-2015 Jan-2016 Jan-2015 Jan-2015 Jan-2015 Jan-2015 Jan-2015 L Jul-2015 Apr-2014 Feb-2012 Oct-2015 Apr-2017 Apr-2017 Feb-2017 Apr-2017 Feb-2017 Oct-2015 I Apr-2017 Sep-2017 Apr-2017 Apr-2017 Apr-2017 Sep-2012 Apr-2017	 113 133 136 122 121 105 98 125 128 79 102 110 98 98 98 98 98 98 98 93 116 108 113 130 130 134 88 114 107 	107 127 140 115 (e) 116 99 (a) 101 (a) 121 124 83 (a) 123 133 (a) 105 (1) 114 94 94 94 94 94 94 94 94 94 94 94 94 94	Oct-2017 Aug-2017 Aug-2017 Aug-2017 Aug-2017 Aug-2017 Jun-2017 Sep-2017 Jun-2017 Feb-2018 Oct-2017 Jun-2017 Oct-2017 Jul-2017 Jul-2017	0.003720 0.012491 0.001182 0.001143 4.277894 0.000157 1.532341 0.00858 0.928564 1.532341 0.320605 0.070266 0.000531 0.140838 0.021532 1.532341 0.908487 0.9098487 0.908	Tenge Shilling (Kenya) Won Uwn Dinar (Kuwait) Kip Euro Pound (Lebanon) Dinar (Libya) Euro Ringgit (Malaysia) Franc (C.F.A.) Peso (Mexico) Peso (Mexico) Polo (Mexico) Polo (Mexico) Dollar (New Zealand) Dollar (New Zealand) Dollar (New Zealand) Dollar (New Zealand) Dollar (New Zealand) Cordoba, New
Kenya Korea, South Korea, South Kuwait Laos Latvia Labanon Libya Lithuania Malaysia Malaysia Mexico Mongolia Morocco Netherlands, The New Zealand New Zealand Nicaragua Nicaragua Nicaragua	Nairobi Seoul Seoul Seoul Seoul Seoul Suvait Vientiane Riga Beirut Beirut Sulat Sulat Sulat Sulatalajara Guadalajara Guadalajara Guadalajara Idanbaatar Claanbaatar Claanbaatar Sulat Sula	Oct-2014 May-2014 Sep-2014 Sep-2014 Jan-2015 Jan-2016 May-2014 Feb-2015 Oct-2008 Feb-2015 Jan-2016 Jan-2015 Jan-2015 Jan-2015 Jan-2015 L Jul-2015 L Got-2014 Feb-2012 Apr-2014 Feb-2015 L Apr-2017 Apr-2017 Feb-2017 Apr-2017 Feb-2017 Apr-2017	 113 133 136 122 121 105 98 125 128 79 102 110 98 98 93 116 108 113 130 134 88 114 	107 127 140 115 (e) 116 99 (a) 101 (a) 121 133 (a) 105 (1) 114 94 96 (a) 110 1110 112 121 132 94 95 (a) 110 116 125 129 (f) 95 (a) 107	Oct-2017 Aug-2017 Aug-2017 Aug-2017 Aug-2017 Aug-2017 Jun-2017 Sep-2017 Jun-2017 Gct-2017 Oct-2017	0.003720 0.012491 0.001182 0.001143 4.277894 0.000157 1.532341 0.000858 0.928564 1.532341 0.320605 0.002291 0.070266 0.000531 0.00055 0.00	Tenge Shilling (Kenya) Won Won Dinar (Kuwait) Kip Euro Pound (Lebanon) Dinar (Libya) Euro Ringgit (Malaysia) Franc (C.F.A.) Peso (Mexico) Peso (Mexico) Peso (Mexico) Peso (Mexico) Peso (Mexico) Peso (Mexico) Cordoba, New Dollar (New Zealand) Dollar (New Zealand) Dollar (New Zealand)

		1	1	1	1		
Panama	Panama City	Aug-2017	119	115	Dec-2017	1.301816	Balboa
Peru	Lima	Feb-2015	126	119	Aug-2017	0.402546	Nuevo Sol
Philippines	Manila	May-2017	104	105	Oct-2017	0.024497	Peso (Philippines)
Poland	Warsaw	Sep-2017	106	109	Jan-2018	0.366256	Zloty
Portugal	Lisbon	Aug-2017	125	126	Dec-2017	1.528337	Euro
Qatar	Doha	Mar-2014	117	112	Aug-2017	0.352475	Riyal (Qatar)
Romania	Bucharest	Nov-2014	98	94	Jan-2017	0.317505	Leu
Russia	Moscow	Jan-2015	148	141	Aug-2017	0.021908	Rouble (Russia)
Rwanda	Kigali	May-2015	114	109 (a) (1)	Feb-2018	0.001483	Franc (Rwanda)
Saudi Arabia	Riyadh	Jan-2014	129	122	Aug-2017	0.345426	Riyal (Saudi Arabia)
Senegal	Dakar	Jan-2015	116	121	Nov-2017	0.002336	Franc (C.F.A.)
Serbia	Belgrade	Jun-2015	107	111	Nov-2017	0.012744	Dinar (Serbia)
Singapore	Singapore	Jun-2015	147	142	Jun-2016	0.963715	Dollar (Singapore)
Singapore	Singapore	Jun-2015	152	147 (f)	Jun-2016	0.963715	Dollar (Singapore)
Slovakia	Bratislava	Jul-2016	96	96 (a)	Jun-2017	1.532341	Euro
South Africa	Johannesburg	L	102	107 (1)	Feb-2018	0.103856	Rand
	-						
South Africa	Johannesburg	L	103	108 (f) (1)	Feb-2018	0.103856	Rand
South Africa	Pretoria	Apr-2017	102	107 (1)	Feb-2018	0.103856	Rand
South Sudan	Juba	May-2011	116	120	Nov-2017	0.010761	Pound (South Sudan)
Spain	Barcelona	L	122	126	Dec-2017	1.535829	Euro
Spain	Madrid	Aug-2017	122	126	Dec-2017	1.535829	Euro
Sri Lanka	Colombo	May-2016	109	105	Sep-2017	0.008385	Rupee (Sri Lanka)
Sudan	Khartoum	Aug-2014	127	119 (1)	Feb-2018	0.140917	Pound (Sudan)
Sweden	Stockholm	Aug-2017	130	129	Jan-2018	0.155063	Krona (Sweden)
Switzerland	Bern	L	156	152 (1)	Feb-2018	1.318666	Franc (Switzerland)
Switzerland	Geneva	Oct-2017	156	152 (1)	Feb-2018	1.318666	Franc (Switzerland)
Switzerland	Geneva	Oct-2017	161	159 (f) (1)	Feb-2018	1.318666	Franc (Switzerland)
Taiwan	Taipei	Oct-2015	124	119	Aug-2017	0.042603	Dollar (Taiwan)
Tanzania	Dar es Salaam	May-2014	116	110	Aug-2017	0.000580	Shilling (Tanzania)
Thailand	Bangkok	Oct-2015	118	122	Oct-2016	0.038503	Baht
Trinidad & Tobago	Port of Spain	Apr-2017	127	122	Aug-2017	0.193335	Dollar (Trinidad and Tobago)
Tunisia	Tunis	May-2014	90	86	Aug-2017	0.530880	Dinar (Tunisia)
Turkey	Ankara	Dec-2014	108	103	Aug-2017	0.363523	Lira
Turkey	Istanbul	Jan-2015	103	100	Dec-2017	0.334524	Lira
Ukraine							
	Kyiv	Aug-2014	97	94 (1)	Feb-2018	0.045479	Hryvna (Ukraine)
United Arab Emirates	Abu Dhabi	Apr-2016	116	120	Dec-2017	0.354718	Dirham (U.A.E.)
United Arab Emirates	Dubai	Apr-2016	119	123	Dec-2017	0.354718	Dirham (U.A.E.)
United Kingdom	Cheltenham	Sep-2015	118	124 (f) (1)	Feb-2018	1.751107	Pound (United Kingdom)
United Kingdom	London	Oct-2015	122	128 (1)	Feb-2018	1.768275	Pound (United Kingdom)
United Kingdom	London	Oct-2015	124	130 (d) (1)	Feb-2018	1.768275	Pound (United Kingdom)
United States of America	Atlanta	Nov-2012	123	118	Sep-2017	1.286317	Dollar (USA)
United States of America	Boston	Nov-2012	128	123	Aug-2017	1.295346	Dollar (USA)
United States of America	Chicago	Nov-2012	130	125	Aug-2017	1.295346	Dollar (USA)
United States of America	Colorado Springs	Jun-2013	124	118	Aug-2017	1.295346	Dollar (USA)
United States of America	Dallas	Jun-2013	118	113	Aug-2017	1.295346	Dollar (USA)
United States of America	Denver	Sep-2013	121	115	Aug-2017	1.295346	Dollar (USA)
United States of America	Denver	Sep-2013	123	117 (f)	Aug-2017	1.295346	Dollar (USA)
United States of America	Detroit	Jun-2015	118	114	Aug-2017	1.295346	Dollar (USA)
United States of America	Houston	Jun-2013	119	115 (f)	Aug-2017	1.295346	Dollar (USA)
						1.295346	Dollar (USA)
United States of America		Jun-2013	116	113			
United States of America	Houston	Jun-2013	116	113	Aug-2017		
United States of America	Houston Los Angeles	Jun-2013	130	123	Aug-2017	1.295346	Dollar (USA)
United States of America United States of America	Houston Los Angeles Miami	Jun-2013 Nov-2012	130 116	123 121	Aug-2017 Dec-2017	1.295346 1.301816	Dollar (USA) Dollar (USA)
United States of America United States of America United States of America	Houston Los Angeles Miami Minneapolis	Jun-2013 Nov-2012 Jul-2013	130 116 120	123 121 114	Aug-2017 Dec-2017 Aug-2017	1.295346 1.301816 1.295346	Dollar (USA) Dollar (USA) Dollar (USA)
United States of America United States of America United States of America United States of America	Houston Los Angeles Miami Minneapolis New York City	Jun-2013 Nov-2012 Jul-2013 Nov-2012	130 116 120 141	123 121 114 136	Aug-2017 Dec-2017 Aug-2017 Aug-2017	1.295346 1.301816 1.295346 1.295346	Dollar (USA) Dollar (USA) Dollar (USA) Dollar (USA)
United States of America United States of America United States of America	Houston Los Angeles Miami Minneapolis	Jun-2013 Nov-2012 Jul-2013	130 116 120	123 121 114	Aug-2017 Dec-2017 Aug-2017	1.295346 1.301816 1.295346	Dollar (USA) Dollar (USA) Dollar (USA)

United States of America	Raleigh-Durham	Nov-2009	123	119	Sep-2017	1.286317	Dollar (USA)
United States of America	San Diego	Jan-2015	128	122	Aug-2017	1,295346	Dollar (USA)
United States of America	San Francisco	Jun-2013	134	130	Aug-2017	1.295346	Dollar (USA)
United States of America	Seattle	Jun-2013	127	122	Aug-2017	1.295346	Dollar (USA)
United States of America	Washington D.C.	Nov-2012	125	120	Aug-2017	1.295346	Dollar (USA)
United States of America	Washington D.C.	Nov-2012	128	123 (f)	Aug-2017	1.295346	Dollar (USA)
Jruguay	Montevideo	Oct-2013	154	146	Aug-2017	0.045292	Peso (Uruguay)
Vatican City	Vatican	Sep-2012	121	127	Jun-2017	1.532341	Euro
Venezuela	Caracas	Jun-2013	104	115 (1)	Feb-2018	0.000380	Bolivar Fuerte
Vietnam	Hanoi	Apr-2017	119	114	Aug-2017	0.000057	Dong
√ietnam	Ho Chi Minh City	Apr-2017	118	114	Aug-2017	0.000057	Dong
West Bank and Gaza	Ramallah	L	130	124	Sep-2017	0.359306	Shekel (Israel)
Zambia	Lusaka	Jun-2014	98	89 (a)	Nov-2017	0.128420	Kwacha (Zambia)
Zimbabwe	Harare	Jun-2014	120	114	Aug-2017	1.295346	Dollar (USA)
not applicable (1) Post Index has been updated (2) Previously released Post Inde Vhere no Survey Date is show (a) - Based on U.S. Department (b) - Based on U.S. Department (c) - Index for personnel who do (d) - Index for personnel who do (e) - Index for personnel who do (g) - Index for personnel who do (g) - Index for personnel who are (h) - Index for personnel who are (h) - Index for personnel who pur	ex has been revised. <i>m</i> , the Post Index is linke of State surveys; does not not have U.S. military fa- not have access to duty- who have U.S. military fa- not have diplomatic privil provided rations and qu not have retail tax-free p	ot include acces access to duty-fi cility privileges. free gasoline. ucility privileges. eges. arters, a meal a rivileges.	s to duty-free purch ree purchases. Ilowance or a third-	nases.			



Persons Working Under TAH Provisions Post Indexes

All indexes are non-diplomatic

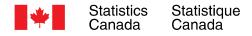
(Ottawa = 100)

Post indexes in bold were updated or are new in February 2018.

Country	Post	Survey date	Previous index	Current index	Effective date	Exchange rate CAN\$	Currency
Afghanistan	Kabul			100	Oct-2005	0.026444	Afghani
Afghanistan	Kandahar			100	Dec-2006	0.022927	Afghani
Bangladesh	Dhaka	Nov-2013	129	134	Dec-2017	0.016273	Taka
Benin	Cotonou	Dec-2012	99	103 (a)	Jul-2017	0.002313	Franc (C.F.A.)
Bolivia	La Paz	Jul-2011	130	124 (a)	Aug-2017	0.187867	Boliviano
Bolivia	Santa Cruz	L	130	124 (a)	Aug-2017	0.187867	Boliviano
Burkina Faso	Ouagadougou	Mar-2013	117	121	Jun-2017	0.002299	Franc (C.F.A.)
China	Beijing	Jan-2015	125	130 (1)	Feb-2018	0.197151	Yuan Renminbi
Colombia	Bogota	Aug-2017	99	106	Nov-2017	0.000439	Peso (Co l ombia)
Congo, Democratic Republic of	Kinshasa	Apr-2013	166	175	Nov-2017	0.000813	Franc (Congo)
Cuba	Havana	Apr-2014	129	124	Apr-2016	1.457217	Convertible Peso (Cuba)
Egypt	Cairo	Aug-2015	92	95	Dec-2017	0.073820	Pound (Egypt)
El Salvador	San Salvador	Nov-2016	110	95 (a)	Sep-2017	1.286317	Dollar (USA)
Ethiopia	Addis Ababa	Apr-2013	129	120	Dec-2017	0.048524	Birr
Ghana	Accra	Oct-2015	115	110	Aug-2017	0.299119	Cedi
Ghana	Tamale	Oct-2015	115	110	Aug-2017	0.299119	Cedi
Guatemala	Guatemala City	Aug-2017	144	120	Jan-2018	0.177882	Quetzal
Haiti	Port-au-Prince	L	134	138	Apr-2017	0.021024	Gourde
Haiti	St. Marc	L	134	138	Apr-2017	0.021024	Gourde
Honduras	Tegucigalpa	Apr-2017	94	111	Aug-2017	0.055121	Lempira
Indonesia	Jakarta	Aug-2015	117	113	Oct-2017	0.000094	Rupiah
Israel	Tel Aviv	Apr-2017	145	138	Sep-2017	0.359306	Shekel (Israel)
Jordan	Amman	Sep-2017	132	127 (1)	Feb-2018	1.791312	Dinar (Jordan)
Kenya	Nairobi	May-2014	134	128	Aug-2017	0.012491	Shilling (Kenya)
Mali	Bamako	Jan-2015	112	116	Sep-2017	0.002291	Franc (C.F.A.)
Morocco	Rabat	Feb-2012	120	114	Sep-2016	0.140838	Dirham (Morocco)
Mozambique	Maputo	L	108	111 (1)	Feb-2018	0.021532	Metical
Mozambique	Vilankulos	L	108	111 (1)	Feb-2018	0.021532	Metical
Nicaragua	Managua	Feb-2017	88	95 (a)	Sep-2017	0.042877	Cordoba, New
Nigeria	Abuja	Oct-2015	114	107	Jul-2017	0.003670	Naira
Nigeria	Bauchi	L	107	100	Jul-2017	0.003670	Naira
Nigeria	Calabar	L	107	100	Jul-2017	0.003670	Naira
Nigeria	Lagos	Jan-2016	107	100	Jul-2017	0.003670	Naira
Pakistan	Lahore	L	108	105	Apr-2016	0.012884	Rupee (Pakistan)
Pakistan	Pakistan Other	Jul-2015	108	105	Apr-2016	0.012884	Rupee (Pakistan)
Panama	Panama City	Aug-2017	120	116	Dec-2017	1.301816	Balboa
Peru	Lima	Feb-2015	126	119	Aug-2017	0.402546	Nuevo Sol
Philippines	Manila	May-2017	107	108	Oct-2017	0.024497	Peso (Philippines)
Senegal	Dakar	Jan-2015	117	122	Nov-2017	0.002336	Franc (C.F.A.)
Senegal	Kolda	L	117	122	Nov-2017	0.002336	Franc (C.F.A.)
Senega	Thies	L	117	122	Nov-2017	0.002336	Franc (C.F.A.)
eenoga							

South Sudan	Juba	L	116	120	Nov-2017	0.010761	Pound (South Sudan)
Sri Lanka	Colombo	May-2016	112	108	Sep-2017	0.008385	Rupee (Sri Lanka)
Sudan	Khartoum	Aug-2014	128	119 (1)	Feb-2018	0.140917	Pound (Sudan)
Tanzania	Dar es Salaam	May-2014	116	110	Aug-2017	0.000580	Shilling (Tanzania)
Tanzania	Tanzania Other	L	116	110	Aug-2017	0.000580	Shilling (Tanzania)
Trinidad & Tobago	Port of Spain	Apr-2017	131	126	Aug-2017	0.193335	Dollar (Trinidad and Tobago)
Tunisia	Tunis	May-2014	92	87	Aug-2017	0.530880	Dinar (Tunisia)
Uganda	Kampala	Sep-2012	101	97 (a)	Aug-2017	0.000361	Shilling
Ukraine	Kyiv	Aug-2014	99	96 (1)	Feb-2018	0.045479	Hryvna (Ukraine)
Vietnam	Hanoi	Apr-2017	120	114	Aug-2017	0.000057	Dong
West Bank and Gaza	Gaza City	L	145	138	Sep-2017	0.359306	Shekel (Israel)
West Bank and Gaza	Ramallah	L	145	138	Sep-2017	0.359306	Shekel (Israel)
Zambia	Lusaka	L	98	89 (a)	Nov-2017	0.128420	Kwacha (Zambia)
Zimbabwe	Harare	Jun-2014	132	125	Aug-2017	1.295346	Dollar (USA)
and an all a shift	1						

... not applicable (1) Post Index has been updated or is new this month. (2) Previously released Post Index has been revised. L Where no Survey Date is shown, the Post Index is linked to another Post Index where a survey has been carried out. (a) - Based on U.S. Department of State surveys; does not include access to duty-free purchases.



Canadian Forces Post Indexes

(Ottawa = 100)

Post indexes in bold were updated or are new in February 2018.

Code	Country	Post	Survey date	Post Index	Effective date	Exchange rate CAN\$	Currency
AA99	World	Assignments (No Post Index)		100	Nov-2006		
AF02	Afghanistan	Kabul		95 (g)	Jul-2003		
AF03	Afghanistan	Kabul	L	100	Jul-2003		
AL01	Algeria	Algiers	Dec-2014	107	Aug-2017	0.011950	Dinar (Algeria)
AR10	United Arab Emirates	Abu Dhabi	Apr-2016	120	Dec-2017	0.354718	Dirham (U.A.E.)
AR11	United Arab Emirates	Abu Dhabi	Apr-2016	100 (g)	Sep-2016	0.360867	Dirham (U.A.E.)
AT01	Australia	Canberra	L	135 (f)	Sep-2017	1.018004	Dollar (Austra l ia)
AT02	Australia	Canberra	L	130	Sep-2017	1.018004	Dollar (Austra l ia)
AT05	Australia	Perth	L	135 (f)	Sep-2017	1.018004	Dollar (Austra l ia)
AT06	Australia	Adelaide	L	135 (f)	Sep-2017	1.018004	Dollar (Austra l ia)
AT07	Australia	Brisbane	Apr-2017	141 (f)	Sep-2017	1.018004	Dollar (Austra l ia)
AT08	Australia	Sydney	L	141	Sep-2017	1.018004	Dollar (Austra l ia)
AT11	Australia	Cabarlah	L	135	Sep-2017	1.018004	Dollar (Austra l ia)
AT12	Australia	Canungra	L	135	Sep-2017	1.018004	Dollar (Austra l ia)
AT99	Australia	Australia Other	Apr-2017	135 (f)	Sep-2017	1.018004	Dollar (Austra l ia)
AU02	Austria	Vienna	Oct-2017	132 (1)	Feb-2018	1.546281	Euro
BA02	Bangladesh	Dhaka	L	129	Dec-2017	0.016273	Taka
BE01	Belgium	Brussels	Aug-2015	131	Jan-2018	1.516750	Euro (DND semi- monthly)
BE03	Belgium	Casteau	Aug-2015	120	Jan-2018	1.516750	Euro (DND semi- monthly)
BE15	Belgium	Brussels	Aug-2015	139 (d)	Jan-2018	1.516750	Euro (DND semi- monthly)
BE16	Belgium	Brussels	Aug-2015	131	Jan-2018	1.516750	Euro (DND semi- monthly)
BE17	Belgium	Brussels	Aug-2015	131	Jan-2018	1.516750	Euro (DND semi- monthly)
BR03	Brazil	Brasilia	Mar-2015	129	Jul-2017	0.412245	Real
BR05	Brazil	Rio de Janeiro	L	130	Jul-2017	0.412245	Real
CE01	Chile	Santiago	Feb-2015	115	Nov-2017	0.002048	Peso (Chile
CE03	Chile	Valparaiso	L	115 (g)	Nov-2017	0.002048	Peso (Chile
CG01	Congo, Democratic Republic of	Kinshasa	Apr-2013	175	Nov-2017	0.000813	Franc (Congo)
CH02	China	Beijing	Jan-2015	125 (1)	Feb-2018	0.197151	Yuan Renminbi
CL01	Colombia	Bogota	Aug-2017	102	Nov-2017	0.000439	Peso (Colombia)

CU01	Cuba	Havana	Apr-2014	123	Apr-2016	1.457217	Convertible Peso (Cuba)
EG02	Egypt	Cairo	Aug-2015	96	Dec-2017	0.073820	Pound (Egypt)
ES02	Estonia	Tartu	Jul-2015	114 (a)	Sep-2017	1.509294	Euro (DND semi- monthly)
ES04	Estonia	Tallin	Jul-2015	114 (a)	Jun-2017	1.532341	Euro
ET02	Ethiopia	Addis Ababa	L	117	Dec-2017	0.048524	Birr
FR02	France	Paris	Apr-2017	143 (d)	Oct-2017	1.475750	Euro (DND semi- monthly)
FR03	France	Paris	Apr-2017	130	Oct-2017	1.475750	Euro (DND semi- monthly)
FR05	France	Toulon	L	126	Oct-2017	1.491627	Euro
FR21	France	Lille	L	126	Oct-2017	1.491627	Euro
FR23	France	Lyon	L	136 (d)	Oct-2017	1.475750	Euro (DND semi- monthly)
FR27	France	Phalsbourg, France	Apr-2017	130	Oct-2017	1.475750	Euro (DND semi- monthly)
FR28	France	Besançon, France	L	124	Oct-2017	1.475750	Euro (DND semi- monthly)
GC01	Greece	Athens	Nov-2014	118	Jun-2017	1.532341	Euro
GE06	Germany	Hamburg	Aug-2015	116 (c)	Jun-2017	1.489500	Euro (DND semi- monthly)
GE13	Germany	Ramstein	Aug-2015	105	Jun-2017	1.489500	Euro (DND semi- monthly)
GE16	Germany	Stuttgart	L	105	Jun-2017	1.489500	Euro (DND semi- monthly)
GE23	Germany	Oberammergau	Aug-2015	105	Jun-2017	1.489500	Euro (DND semi- monthly)
GE24	Germany	Munich	L	122 (c)	Jun-2017	1.489500	Euro (DND semi- monthly)
GE30	Germany	Geilenkirchen	Aug-2015	105	Jun-2017	1.489500	Euro (DND semi- monthly)
GE67	Germany	Bertin	L	119 (c)	Jun-2017	1.489500	Euro
GE69	Germany	Kalkar	Jul-2012	109	Jun-2017	1.489500	Euro (DND semi- monthly)
GE75	Germany	Wiesbaden	L	105	Jun-2017	1.489500	Euro (DND semi- monthly)
GE80	Germany	Wesel	Aug-2015	109	Jun-2017	1.489500	Euro (DND semi- monthly)
GH01	Ghana	Accra	Oct-2015	110	Aug-2017	0.299119	Cedi
GR01	Greenland	Thule		80	Dec-1994	1.340000	Dollar (USA, DND semi- monthly)
HA02	Haiti	Port-au-Prince	Sep-2013	138	Apr-2017	0.021024	Gourde
HA03	Haiti	Haiti	Sep-2013	98 (g)	Jan-2014	0.025177	Gourde
IC01	Iceland	OP REASSURANCE, Keflavik	Jan-2015	99 (g)	Jul-2017	0.013614	Krona (Iceland)
IN02	India	New Delhi	Oct-2013	118	Aug-2017	0.020101	Rupee (India)
I N04	Indonesia	Jakarta	Aug-2015	113 (f)	Oct-2017	0.000094	Rupiah
IN05	India	Wellington	L	120	Aug-2017	0.020101	Rupee (India)
IS02	Israel	Tel Aviv	Apr-2017	124	Sep-2017	0.359306	Shekel (Israel)
IT03	Italy	Rome	Sep-2009	121	Jun-2017 Jun-2017	1.454200	Euro (DND monthly) Euro
	Italy		Sep-2012				
IT05	Italy	Rome	Sep-2009	100 (g)	Mar-2017	1.390932	Euro (DND monthly)

I T09	Italy	Naples	Sep-2012	114	May-2016	1.468286	Euro (DND monthly)
IT13	Italy	Poggio	L	121	Jun-2017	1.454200	Euro (DND monthly)
I T14	Italy	Sigonella	Sep-2012	113	Sep-2017	1.479700	Euro (DND semi- monthly)
JA02	Japan	Токуо	Sep-2014	156 (c)	Aug-2017	0.011516	Yen
JA05	Japan	Tōkyo	Sep-2014	156 (c)	Aug-2017	0.011516	Yen
JM02	Jamaica	Kingston	L	113	Aug-2017	0.010120	Dollar (Jamaica)
JO01	Jordan	Amman	Sep-2017	124 (1)	Feb-2018	1.791312	Dinar (Jordan)
KE01	Kenya	Nairobi	May-2014	127	Aug-2017	0.012491	Shilling (Kenya)
KU01	Kuwait	Kuwait City	Oct-2015	116	Aug-2017	4.277894	Dinar (Kuwait)
LE02	Lebanon	Beirut	Feb-2015	121	Sep-2017	0.000858	Pound (Lebanon)
LT01	Lithuania	Vilnius	L	83 (a)	Jun-2017	1.532341	Euro
LUX1	Luxembourg	Luxembourg City	L	138	Jan-2018	1.516750	Euro (DND semi- monthly)
LV02	Latvia	Riga (unaccompanied with meals)	May-2014	96 (g)	Aug-2017	1.499247	Euro (DND semi- monthly)
LV03	Latvia	Riga (no meals)	May-2014	100 (a)	Aug-2017	1.499247	Euro (DND semi- monthly)
MA03	Mali	Bamako	Jan-2015	116	Sep-2017	0.002291	Franc (C.F.A.)
MA06	Malaysia	Kuala Lumpur, Malaysia	May-2015	105 (1)	Feb-2018	0.320605	Ringgit (Malaysia)
ME01	Mexico	Mexico City	Jul-2015	94	Oct-2017	0.070266	Peso (Mexico)
MO02	Morocco	Rabat	L	110	Sep-2016	0.140838	Dirham (Morocco)
NE01	Netherlands, The	Brunssum	Aug-2015	113	Jun-2017	1.489500	Euro (DND semi- monthly)
NE02	Netherlands, The	The Hague	Oct-2015	116	Jun-2017	1.532341	Euro
NE07	Netherlands, The	Eindhoven	Aug-2015	113	Jun-2017	1.489500	Euro (DND semi- monthly)
NG05	Nigeria	Abuja	Oct-2015	107	Jul-2017	0.003670	Naira
NG06	Nigeria	Lagos	Jan-2016	100	Jul-2017	0.003670	Naira
NR05	Norway	Stavanger	Jul-2012	134	Sep-2016	0.155450	Krone (Norway, DND monthly)
NZ02	New Zealand	Trentham	Apr-2017	129	Oct-2017	0.908487	Dollar (New Zealand)
OP06	Israel	OP JADE, Tiberias/Golan Heights	Apr-2017	110 (g)	Jun-2017	0.382842	Shekel (Israel)
OP13	Congo, Democratic Republic of	OP CROCODILE, Kinshasa	Apr-2013	116 (g)	Jan-2016	0.001519	Franc (Congo)
OP16	Egypt	OP CALUMET, El Gorah	Aug-2015	93 (g)	Jan-2017	0.075107	Pound (Egypt)
OP20	Lebanon	OP JADE, Tyre	Feb-2015	102 (g)	May-2016	0.000872	Pound (Lebanon)
OP23	Afghanistan	OP ADDENDA, Kabul		95 (g)	Aug-2003		
OP31	Congo, Democratic Republic of	OP CROCODILE, Goma	Apr-2013	106 (g)	Mar-2015	0.001399	Franc (Congo)
OP33	Kuwait	OP IMPACT, Kuwait	L	98 (g)	May-2016	4.332320	Dinar (Kuwait)
OP34	Qatar	OP IMPACT, AI Udeid	L	97 (g)	Aug-2014	0.300687	Riya l (Qatar)
OP35	Iraq	OP IMPACT, Baghdad		100	May-2016		
0F35							
OP36	Iraq	OP IMPACT, Erbil	L	100	Aug-2016		
	Iraq Poland	OP IMPACT, Erbil OP REASSURANCE, Drawsko Pomorskie	L Sep-2017	100 97 (g)	Aug-2016 Jan-2018	 0.366256	 Zloty

SW02	Sweden	Stockholm, Sweden	Aug-2017	138 (f) (1)	Feb-2018	0.153650	Krona (SWE, DNE semi- monthly)
SS01	Sudan	Khartoum, accompanied - MSGU	Aug-2014	119 (1)	Feb-2018	0.140917	Pound (Sudan)
SP03	Spain	Madrid	Aug-2017	126	Dec-2017	1.535829	Euro
SL01	Sri Lanka	Colombo	May-2016	105	Sep-2017	0.008385	Rupee (Sri Lanka)
SK04	Korea, South	Taejon	Sep-2014	150 (c)	Dec-2017	0.001182	Won
SK01	Korea, South	Seoul	Sep-2014	117	Aug-2017	0.001143	Won
S I 03	Singapore	Singapore	Jun-2015	142	Jun-2016	0.963715	Dollar (Singapore
SE99	World	Personnel on S. E.		95 (g)	Oct-2000		
SE01	Senegal	Dakar	Jan-2015	121 (c)	Nov-2017	0.002336	Franc (C.F.A.)
SA21	South Africa	Pretoria	Apr-2017	107 (1)	Feb-2018	0.103856	Rand
SA01	Saudi Arabia	Riyadh	Jan-2014	122	Aug-2017	0.345426	Riyal (Saud Arabia)
RU02	Russia	Moscow	Jan-2015	141	Aug-2017	0.021908	Roub l e (Russia)
RO03	Romania	Craiova, Romania	Nov-2014	97 (c)	Dec-2017	0.328200	Leu (DND semi- monthly)
RO02	Romania	Bucharest, Romania	Nov-2014	94	Jan-2017	0.317505	Leu
PL05	Poland	Elblag	Sep-2017	102 (g)	Jan-2018	0.352100	Zloty (DND semi- monthly)
PL04	Poland	Szczecin, Poland	Sep-2017	104	Jan-2018	0.352100	Zloty (DND semi- monthly)
PL03	Poland	Bydgoszcz	Sep-2017	102 (g)	Jan-2018	0.352100	Zloty (DND semi- monthly)
PL02	Poland	Warsaw	Sep-2017	109	Jan-2018	0.366256	(Philippines Zloty
PH01	Philippines	Manila	May-2017	106 (d)	Oct-2017	0.024497	Peso
PE01	Peru	Lima	Feb-2015	119	Aug-2017	0.402546	(Pakistan)
PA02 PA03	Pakistan Pakistan	Islamabad Quetta	Jul-2015 Jul-2015	104	Apr-2016 Apr-2016	0.012884	Rupee (Pakistan) Rupee
2S09	Kuwait	OP SUB HUB, Kuwait City	Oct-2015	98 (g)	May-2016	4.332320	Dinar (Kuwait)
0808	Germany	SUP HUB Köln	Aug-2015	116 (c)	Jun-2017	1.489500	Euro (DND semi- monthly)
OS07	Germany	OP SP HUB Köln (unaccompanied with meals)	Aug-2015	103 (g)	Oct-2016	1.499837	Euro
OPA2	Ukraine	OP UNIFER, Yavoriv	L	94 (g)	Mar-2016	0.054833	Hryvna (Ukraine)
OPA1	Ukraine	OP UNIFER, Kemenets Pololskiy	Aug-2014	94 (g)	Mar-2016	0.054833	Hryvna (Ukraine)
OP99	World	Operations Other	····	100	Feb-2014		
OP96	Djibouti	OP FOUNDATION (unaccompanied)	Feb-2014	101 (g)	Dec-2015	0.007653	(Jordan) Franc (Djibouti)
OP95	Jordan	OP FOUNDATION	Sep-2017	98 (g) (1)	Feb-2018	1.791312	Dinar
OP80 OP91	Qatar	OP FOUNDATION, Doha HMCS OPS	Mar-2014	97 (g) 95	Aug-2014 Mar-2011	0.300687	Riyal (Qatar)
DP76	Kosovo	OP KOBOLD	Feb-2003	98 (g)	Dec-2008	1.575000	Euro (DND semi- monthly)
OP70	Cyprus	OP LION, Cyprus	Sep-2014	96 (g)	Dec-2015	1.452031	Euro
OP67	Sudan	OP SAFARI, Sudan	Aug-2014	100 (g)	Dec-2015	0.205242	Pound (Sudan)
OP54	Bahrain	Bahrain OP FOUNDATION, Bahrain		100 (g)	Jun-2016	3.501575	(Israel) Dinar (Bahrain)
DP53	Israel	OP PROTEUS, Jerusalem	Apr-2017	110 (g)	Jun-2017	0.382842	Shekel

UC08	United States of America	University of Texas (San Antonio), Randolph, Medina, Universal City	Jan-2015	108	Aug-2017	1.287900	Dollar (USA DND semi- monthly)
UC07	United States of America	Fort Hood, Fort Worth, Sheppard, Wichita Falls	L	112	Aug-2017	1.287900	Dollar (USA DND semi- monthly)
UC06	United States of America	Houston, Texas, Johnson Space Center	Jun-2013	114 (c)	Aug-2017	1.287900	Dollar (USA DND semi- monthly)
UC04	United States of America	San Antonio, Texas	Jan-2015	108	Aug-2017	1.287900	Dollar (USA DND semi- monthly)
UC02	United States of America	Cavalier, North Dakota	Jun-2013	113 (c)	Aug-2017	1,287900	Dollar (USA DND semi- monthly)
UC01	United States of America	Fort Bliss, Texas	L	112	Aug-2017	1.287900	Dollar (USA DND semi- monthly)
UB08	United States of America	Fort Huachuca, Arizona	L	117	Aug-2017	1.287900	Dollar (USA DND semi- monthly)
UB06	United States of America	Albuquerque, New Mexico	L	117	Aug-2017	1.287900	Dollar (USA DND semi- monthly)
UB04	United States of America	Buckley (Denver), Colorado	May-2014	117	Aug-2017	1.287900	Dollar (USA DND semi- monthly)
UB01	United States of America	Colorado Springs, Colorado	Jun-2013	117	Aug-2017	1.287900	Dollar (USA DND semi- monthly)
UA27	United States of America	Lemoore, California	L	116	Aug-2017	1.287900	Dollar (USA DND semi- monthly)
UA26	United States of America	Twentynine Palms	L	116	Aug-2017	1.287900	Dollar (USA DND semi- monthly)
UA25	United States of America	Creech, Nevada	L	122	Aug-2017	1.287900	Dollar (USA DND semi- monthly)
UA23	United States of America	Las Vegas, Nevada	L	126 (c)	Aug-2017	1.287900	Dollar (USA DND semi- monthly)
UA22	United States of America	McChord, (Seattle Residency)	Jun-2013	120	Oct-2017	1.240150	Dollar (USA DND semi- monthly)
UA20	United States of America	Mojave, California (Test Pilot School)	Jan-2015	116	Aug-2017	1.287900	Dollar (USA DND semi- monthly)
UA16	United States of America	Vandenberg, California	Jul-2013	122	Aug-2017	1.287900	Dollar (USA DND semi- monthly)
UA13	United States of America	Los Angeles, California	Jun-2013	126 (c)	Aug-2017	1.287900	Dollar (USA DND semi- monthly)
UA11	United States of America	Seattle / Tacoma (McChord), Washington	Jun-2013	115	Oct-2017	1.240150	Dollar (USA DND semi- monthly)
UA10	United States of America	Whidbey Island, Washington	Jun-2013	107	Oct-2017	1.240150	Dollar (USA DND semi- monthly)
UA08	United States of America	San Diego, California	Jan-2015	116	Aug-2017	1.287900	Dollar (USA DND semi- monthly)
UA07	United States of America	Monterey, California	Jan-2008	120	Oct-2017	1.240150	Dollar (USA DND semi- monthly)
UA05	United States of America	Edwards, California	Jan-2015	116	Aug-2017	1.287900	Dollar (USA DND semi- monthly)
UA03	United States of America	Beale, California	Jun-2013	128	Oct-2017	1.240150	Dollar (USA DND semi- monthly)
TU05	Turkey	Istanbul	Jan-2015	100 (f)	Aug-2017	0.348800	Lira (US \$ Rate, DND monthly)
TU04	Turkey	key Izmir		99	Aug-2017	0.348800	Lira (US \$ Rate, DND monthly)
TU02	Turkey	Ankara	Dec-2014	98	Aug-2017	0.363523	Lira
			May-2014		Aug-2017		(Tunisia)

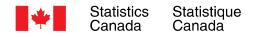
UC09	United States of America	Fort Sill, Tinker, Oklahoma	Jun-2013	112	Aug-2017	1.287900	Dollar (USA, DND semi- monthly)
UD01	United States of America	Fort Leavenworth, Kansas	Feb-2015	106	Aug-2017	1.287900	Dollar (USA, DND semi- monthly)
UD03	United States of America	St. Louis, Missouri, Fort Leonard Wood, Missouri, Scott, Elleville, Illinois	Jan-2015	111	Aug-2017	1.287900	Dollar (USA, DND semi- monthly)
UD04	United States of America	Omaha, Nebraska	L	106	Aug-2017	1.287900	Dollar (USA, DND semi- monthly)
UE01	United States of America	Dayton, Ohio, Wright-Patterson, Ohio	Nov-2012	115	Aug-2017	1.287900	Dollar (USA, DND semi- monthly)
UE03	United States of America	Warren, Michigan	Jun-2015	111	Aug-2017	1.287900	Dollar (USA, DND semi- monthly)
UF01	United States of America	Maryland: Aberdeen, Annapolis, Carderock, Fort Meade, Indian Head, Patuxent River, University of Maryland Virginia: Alexandria, Andrews, Arlington, Crystal City, Falls Church, Quantico, D.C.: Bolling, Washington	Nov-2012	119	Aug-2017	1.287900	Dollar (USA, DND semi- monthly)
UF02	United States of America	Washington, D. C.	Nov-2012	120 (c)	Aug-2017	1.295346	Dollar (USA)
UF03	United States of America	Cherry Point, Pope	Feb-2015	111	Sep-2017	1.257600	Dollar (USA, DND semi- monthly)
UF08	United States of America	Chesapeake, Dam Neck, Fort Lee, Fort Monroe, Hampton, Langley, Norfolk, Yorkton	Nov-2012	113	Aug-2017	1.287900	Dollar (USA, DND semi- monthly)
UF09	United States of America	Fayetteville, Fort Bragg, North Carolina	Feb-2015	111	Sep-2017	1.257600	Dollar (USA, DND semi- monthly)
UF15	United States of America	Maryland: Aberdeen, Annapolis, Carderock, Fort Meade, Indian Head, Patuxent River, University of Maryland Virginia: Alexandria, Andrews, Arlington, Crystal City, Falls Church, Quantico, D.C.: Bolling, Washington	Nov-2012	119 (f)	Aug-2017	1.287900	Dollar (USA, DND semi- monthly)
UF17	United States of America	Chapel Hill	Feb-2015	116 (c)	Sep-2017	1.257600	Dollar (USA, DND semi- monthly)
UG01	United States of America	Eglin, Tyndall	Dec-2012	114	Dec-2017	1.278500	Dollar (USA, DND semi- monthly)
UG02	United States of America	Beaufort Falls	Dec-2012	114 (c)	Dec-2017	1.278500	Dollar (USA, DND semi- monthly)
UG05	United States of America	Fort Benning, Georgia	L	114	Dec-2017	1.278500	Dollar (USA, DND semi- monthly)
UG06	United States of America	Fort Gordon, Fort McPherson, Fort Stewart	L	114	Dec-2017	1.278500	Dollar (USA, DND semi- monthly)
UG07	United States of America	Mississippi	L	114	Dec-2017	1.278500	Dollar (USA, DND semi- monthly)
UG08	United States of America	Gainesville, Florida (University of Florida)	Dec-2012	113 (c)	Dec-2017	1.278500	Dollar (USA, DND semi- monthly)
UG09	United States of America	Fort Rucker, Alabama	L	114	Dec-2017	1.278500	Dollar (USA, DND semi- monthly)
UG10	United States of America	Jacksonville, Florida	L	114	Dec-2017	1.278500	Dollar (USA, DND semi- monthly)
UG11	United States of America	Maxwell, Montgomery, Alabama	L	114	Dec-2017	1.278500	Dollar (USA, DND semi- monthly)
UG12	United States of America	Daytona Beach	L	114 (c)	Dec-2017	1.278500	Dollar (USA, DND semi- monthly)
UG13	United States of America	University of Tennessee	L	114	Dec-2017	1.278500	Dollar (USA, DND semi- monthly)
UG14	United States of America	MacDill, Tampa	L	114	Dec-2017	1.278500	Dollar (USA, DND semi- monthly)
UG17	United States of America	West Palm Beach, Florida	Nov-2012	121	Dec-2017	1.278500	Dollar (USA, DND semi- monthly)
UG21	United States of America	Robins, Georgia	L	114	Dec-2017	1.278500	Dollar (USA, DND semi- monthly)
UG22	United States of America	Miami	Nov-2012	121 (c)	Dec-2017	1.278500	Dollar (USA, DND semi- monthly)

UG25	United States of America	Little Rock, Arkansas	L	114	Dec-2017	1.278500	Dollar (USA, DND semi- monthly)
UG26	United States of America	Hunstville, Alabama	L	114	Dec-2017	1.278500	Dollar (USA, DND semi- monthly)
UG30	United States of America	KEY WEST FLORIDA	Aug-2014	122	Dec-2017	1.301816	Dollar (USA)
UH02	United States of America	New York City	Nov-2012	131	Oct-2017	1.245150	Dollar (U.S.A., DND monthly)
UH03	United States of America	Cape Cod, Hanscom	Nov-2012	120	Aug-2017	1.287900	Dollar (USA, DND semi- monthly)
UH04	United States of America	Boston, University of Boston	Nov-2012	125 (c)	Aug-2017	1.287900	Dollar (USA, DND semi- monthly)
UH06	United States of America	Carlisle, Pennsylvania	L	106	Oct-2017	1.240150	Dollar (USA, DND semi- monthly)
UH07	United States of America	Rochester, New York	Jan-2015	106	Oct-2017	1.240150	Dollar (USA, DND semi- monthly)
UH08	United States of America	Philadelphia, Warminster	L	115 (f)	Aug-2017	1.287900	Dollar (USA, DND semi- monthly)
UH11	United States of America	Rome, New York	Jan-2015	106	Oct-2017	1.240150	Dollar (USA, DND semi- monthly)
UH14	United States of America	Newport Rhode Island	L	120	Aug-2017	1.287900	Dollar (USA, DND semi- monthly)
UH16	United States of America	Stratford, Connecticut	Nov-2009	127 (c)	Aug-2017	1.287900	Dollar (USA, DND semi- monthly)
UJ02	United States of America	Picatinny Arsenal, New Jersey	L	119 (f)	Aug-2017	1.287900	Dollar (USA, DND semi- monthly)
UJ04	United States of America	Rutgers University, New Jersey	L	119 (f)	Aug-2017	1.287900	Dollar (USA, DND semi- monthly)
UK12	United Kingdom	Inside the M25 (No VAT Rebates)	Sep-2015	118 (h) (1)	Feb-2018	1.702250	Pound (U.K., DND)
UK13	United Kingdom	Outside the M25 (VAT Rebates)	Sep-2015	110 (1)	Feb-2018	1.702250	Pound (U.K., DND)
UK15	United Kingdom	Standing Naval Force Atlantic (STANAVFORLANT)		95	Dec-1999		
UK18	United Kingdom	Inside the M25 (VAT Rebates)	Sep-2015	115 (1)	Feb-2018	1.702250	Pound (U.K., DND)
UN99	World	United Nations Missions		50 (g)	Mar-2000		
UO01	United States of America	Elmendorf, Alaska	Jun-2013	121	Aug-2017	1.287900	Dollar (USA, DND semi- monthly)
UO03	United States of America	Hondulu, Hawaii	Jun-2013	120	Aug-2017	1.287900	Dollar (USA, DND semi- monthly)
UO05	United States of America	Clear, Alaska	Jun-2013	102 (g)	May-2016	1.291430	Dollar (USA, DND semi- monthly)
UO08	United States of America	Eielson	L	121	Aug-2017	1.287900	Dollar (USA, DND semi- monthly)
							monunyy
UR01	Ukraine	Kyiv	Aug-2014	94 (1)	Feb-2018	0.045479	Hryvna (Ukraine)
UR01 USA2	Ukraine United States of America	Kyiv Pensacola, Florida	Aug-2014 Dec-2012	94 (1) 114 (f)	Feb-2018 Dec-2017	0.045479 1.278500	Hryvna
	United States of						Hryvna (Ukraine) Dollar (USA, DND semi-
USA2	United States of America	Pensacola, Florida	Dec-2012	114 (f)	Dec-2017	1.278500	Hryvna (Ukraine) Dollar (USA, DND semi- monthly) Bolivar
USA2	United States of America Venezuela West Bank and	Pensacola, Florida Caracas	Dec-2012	114 (f) 115 (1)	Dec-2017 Feb-2018	1.278500 0.000380	Hryvna (Ukraine) Dollar (USA, DND semi- monthly) Bolivar Fuerte Shekel
USA2 VE01 WB01	United States of America Venezuela West Bank and Gaza	Pensacola, Florida Caracas Ramallah	Dec-2012 Jun-2013	114 (f) 115 (1) 138	Dec-2017 Feb-2018 Sep-2017	1.278500 0.000380 0.359306	Hryvna (Ukraine) Dollar (USA, DND semi- monthly) Bolivar Fuerte Shekel (Israel) Dinar
USA2 VE01 WB01 YU02	United States of America Venezuela West Bank and Gaza Serbia	Pensacola, Florida Caracas Ramallah Belgrade	Dec-2012 Jun-2013 L Jun-2015	114 (f) 115 (1) 138 111	Dec-2017 Feb-2018 Sep-2017 Nov-2017	1.278500 0.000380 0.359306 0.012744	Hryvna (Ukraine) Dollar (USA, DND semi- monthly) Bolivar Fuerte Shekel (Israel) Dinar (Serbia)
USA2 VE01 WB01 YU02 ZZ01	United States of America Venezuela West Bank and Gaza Serbia Belgium	Pensacola, Florida Caracas Ramallah Belgrade Casteau	Dec-2012 Jun-2013 L Jun-2015 Aug-2015	114 (f) 115 (1) 138 111 118	Dec-2017 Feb-2018 Sep-2017 Nov-2017 Apr-2017	1.278500 0.000380 0.359306 0.012744 1.459815	Hryvna (Ukraine) Dollar (USA, DND semi- monthly) Bolivar Fuerte Shekel (Israel) Dinar (Serbia) Euro

ZZ10	Haiti	Regions of Haiti	L	104 (g)	Feb-2015	0.026826	Gourde
ZZ17	West Bank and Gaza	Palestinian Territories	L	110 (g)	Jun-2017	0.382842	Shekel (Israel)
ZZ18	Afghanistan	Kabul	Aug-2013	100	Apr-2011		
ZZ30	Ukraine	Kyiv	L	94 (g)	Mar-2016	0.054833	Hryvna (Ukraine)
ZZ31	Cambodia	Phnom Penh	Feb-2016	96 (g)	Jun-2017	0.000338	Riel

... not applicable (1) Post Index has been updated or is new this month. (2) Previously released Post Index has been revised. L Where no survey Date is shown, the Post Index is linked to another Post Index where a survey has been carried out. Is a post for the post of State surveys does not include access to duty-free purchases.

L Where no Survey Date is shown, the Post Index is linked to another Post Index where a survey has been carried out. (a) - Based on U.S. Department of State surveys; does not include access to duty-free purchases. (b) - Based on United Nations surveys; does not include access to duty-free purchases. (c) - Index for personnel who do not have U.S. military facility privileges. (d) - Index for personnel who do not have access to duty-free gasoline. (e) - Index for personnel who have to U.S. military facility privileges. (f) - Index for personnel who are provided rations and quarters, a meal allowance or a third-party subsistence allowance. (h) - Index for personnel who are travided rations and quarters, a meal allowance or a third-party subsistence allowance. (h) - Index for personnel who purchase rations from a military establishment.



Private Sector Post Indexes

All indexes are non-diplomatic

(Ottawa = 100)

Post indexes in bold were updated or are new in February 2018.

Country	Post	Survey date	Previous index	Current index	Effective date	Exchange rate CAN\$	Currency
Afghanistan	Kabul			100	Oct-2005	0.026444	Afghani
Afghanistan	Kandahar			100	Dec-2006	0.022927	Afghani
Australia	Adelaide	L	134	135	Sep-2017	1.018004	Dollar (Australia)
Australia	Brisbane	Apr-2017	137	141	Sep-2017	1.018004	Dollar (Australia)
Australia	Canberra	Apr-2017	134	135	Sep-2017	1.018004	Dollar (Australia)
Australia	Other Australia	Apr-2017	134	135	Sep-2017	1.018004	Dollar (Australia)
Australia	Perth	L	134	135	Sep-2017	1.018004	Dollar (Australia)
Australia	Sydney	Apr-2017	137	141	Sep-2017	1.018004	Dollar (Australia)
Bangladesh	Dhaka	Nov-2013	129	134	Dec-2017	0.016273	Taka
Benin	Cotonou	Dec-2012	99	103 (a)	Jul-2017	0.002313	Franc (C.F.A.)
Bolivia	La Paz	Jul-2011	130	124 (a)	Aug-2017	0.187867	Boliviano
Bolivia	Santa Cruz	L	130	124 (a)	Aug-2017	0.187867	Boliviano
Brunei Darussalam	Bandar Seri Begawan	May-2012	105	109	Dec-2017	0.957218	Dollar (Brunei)
Burkina Faso	Ouagadougou	Mar-2013	117	121	Jun-2017	0.002299	Franc (C.F.A.)
Burma (Myanmar)	Yangon	Dec-2015	70	73	Dec-2017	0.000961	Kyat
Cambodia	Phnom Penh	Feb-2016	104	98	Aug-2017	0.000316	Riel
China	Beijing	Jan-2015	125	130 (1)	Feb-2018	0.197151	Yuan Renminbi
China	Hong Kong	Jan-2015	164	154	Aug-2017	0.165877	Dollar (Hong Kong)
Colombia	Bogota	Aug-2017	99	106	Nov-2017	0.000439	Peso (Colombia)
Congo, Democratic Republic of	Kinshasa	Apr-2013	166	175	Nov-2017	0.000813	Franc (Congo)
Croatia	Zagreb	Jun-2016	86	89	Nov-2017	0.207799	Kuna
Cuba	Havana	Apr-2014	129	124	Apr-2016	1.457217	Convertible Peso (Cuba)
Ecuador	Quito	Apr-2016	131	122	Aug-2017	1.295346	Dollar (USA)
Egypt	Cairo	Aug-2015	92	95	Dec-2017	0.073820	Pound (Egypt)
El Salvador	San Salvador	Nov-2016	110	95 (a)	Sep-2017	1.286317	Dollar (USA)
Estonia	Tallin	Jul-2015	110	114	Jun-2017	1.532341	Euro
Ethiopia	Addis Ababa	Apr-2013	129	120	Dec-2017	0.048524	Birr
France	Lyon	L	130	139	Oct-2017	1.491627	Euro
France	Paris	Apr-2017	137	146	Oct-2017	1.491627	Euro
Ghana	Accra	Oct-2015	115	110	Aug-2017	0.299119	Cedi
Ghana	Tamale	Oct-2015	115	110	Aug-2017	0.299119	Cedi
Guatemala	Guatemala City	Aug-2017	144	120	Jan-2018	0.177882	Quetzal
Haiti	Port-au-Prince	L	134	138	Apr-2017	0.021024	Gourde
Haiti	St. Marc	L	134	138	Apr-2017	0.021024	Gourde
Honduras	Tegucigalpa	Apr-2017	94	111	Aug-2017	0.055121	Lempira
Iceland	Reykjavik	Jan-2015	119	123	Dec-2017	0.012464	Krona (Iceland)
India	New De l hi	Oct-2013	124	120	Aug-2017	0.020101	Rupee (India)
Indonesia	Jakarta	Aug-2015	117	113	Oct-2017	0.000094	Rupiah
Israel	Tel Aviv	Apr-2017	145	138	Sep-2017	0.359306	Shekel (Israel)
Italy	Rome	Sep-2012	128	134	Jun-2017	1.532341	Euro
Jordan	Amman	Sep-2017	132	127 (1)	Feb-2018	1.791312	Dinar (Jordan)
Kenya	Nairobi	May-2014	134	128	Aug-2017	0.012491	Shilling (Kenya)

				1		1	1
Laos	Vientiane	Jan-2016	105	99	Aug-2017	0.000157	Кір
Latvia	Riga	May-2014	98	101	Jun-2017	1.532341	Euro
Lithuania	Vilnius	L	79	83 (a)	Jun-2017	1.532341	Euro
Mali	Bamako	Jan-2015	112	116	Sep-2017	0.002291	Franc (C.F.A.)
Mongolia	Ulaanbaatar	Apr-2014	93	96	Dec-2017	0.000531	Tugrik
Morocco	Rabat	Feb-2012	120	114	Sep-2016	0.140838	Dirham (Morocco)
Mozambique	Maputo	L	108	111 (1)	Feb-2018	0.021532	Metical
Mozambique	Vilankulos	L	108	111 (1)	Feb-2018	0.021532	Metical
New Zealand	Wellington	Apr-2017	134	129	Oct-2017	0.908487	Dollar (New Zealand)
Nicaragua	Managua	Feb-2017	88	95 (a)	Sep-2017	0.042877	Cordoba, New
Nigeria	Abuja	Oct-2015	114	107	Jul-2017	0.003670	Naira
Nigeria	Bauchi	L	107	100	Jul-2017	0.003670	Naira
Nigeria	Calabar	L	107	100	Jul-2017	0.003670	Naira
Nigeria	Lagos	Jan-2016	107	100	Jul-2017	0.003670	Naira
Pakistan	Lahore	L	108	105	Apr-2016	0.012884	Rupee (Pakistan)
Pakistan	Pakistan Other	Jul-2015	108	105	Apr-2016	0.012884	Rupee (Pakistan)
Panama	Panama City	Aug-2017	120	116	Dec-2017	1.301816	Balboa
Peru	Lima	Feb-2015	126	119	Aug-2017	0.402546	Nuevo Sol
Philippines	Manila	May-2017	107	108	Oct-2017	0.024497	Peso (Philippines)
Rwanda	Kigali	May-2015	114	109 (a) (1)	Feb-2018	0.001483	Franc (Rwanda)
Senegal	Dakar	Jan-2015	117	122	Nov-2017	0.002336	Franc (C.F.A.)
Senegal	Kolda	L	117	122	Nov-2017	0.002336	Franc (C.F.A.)
Senega	Thies	L	117	122	Nov-2017	0.002336	Franc (C.F.A.)
Singapore	Singapore	Jun-2015	152	147	Jun-2016	0.963715	Dollar (Singapore)
Slovakia	Bratislava	Jul-2016	96	96	Jun-2017	1.532341	Euro
South Africa	Johannesburg	L	103	108 (1)	Feb-2018	0.103856	Rand
South Africa	Pretoria	Apr-2017	103	108 (1)	Feb-2018	0.103856	Rand
South Sudan	Juba	L	116	120	Nov-2017	0.010761	Pound (South Sudan)
Sri Lanka	Colombo	May-2016	112	108	Sep-2017	0.008385	Rupee (Sri Lanka)
Sudan	Khartoum	Aug-2014	128	119 (1)	Feb-2018	0.140917	Pound (Sudan)
Switzerland	Geneva	Oct-2017	161	159 (1)	Feb-2018	1.318666	Franc (Switzerland)
Tanzania	Dar es Salaam	May-2014	116	110	Aug-2017	0.000580	Shilling (Tanzania)
Tanzania	Tanzania Other	L	116	110	Aug-2017	0.000580	Shilling (Tanzania)
Trinidad & Tobago	Port of Spain	Apr-2017	131	126	Aug-2017	0.193335	Dollar (Trinidad and Tobago
Tunisia	Tunis	May-2014	92	87	-	0.530880	Dinar (Tunisia)
					Aug-2017		
Uganda	Kampala	Sep-2012	101	97 (a)	Aug-2017	0.000361	Shilling
Ukraine	Kyiv Cheltenham	Aug-2014	99	96 (1)	Feb-2018	0.045479	Hryvna (Ukraine)
United Kingdom		Sep-2015	118	124 (1)	Feb-2018	1.751107	Pound (United Kingdom)
United States of America	Denver	Sep-2013	123	117	Aug-2017	1.295346	Dollar (USA)
United States of America	Houston	Jun-2013	119	115	Aug-2017	1.295346	Dollar (USA)
United States of America	New York City	Nov-2012	146	141	Aug-2017	1.295346	Dollar (USA)
United States of America	Raleigh	Nov-2009	125	120	Sep-2017	1.286317	Dollar (USA)
United States of America	Stratford, Conn.	Nov-2009	130	125	Aug-2017	1.295346	Dollar (USA)
United States of America	Washington D.C.	Nov-2012	128	123	Aug-2017	1.295346	Dollar (USA)
Vietnam	Hanoi	Apr-2017	120	114	Aug-2017	0.000057	Dong
West Bank and Gaza	Gaza City	L	145	138	Sep-2017	0.359306	Shekel (Israel)
West Bank and Gaza	Ramallah	L	145	138	Sep-2017	0.359306	Shekel (Israel)
West Bank and Gaza Zambia	Ramallah Lusaka	L	145 98	138 89 (a)	Sep-2017 Nov-2017	0.359306 0.128420	Shekel (Israel) Kwacha (Zambia)

... not applicable (1) Post Index has been updated or is new this month. (2) Previously released Post Index has been revised. L Where no Survey Date is shown, the Post Index is linked to another Post Index where a survey has been carried out, (a) - Based on U.S. Department of State surveys; does not include access to duty-free purchases.