Catalogue no. 71-001-X ISSN 1492-5478

# Labour Force Information October 7 to 13, 2018



Release date: November 2, 2018



Statistics Statistique Canada Canada

# Canada

### How to obtain more information

For information about this product or the wide range of services and data available from Statistics Canada, visit our website, www.statcan.gc.ca.

You can also contact us by

#### Email at STATCAN.infostats-infostats.STATCAN@canada.ca

Telephone, from Monday to Friday, 8:30 a.m. to 4:30 p.m., at the following numbers:

<ul> <li>Statistical Information Service</li> <li>National telecommunications device for the hearing impaired</li> <li>Fax line</li> </ul>	1-800-263-1136 1-800-363-7629 1-514-283-9350
Depository Services Program	
Inquiries line	1-800-635-7943

• Fax line

1-800-635-7943 1-800-565-7757

#### Standards of service to the public

Statistics Canada is committed to serving its clients in a prompt, reliable and courteous manner. To this end, Statistics Canada has developed standards of service that its employees observe. To obtain a copy of these service standards, please contact Statistics Canada toll-free at 1-800-263-1136. The service standards are also published on www.statcan.gc.ca under "Contact us" > "Standards of service to the public."

#### Note of appreciation

Canada owes the success of its statistical system to a long-standing partnership between Statistics Canada, the citizens of Canada, its businesses, governments and other institutions. Accurate and timely statistical information could not be produced without their continued co-operation and goodwill.

Published by authority of the Minister responsible for Statistics Canada

© Her Majesty the Queen in Right of Canada as represented by the Minister of Industry, 2018

All rights reserved. Use of this publication is governed by the Statistics Canada Open Licence Agreement.

An HTML version is also available.

Cette publication est aussi disponible en français.

# **Publication information**

# Special requests (\$)

Custom tabulations can be arranged on an ad hoc or regular basis. This service enables you to specify tables and time series to meet your own requirements. The cost varies according to the request. For more information, contact us toll-free at 1-866-873-8788 or e-mail us at statcan.labour-travail.statcan@canada.ca.

# Schedule of LFS releases

#### **Release date**

- February 9, 2018
- March 9, 2018
- April 6, 2018
- May 11, 2018
- June 8, 2018
- July 6, 2018
- August 10, 2018
- September 7, 2018
- October 5, 2018
- November 2, 2018
- December 7, 2018
- January 4, 2019

#### **Reference period**

- January 14 to 20, 2018
- February 11 to 17, 2018
- March 11 to 17, 2018
- April 15 to 21, 2018
- May 13 to 19, 2018
- June 10 to 16, 2018
- July 15 to 21, 2018
- August 12 to 18, 2018
- September 9 to 15, 2018
- October 7 to 13, 2018
- November 4 to 10, 2018
- December 2 to 8, 2018

# **Table of contents**

The Daily release	5
Charts	6
Chart 1 Employment and unemployment rate, Canada, seasonally adjusted	6
Chart 2 Unemployment rate by province, October 2018	7
Chart 3 Employment indexes, Canada, seasonally adjusted	8
Chart 4 Unemployment, employment, and participation rates, Canada, seasonally adjusted	9
Chart 5 Employment indexes by industry, Canada, seasonally adjusted	10
Chart 6 Employment indexes by industry, Canada, seasonally adjusted	11
Chart 7 Employment indexes by industry, Canada, seasonally adjusted	12
Chart 8 Employment indexes by province, Canada, seasonally adjusted	13
Chart 9 Employment indexes by province, Canada, seasonally adjusted	14
Data quality	15
Related products	17

# **Labour Force Information**

The data tables within this publication were moved, and can now be accessed by selecting the link to the Labour Force Survey release in *The Daily* provided below.

# The Daily release

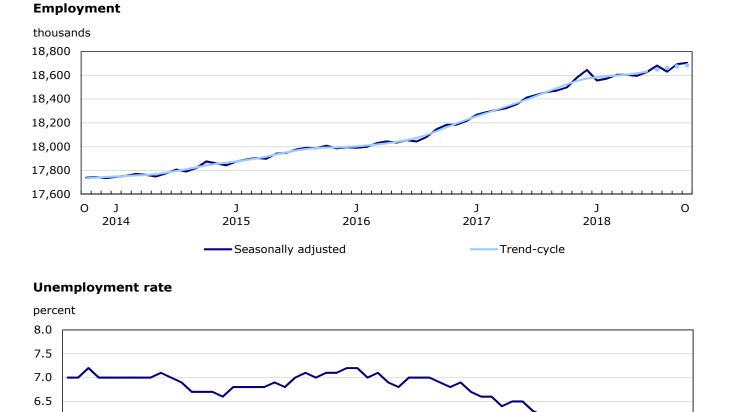
Please note that the analytical text and charts previously found in this publication continue to be available in *The Daily* (www150.statcan.gc.ca/n1/daily-quotidien/181102/dq181102a-eng.htm).

# **Labour Market Indicators**

By Census Metropolitan Area: www150.statcan.gc.ca/n1/pub/71-607-x/71-607-x2017001-eng.htm

By Economic Region: www150.statcan.gc.ca/n1/pub/71-607-x/71-607-x2017002-eng.htm

# Charts



ر 2016

## Chart 1 Employment and unemployment rate, Canada, seasonally adjusted

ر 2015

Source: Statistics Canada, table 1410028701 (formerly CANSIM table 282-0087).

ر 2018

0

J

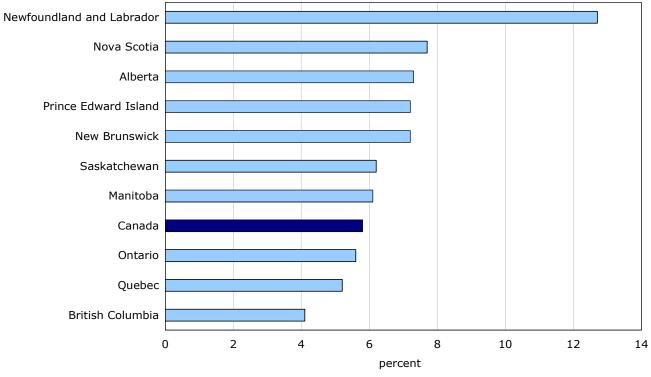
2017

6.0 5.5 5.0

0

J

2014

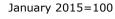


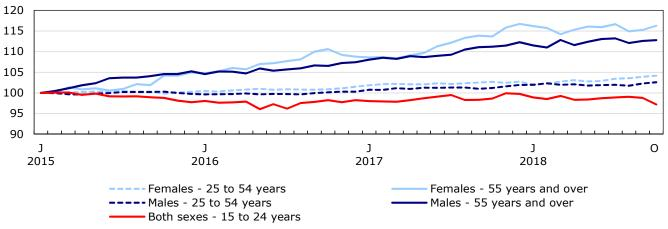
### Chart 2 Unemployment rate by province, October 2018

Source: Statistics Canada, table 1410028701 (formerly CANSIM table 282-0087).

# Chart 3 Employment indexes, Canada, seasonally adjusted

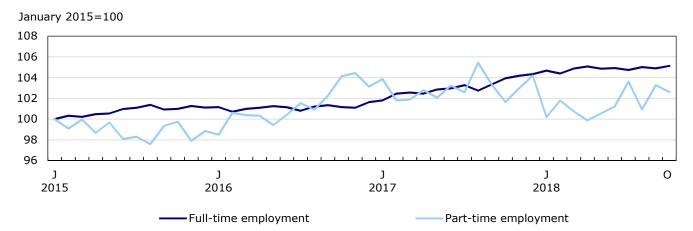
#### By sex and age group

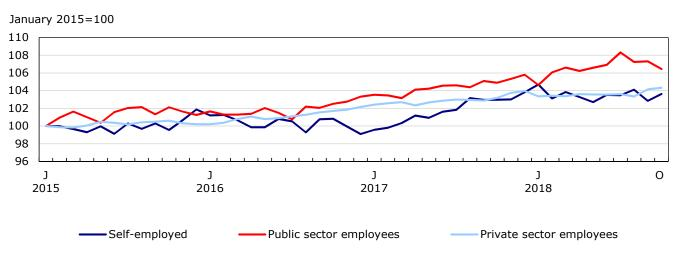




#### By full- and part-time employment

By class of worker

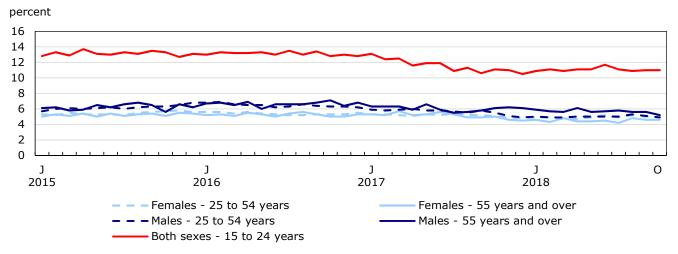




Sources: Statistics Canada, tables 1410028701 and 1410028801 (formerly CANSIM tables 282-0087 and 282-0089).

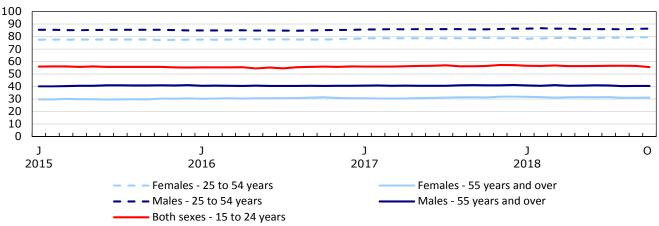
#### Chart 4 Unemployment, employment, and participation rates, Canada, seasonally adjusted

#### **Unemployment rate**

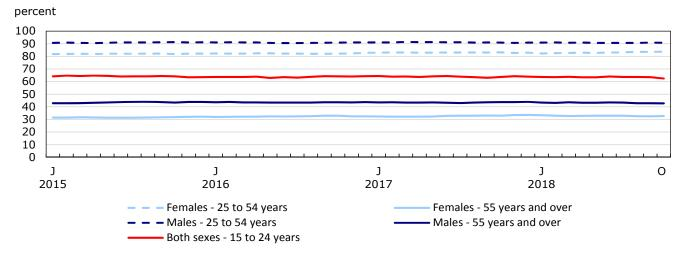


#### **Employment rate**



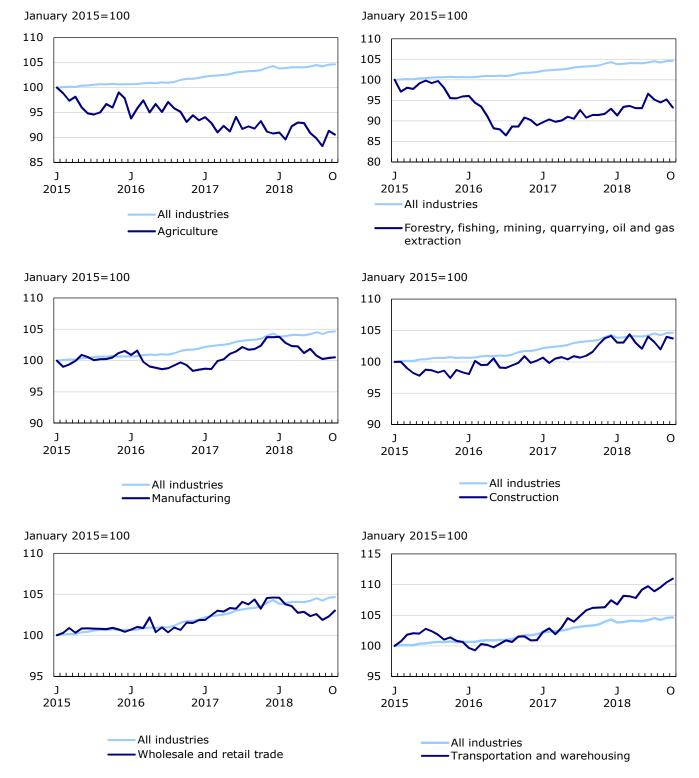


#### **Participation rate**



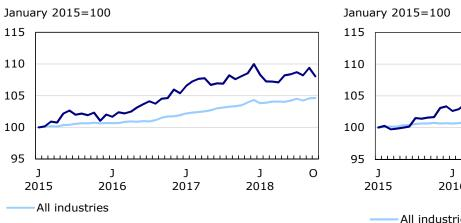
Source: Statistics Canada, table 1410028701 (formerly CANSIM table 282-0087).



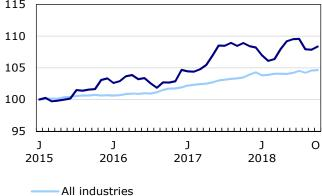


Source: Statistics Canada, table 1410035501 (formerly CANSIM table 282-0088).

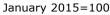


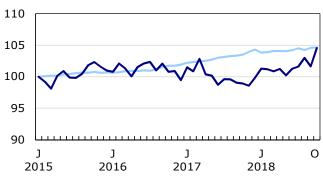


-Finance, insurance, real estate, rental and leasing

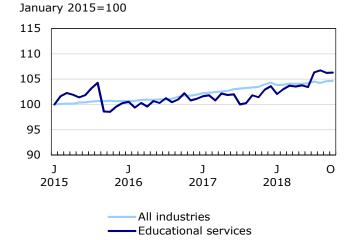


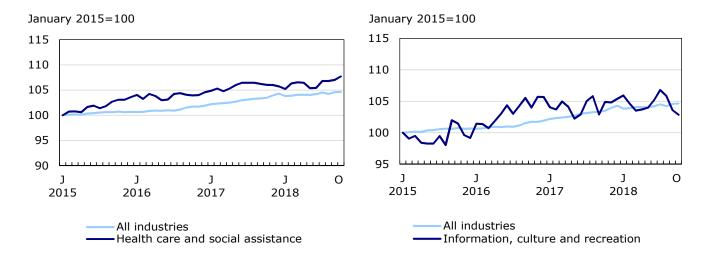
----- Professional, scientific and technical services



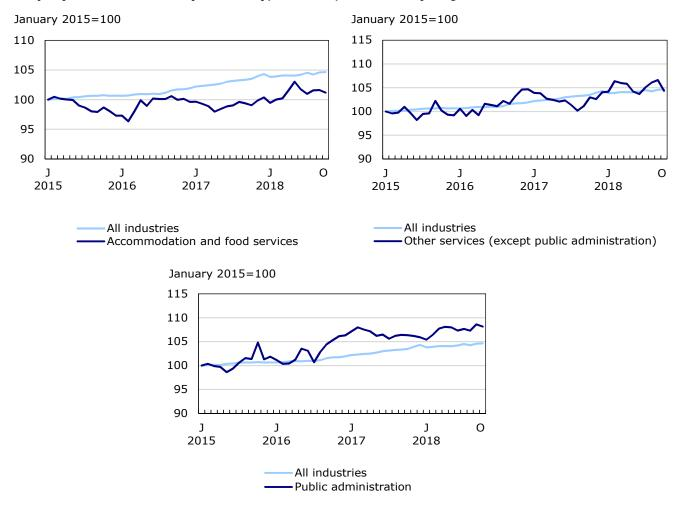


All industries
 Business, building and other support services



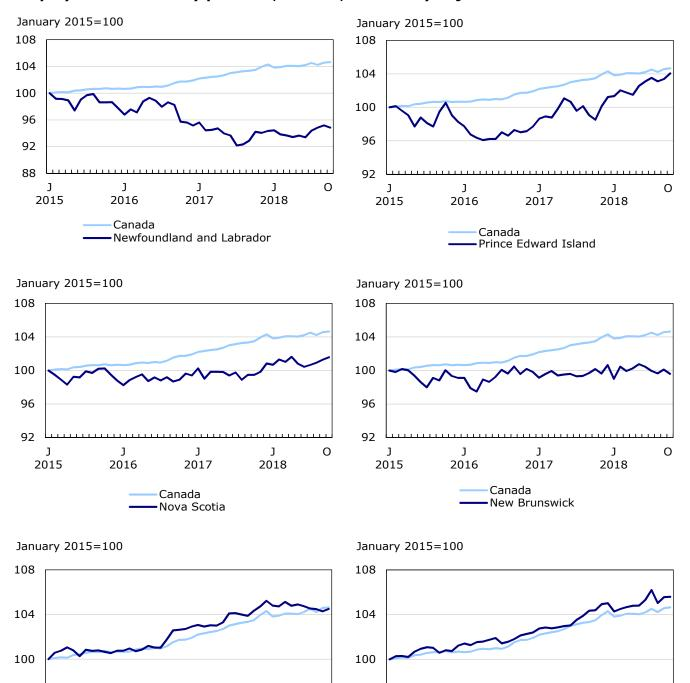


Source: Statistics Canada, table 1410035501 (formerly CANSIM table 282-0088).



#### Chart 7 Employment indexes by industry, Canada, seasonally adjusted

Source: Statistics Canada, table 1410035501 (formerly CANSIM table 282-0088).



96

J

2015

1

2016

J

2017

Canada

-Ontario

0

J

2018

#### Chart 8 Employment indexes by province, Canada, seasonally adjusted

Source: Statistics Canada, table 1410028701 (formerly CANSIM table 282-0087).

J

2017

Canada

Quebec

J

2016

96

J

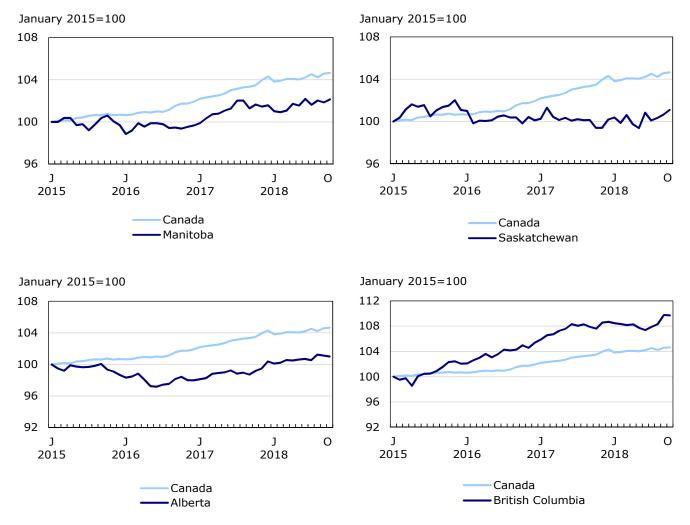
2015

0

J

2018





Source: Statistics Canada, table 1410028701 (formerly CANSIM table 282-0087).

# **Data quality**

# **Definitions and explanations**

The **labour force** is composed of civilian, non-institutionalized persons 15 years of age and over who, during the reference week, were employed or unemployed.

**Employed** persons are those who, during the reference week:

- (a) did any work at all at a job or business; that is, paid work in the context of an employer-employee relationship, or self-employment. It also includes persons who did unpaid family work, which is defined as unpaid work contributing directly to the operation of a farm, business or professional practice owned and operated by a related member of the same household; or
- (b) had a job but were not at work due to illness or disability, personal or family responsibilities, vacation or labour dispute. This category excludes persons not at work because they were on layoff or between casual jobs, and those who did not then have a job (even if they had a job to start at a future date).

**Full-time** employment consists of persons who usually work 30 hours or more per week at their main or only job. **Part-time** employment consists of persons who usually work less than 30 hours per week at their main or only job. This information is available for those currently employed or who last worked within the previous year.

**Unemployed** persons are those who, during the reference week:

- (a) were without work, but had looked for work in the past four weeks ending with the reference period and were available for work; or
- (b) were on temporary layoff due to business conditions, with an expectation of recall, and were available for work; or
- (c) were without work, but had a job to start within four weeks from the reference period and were available for work.

Civilian, non-institutionalized persons 15 years of age and over who, during the reference week, were neither employed nor unemployed are classified as **not in the labour force**. This includes persons who, during the reference period, were either unable to work or unavailable for work. It also includes persons who were without work and who had neither looked for work in the past four weeks, nor had a job to start within four weeks of the reference period.

The **unemployment rate** represents the number of unemployed persons expressed as a percentage of the labour force (employed and unemployed). The unemployment rate for a particular group (for example, one defined by age, sex, or marital status) is the number of unemployed persons in that group expressed as a percentage of the labour force for that same group.

The **participation rate** represents the total labour force expressed as a percentage of the population aged 15 years and over. The participation rate for a particular group (for example, women aged 25 years and over) is the labour force of that group expressed as a percentage of the population for that group.

The **employment rate** represents the number of employed persons expressed as a percentage of the population aged 15 years and over. The employment rate for a particular group (for example, one defined by age, sex, marital status, or province) is the number employed in that group expressed as a percentage of the population for that group.

All geographic regions are based on the 2011 Census boundaries.

### Seasonal adjustment

Fluctuations in economic time series are caused by seasonal, cyclical and irregular movements. A seasonally adjusted series is one from which seasonal movements have been eliminated. Seasonal movements are defined as those which are caused by regular annual events such as climate change, holidays, vacation periods, cycles related to crops, and production and retail sales associated with Christmas and Easter. It should be noted that the seasonally adjusted series contain irregular as well as longer-term cyclical fluctuations.

The seasonally adjusted series are revised each year to take into account current data and to generate new forecast factors for the next twelve months. The data are therefore subject to slight revisions in future issues of this publication.

For more information on seasonal adjustment, see Seasonally adjusted data – Frequently asked questions.

#### **Documentation**

For more detailed information about the Labour Force Survey, see the following documents:

- Overview of the Labour Force Survey (LFS) 3701
- Guide to the Labour Force Survey (71-543-G)
- Methodology of the Canadian Labour Force Survey (71-526-X)
- LFS geographical maps

# **Related products**

### **Publications**

71-526-XMethodology of the Canadian Labour Force Survey71-543-GGuide to the Labour Force Survey71-587-XAboriginal Peoples Living Off-reserve in Western Canada: Estimates from the Labour Force Survey71-588-XThe Aboriginal Labour Force Analysis Series71-606-XThe Immigrant Labour Force Analysis Series71F0031XImprovements to the Labour Force Survey (LFS)71M0001XLabour Force Survey Microdata File75-004-MLabour Statistics: Research Papers
71-587-XAboriginal Peoples Living Off-reserve in Western Canada: Estimates from the Labour Force Survey71-588-XThe Aboriginal Labour Force Analysis Series71-606-XThe Immigrant Labour Force Analysis Series71F0031XImprovements to the Labour Force Survey (LFS)71M0001XLabour Force Survey Microdata File
71-588-XThe Aboriginal Labour Force Analysis Series71-606-XThe Immigrant Labour Force Analysis Series71F0031XImprovements to the Labour Force Survey (LFS)71M0001XLabour Force Survey Microdata File
71-606-XThe Immigrant Labour Force Analysis Series71F0031XImprovements to the Labour Force Survey (LFS)71M0001XLabour Force Survey Microdata File
71F0031X     Improvements to the Labour Force Survey (LFS)       71M0001X     Labour Force Survey Microdata File
71M0001X Labour Force Survey Microdata File
,,,,,,,,,,,,,,,,,,,,,,,,,,,,,,,,,,,,,,,,,,,,,,,,,,,,,,,,,,,,,,,,,,,,,,,,,,,,,,,,,,,,,,,,,,,,,,,,,,,,,,,,,,,,,,,,,,,,,,,,,,,,,,,,,,,,,,,,,,,,,,,,,,,,,,,,,,,,,,,,,,,,,,,,,,,,,,,,,,,,,,,,,,,,,,,,,,,,,,,,,,,,,,,,,,,,,,,,,,,,,,,,,,,,,,,,,,,,,,,,,,,,,,,,,,,,,,,,,,,,,,,,,,,,,,,,,,,,,,,,,,,,,,,,,,,,,,,,,,,,,,,,,,,,,,,,, _,, _
75-004-M Labour Statistics: Research Papers
75-005-M Labour Statistics: Technical Papers
71-607-X2017001 Labour Market Indicators, by province and census metropolitan area, seasonally adjusted
71-607-X2017002 Labour Market Indicators, by province, territory and economic region, unadjusted for seasonality

#### Tables

14-10-0190-01	(formerly CANSIM table 279-0029) Work absence of full-time employees by geography, annual
14-10-0191-01	(formerly CANSIM table 279-0030) Work absence of full-time employees by industry, annual
14-10-0193-01	(formerly CANSIM table 279-0032) Work absence of full-time employees by age group, annual
14-10-0194-01	(formerly CANSIM table 279-0033) Work absence of full-time employees by sex and presence of children, annual
14-10-0195-01	(formerly CANSIM table 279-0034) Work absence of full-time employees by job tenure, annual
14-10-0196-01	(formerly CANSIM table 279-0035) Work absence of full-time employees by public and private sector, annual
14-10-0197-01	(formerly CANSIM table 279-0036) Work absence of full-time employees by educational attainment, annual
14-10-0198-01	(formerly CANSIM table 279-0037) Work absence of full-time employees by establishment size, annual
14-10-0199-01	(formerly CANSIM table 279-0038) Work absence of full-time employees by job permanency, annual
14-10-0200-01	(formerly CANSIM table 279-0039) Work absence of full-time employees by union coverage, annual
14-10-0285-01	(formerly CANSIM table 279-0040) Work absence of full-time employees by occupation, annual
14-10-0017-01	(formerly CANSIM table 282-0001) Labour force characteristics by sex and detailed age group, monthly, unadjusted for seasonality
14-10-0017-02	(formerly CANSIM table 282-0001) Labour force characteristics by province, monthly, unadjusted for seasonality
14-10-0018-01	(formerly CANSIM table 282-0002) Labour force characteristics by sex and detailed age group, annual
14-10-0019-01	(formerly CANSIM table 282-0003) Labour force characteristics by educational attainment, monthly, unadjusted for seasonality
14-10-0020-01	(formerly CANSIM table 282-0004) Unemployment rate, participation rate and employment rate by educational attainment, annual
14-10-0021-01	(formerly CANSIM table 282-0005) Unemployment rate, participation rate, and employment rate by type of student during school months, monthly, unadjusted for seasonality
14-10-0286-01	(formerly CANSIM table 282-0006) Unemployment rate and employment rate by type of student during summer months, monthly, unadjusted for seasonality, last 5 months
14-10-0286-02	(formerly CANSIM table 282-0006) Labour force characteristics by type of student during summer months, monthly, unadjusted for seasonality
14-10-0286-03	(formerly CANSIM table 282-0006) Labour force characteristics by province and type of student during summer months, monthly, unadjusted for seasonality
14-10-0022-01	(formerly CANSIM table 282-0007) Labour force characteristics by industry, monthly, unadjusted for seasonality
14-10-0023-01	(formerly CANSIM table 282-0008) Labour force characteristics by industry, annual
14-10-0026-01	(formerly CANSIM table 282-0011) Employment by class of worker, monthly, unadjusted for seasonality
14-10-0027-01	(formerly CANSIM table 282-0012) Employment by class of worker, annual
14-10-0028-01	(formerly CANSIM table 282-0013) Part-time employment by reason, monthly, unadjusted for seasonality
14-10-0029-01	(formerly CANSIM table 282-0014) Part-time employment by reason, annual
14-10-0030-01	(formerly CANSIM table 282-0015) Usual hours worked by job type (main or all jobs), monthly, unadjusted for seasonality
14-10-0031-01	(formerly CANSIM table 282-0016) Usual hours worked by job type (main or all jobs), annual
14-10-0032-01	(formerly CANSIM table 282-0017) Actual hours worked by job type (main or all jobs), monthly, unadjusted for seasonality
14-10-0033-01	(formerly CANSIM table 282-0018) Actual hours worked by job type (main or all jobs), annual
14-10-0034-01	(formerly CANSIM table 282-0019) Usual hours worked by industry, monthly, unadjusted for seasonality
14-10-0035-01	(formerly CANSIM table 282-0020) Usual hours worked by industry, annual
14-10-0036-01	(formerly CANSIM table 282-0021) Actual hours worked by industry, monthly, unadjusted for seasonality
14-10-0037-01	(formerly CANSIM table 282-0022) Actual hours worked by industry, annual
14-10-0042-01	(formerly CANSIM table 282-0027) Average usual and actual hours worked in a reference week by type of work (full- and part-time), monthly, unadjusted for seasonality
14-10-0043-01	(formerly CANSIM table 282-0028) Average usual and actual hours worked in a reference week by type of work (full- and part-time), annual
14-10-0044-01	(formerly CANSIM table 282-0031) Multiple jobholders by industry, annual

14-10-0045-01 (formerly CANSIM table 282-0032) Multiple jobholders by industry, monthly, unadjusted for seasonality (formerly CANSIM table 282-0035) Multiple jobholders by usual hours worked at all jobs, monthly, unadjusted for seasonality 14-10-0048-01 14-10-0048-02 (formerly CANSIM table 282-0035) Multiple jobholders by usual hours worked at main job, monthly, unadjusted for seasonality 14-10-0049-01 (formerly CANSIM table 282-0036) Multiple jobholders by usual hours worked at all jobs, annual 14-10-0049-02 (formerly CANSIM table 282-0036) Multiple jobholders by usual hours worked at main job, annual 14-10-0050-01 (formerly CANSIM table 282-0037) Job tenure by type of work (full- and part-time), monthly, unadjusted for seasonality 14-10-0051-01 (formerly CANSIM table 282-0038) Job tenure by type of work (full- and part-time), annual (formerly CANSIM table 282-0041) Job tenure by industry, monthly, unadjusted for seasonality 14-10-0054-01 14-10-0055-01 (formerly CANSIM table 282-0042) Job tenure by industry, annual 14-10-0056-01 (formerly CANSIM table 282-0047) Duration of unemployment, monthly, unadjusted for seasonality 14-10-0057-01 (formerly CANSIM table 282-0048) Duration of unemployment, annual (formerly CANSIM table 282-0049) Unemployment by type of work sought and search method, monthly, unadjusted for seasonality 14-10-0058-01 (formerly CANSIM table 282-0050) Unemployment by type of work sought and search method, annual 14-10-0059-01 14-10-0060-01 (formerly CANSIM table 282-0051) Retirement age by class of worker, annual 14-10-0063-01 (formerly CANSIM table 282-0071) Employee wages by industry, monthly, unadjusted for seasonality 14-10-0064-01 (formerly CANSIM table 282-0072) Employee wages by industry, annual 14-10-0065-01 (formerly CANSIM table 282-0073) Employee wages by job permanency and union coverage, monthly, unadjusted for seasonality 14-10-0066-01 (formerly CANSIM table 282-0074) Employee wages by job permanency and union coverage, annual 14-10-0067-01 (formerly CANSIM table 282-0075) Employment by establishment size, monthly, unadjusted for seasonality 14-10-0068-01 (formerly CANSIM table 282-0076) Employment by establishment size, annual 14-10-0069-01 (formerly CANSIM table 282-0077) Union coverage by industry, monthly, unadjusted for seasonality 14-10-0070-01 (formerly CANSIM table 282-0078) Union coverage by industry, annual 14-10-0071-01 (formerly CANSIM table 282-0079) Job permanency (permanent and temporary) by industry, monthly, unadjusted for seasonality 14-10-0072-01 (formerly CANSIM table 282-0080) Job permanency (permanent and temporary) by industry, annual 14-10-0075-01 (formerly CANSIM table 282-0083) Employees working overtime (weekly) by industry, monthly, unadjusted for seasonality 14-10-0076-01 (formerly CANSIM table 282-0084) Employees working overtime (weekly) by industry, annual 14-10-0077-01 (formerly CANSIM table 282-0085) Supplementary unemployment rates, monthly, unadjusted for seasonality 14-10-0078-01 (formerly CANSIM table 282-0086) Supplementary unemployment rates, annual (formerly CANSIM table 282-0087) Labour force characteristics, monthly, seasonally adjusted and trend-cycle, last 5 months 14-10-0287-01 14-10-0287-02 (formerly CANSIM table 282-0087) Labour force characteristics by age group, monthly, seasonally adjusted (formerly CANSIM table 282-0087) Labour force characteristics by province, monthly, seasonally adjusted 14-10-0287-03 14-10-0355-01 (formerly CANSIM table 282-0088) Employment by industry, monthly, seasonally adjusted and unadjusted, last 5 months 14-10-0355-02 (formerly CANSIM table 282-0088) Employment by industry, monthly, seasonally adjusted 14-10-0288-01 (formerly CANSIM table 282-0089) Employment by class of worker, monthly, seasonally adjusted and unadjusted, last 5 months 14-10-0288-02 (formerly CANSIM table 282-0089) Employment by class of worker, monthly, seasonally adjusted 14-10-0289-01 (formerly CANSIM table 282-0092) Actual hours worked at main job by industry, monthly, seasonally adjusted, last 5 months 14-10-0289-02 (formerly CANSIM table 282-0092) Actual hours worked at main job by industry, monthly, seasonally adjusted 14-10-0291-01 (formerly CANSIM table 282-0094) Labour force characteristics by industry, monthly, seasonally adjusted, last 5 months 14-10-0291-02 (formerly CANSIM table 282-0094) Labour force characteristics by industry, monthly, seasonally adjusted 14-10-0081-01 (formerly CANSIM table 282-0095) Unemployment rate, participation rate, and employment rate by type of student during school months, annual 14-10-0292-01 (formerly CANSIM table 282-0100) Labour force characteristics by territory, three-month moving average, seasonally adjusted and unadjusted, last 5 months 14-10-0292-02 (formerly CANSIM table 282-0100) Labour force characteristics by territory, three-month moving average, seasonally adjusted 14-10-0082-01 (formerly CANSIM table 282-0101) Labour force characteristics by immigrant status, three-month moving average, unadjusted for seasonality 14-10-0083-01 (formerly CANSIM table 282-0102) Labour force characteristics by immigrant status, annual 14-10-0084-01 (formerly CANSIM table 282-0103) Labour force characteristics of immigrants by sex and age group, three-month moving average, unadjusted for seasonality 14-10-0085-01 (formerly CANSIM table 282-0104) Labour force characteristics of immigrants by sex and age group, annual 14-10-0086-01 (formerly CANSIM table 282-0105) Labour force characteristics of immigrants by educational attainment, three-month moving average, unadjusted for seasonality 14-10-0087-01 (formerly CANSIM table 282-0106) Labour force characteristics of immigrants by educational attainment, annual (formerly CANSIM table 282-0107) Labour force characteristics of immigrants by country of birth, three-month moving average, 14-10-0088-01 unadjusted for seasonality 14-10-0089-01 (formerly CANSIM table 282-0108) Labour force characteristics of immigrants by country of birth, annual (formerly CANSIM table 282-0122) Labour force characteristics by economic region, three-month moving average, unadjusted for seasonality, 14-10-0293-01 last 5 months 14-10-0293-02 (formerly CANSIM table 282-0122) Labour force characteristics by economic region, three-month moving average, unadjusted for seasonality 14-10-0090-01 (formerly CANSIM table 282-0123) Labour force characteristics by province, territory and economic region, annual 14-10-0091-01 (formerly CANSIM table 282-0124) Employment by industry, three-month moving average, unadjusted for seasonality, provinces and economic regions 14-10-0092-01 (formerly CANSIM table 282-0125) Employment by industry, annual, provinces and economic regions

14-10-0095-01 (formerly CANSIM table 282-0128) Labour force characteristics by census metropolitan area, three-month moving average, unadjusted for seasonality 14-10-0096-01 (formerly CANSIM table 282-0129) Labour force characteristics by census metropolitan area, annual 14-10-0097-01 (formerly CANSIM table 282-0130) Employment by industry, three-month moving average, unadjusted for seasonality, census metropolitan areas 14-10-0098-01 (formerly CANSIM table 282-0131) Employment by industry, annual, census metropolitan areas 14-10-0102-01 (formerly CANSIM table 282-0134) Labour force characteristics by census applomeration, annual (formerly CANSIM table 282-0135) Labour force characteristics by census metropolitan area, three-month moving average, 14-10-0294-01 seasonally adjusted and unadjusted, last 5 months 14-10-0294-02 (formerly CANSIM table 282-0135) Labour force characteristics by census metropolitan area, three-month moving average, seasonally adjusted 14-10-0295-01 (formerly CANSIM table 282-0136) Labour force characteristics by Montréal, Toronto and Vancouver census metropolitan areas, seasonally adjusted and unadjusted, last 5 months 14-10-0295-02 (formerly CANSIM table 282-0136) Labour force characteristics by Montréal, Toronto and Vancouver census metropolitan areas, monthly, seasonally adjusted (formerly CANSIM table 282-0137) Employment and unemployment rate, monthly, unadjusted for seasonality, population centres and rural areas 14-10-0105-01 14-10-0106-01 (formerly CANSIM table 282-0138) Employment and unemployment rate, annual, population centres and rural areas 14-10-0107-01 (formerly CANSIM table 282-0139) Employment by class of worker and industry, monthly, unadjusted for seasonality, population centres and rural areas 14-10-0108-01 (formerly CANSIM table 282-0140) Employment by class of worker and industry, annual, population centres and rural areas 14-10-0296-01 (formerly CANSIM table 282-0141) Labour force characteristics by occupation, monthly, unadjusted for seasonality 14-10-0297-01 (formerly CANSIM table 282-0142) Labour force characteristics by occupation, annual 14-10-0298-01 (formerly CANSIM table 282-0143) Usual hours worked by occupation, monthly, unadjusted for seasonality 14-10-0299-01 (formerly CANSIM table 282-0144) Usual hours worked by occupation, annual 14-10-0300-01 (formerly CANSIM table 282-0145) Actual hours worked by occupation, monthly, unadjusted for seasonality 14-10-0301-01 (formerly CANSIM table 282-0146) Actual hours worked by occupation, annual 14-10-0302-01 (formerly CANSIM table 282-0147) Multiple jobholders by occupation, monthly, unadjusted for seasonality 14-10-0303-01 (formerly CANSIM table 282-0148) Multiple jobholders by occupation, annual 14-10-0304-01 (formerly CANSIM table 282-0149) Job tenure by occupation, monthly, unadjusted for seasonality 14-10-0305-01 (formerly CANSIM table 282-0150) Job tenure by occupation, annual 14-10-0306-01 (formerly CANSIM table 282-0151) Employee wages by occupation, monthly, unadjusted for seasonality 14-10-0307-01 (formerly CANSIM table 282-0152) Employee wages by occupation, annual 14-10-0308-01 (formerly CANSIM table 282-0153) Employees working overtime (weekly) by occupation, monthly, unadjusted for seasonality 14-10-0309-01 (formerly CANSIM table 282-0154) Employees working overtime (weekly) by occupation, annual 14-10-0310-01 (formerly CANSIM table 282-0155) Employment by occupation, monthly, seasonally adjusted, last 5 months 14-10-0310-02 (formerly CANSIM table 282-0155) Employment by occupation, monthly, seasonally adjusted 14-10-0311-01 (formerly CANSIM table 282-0156) Employment by economic regions and occupation, three-month moving average, unadjusted for seasonality (formerly CANSIM table 282-0157) Employment by economic regions and occupation, annual 14-10-0312-01 14-10-0313-01 (formerly CANSIM table 282-0158) Employment by census metropolitan areas and occupation, three-month moving average, unadjusted for seasonality 14-10-0314-01 (formerly CANSIM table 282-0159) Employment by census metropolitan areas and occupation, annual 14-10-0315-01 (formerly CANSIM table 282-0160) Weekly wage distributions by occupation, monthly, unadjusted for seasonality 14-10-0316-01 (formerly CANSIM table 282-0161) Weekly wage distributions by occupation, annual 14-10-0317-01 (formerly CANSIM table 282-0162) Hourly wage distributions by occupation, monthly, unadjusted for seasonality 14-10-0318-01 (formerly CANSIM table 282-0163) Hourly wage distributions by occupation, annual 14-10-0319-01 (formerly CANSIM table 282-0164) Union status by occupation 14-10-0104-01 (formerly CANSIM table 282-0165) Employment by Aboriginal group and occupation 14-10-0363-01 (formerly CANSIM table 282-0166) Employment by Aboriginal group and occupation, selected provinces and regions 14-10-0320-01 (formerly CANSIM table 282-0167) Average usual hours and wages by selected characteristics, monthly, unadjusted for seasonality, last 5 months 14-10-0320-02 (formerly CANSIM table 282-0167) Average usual hours and wages by selected characteristics, monthly, unadjusted for seasonality 14-10-0354-01 (formerly CANSIM table 282-0168) Regional unemployment rates used by the Employment Insurance program, three-month moving average, seasonally adjusted 14-10-0109-01 (formerly CANSIM table 282-0200) Weekly wage distributions by type of work, monthly, unadjusted for seasonality 14-10-0110-01 (formerly CANSIM table 282-0201) Weekly wage distributions by type of work, annual 14-10-0113-01 (formerly CANSIM table 282-0204) Hourly wage distributions by type of work, monthly, unadjusted for seasonality 14-10-0114-01 (formerly CANSIM table 282-0205) Hourly wage distributions by type of work, annual 14-10-0117-01 (formerly CANSIM table 282-0208) Labour force characteristics by educational degree, monthly, unadjusted for seasonality 14-10-0118-01 (formerly CANSIM table 282-0209) Labour force characteristics by educational degree, annual 14-10-0119-01 (formerly CANSIM table 282-0210) Labour force characteristics by family age composition, monthly, unadjusted for seasonality 14-10-0120-01 (formerly CANSIM table 282-0211) Labour force characteristics by family age composition, annual 14-10-0121-01 (formerly CANSIM table 282-0212) Hours lost by reason of absence, monthly, unadjusted for seasonality 14-10-0122-01 (formerly CANSIM table 282-0213) Hours lost by reason of absence, annual 14-10-0123-01 (formerly CANSIM table 282-0214) Activity prior to unemployment, monthly, unadjusted for seasonality 14-10-0124-01 (formerly CANSIM table 282-0215) Activity prior to unemployment, annual

14-10-0125-01	(formerly CANSIM table 282-0216) Reason for leaving job during previous year, monthly, unadjusted for seasonality
14-10-0126-01	(formerly CANSIM table 282-0217) Reason for leaving job during previous year, annual
14-10-0127-01	(formerly CANSIM table 282-0218) Reason for not looking for work, monthly, unadjusted for seasonality
14-10-0128-01	(formerly CANSIM table 282-0219) Reason for not looking for work, annual
14-10-0129-01	(formerly CANSIM table 282-0220) Union status by geography
14-10-0130-01	(formerly CANSIM table 282-0221) Union status by education level
14-10-0132-01	(formerly CANSIM table 282-0223) Union status by industry
14-10-0133-01	(formerly CANSIM table 282-0224) Union status by establishment size
14-10-0134-01	(formerly CANSIM table 282-0225) Average weekly earnings, average hourly wage rate and average usual weekly hours by union status, annual
14-10-0364-01	(formerly CANSIM table 282-0226) Labour force characteristics by province, region and Aboriginal group
14-10-0365-01	(formerly CANSIM table 282-0227) Labour force characteristics by region and detailed Aboriginal group
14-10-0359-01	(formerly CANSIM table 282-0228) Labour force characteristics by Aboriginal group and educational attainment
14-10-0366-01	(formerly CANSIM table 282-0229) Employment by Aboriginal group and industry
14-10-0367-01	(formerly CANSIM table 282-0230) Employment by geography, Aboriginal group and industry
14-10-0370-01	(formerly CANSIM table 282-0233) Average hourly and weekly wages and average usual weekly hours by Aboriginal group

#### Survey

3701	Labour Force Survey	

#### Summary tables

Effective June 4, 2018, all but two summary tables were discontinued:

Canada: Economic and financial data

Latest statistics

Table replacements are provided below.

#### **Tables**

Average hourly wages of employees by selected characteristics and occupation, unadjusted data, by province (monthly) was replaced by table 14-10-0320-02. Days lost per worker by industry and sex was replaced by table 14-10-0191-01. People employed, by educational attainment was replaced by table 14-10-0020-01. Reasons for part-time work by sex and age group was replaced by table 14-10-0029-01. Self-employment, historical summary was replaced by table 14-10-0027-01. Employment by age, sex, type of work, class of worker and province (monthly) was replaced by table 14-10-0288-02. Actual hours worked per week by industry, seasonally adjusted (monthly) was replaced by table 14-10-0289-02. Labour force characteristics, unadjusted, by territory (3 month moving average) was replaced by table 14-10-0292-01. Employment by industry and sex was replaced by table 14-10-0023-01. Full-time and part-time employment by sex and age group was replaced by table 14-10-0018-01. Labour force characteristics by age and sex was replaced by table 14-10-0018-01. Labour force characteristics by immigrant status of population aged 25 to 54, and by educational attainment was replaced by table 14-10-0087-01. Labour force characteristics by immigrant status, by detailed age group was replaced by table 14-10-0085-01. Labour force characteristics by immigrant status of population aged 25 to 54, by country of birth was replaced by table 14-10-0089-01. Days lost per worker due to illness or disability, by sex, by province was replaced by table 14-10-0190-01. Employment by industry was replaced by table 14-10-0023-01. Labour force characteristics, seasonally adjusted, by province (monthly) was replaced by table 14-10-0287-03. Labour force characteristics, unadjusted, by province (monthly) was replaced by table 14-10-0017-02. Labour force, employment and unemployment, levels and rates, by province was replaced by table 14-10-0018-01. Economic indicators, by province and territory (monthly and quarterly) was replaced by summary table Canada: Economic and financial data. Days lost per worker by reason, by provinces was replaced by table 14-10-0190-01. Labour force characteristics, seasonally adjusted, by census metropolitan area (3 month moving average) was replaced by table 14-10-0294-02. Labour force characteristics, unadjusted, by economic region (3 month moving average) was replaced by table 14-10-0293-02. Distribution of employed people, by industry, by province was replaced by table 14-10-0023-01. Employment by major industry group, seasonally adjusted, by province (monthly) was replaced by table 14-10-0355-02. Labour force characteristics was replaced by table 14-10-0037-01. Labour force characteristics, unadjusted, by census metropolitan area (3 month moving average) was replaced by table 14-10-0294-01. Labour force characteristics, population 15 years and older, by census metropolitan area was replaced by table 14-10-0096-01. Labour force characteristics, population 15 years and older, by economic region, by province was replaced by table 14-10-0090-01. Labour force characteristics by sex and age group was replaced by table 14-10-0018-01. Labour force characteristics by immigrant status of population aged 25 to 54, by province was replaced by table 14-10-0083-01.