CANADA C.B.J. DEPARTMENT OF TRADE AND COMMERCE DOMINION BUREAU OF STATISTICS AGRICULTURAL BRANCH

The Royal Bank of Ganada

JUN 30 1976

lette strage,

SUMMARY

of

COLD STORAGE REPORTS 1933

Holdings of Food Commodities in Cold Storage Warehouses and in Process of Chre

Published by Authority of the Hon. H.H. Stevens, M.P., Minister of Trade and Commerce.

> OTTAWA 1934

664.8 C166 1933.

664.8 C16b 1933.

()

Feb. 2 139. Julos.

From time to time, inquiries are made regarding the variations which occur in cold storage data in the different reports issued by the Dominion Bureau of Statistics. Apparently comparisons are made between the monthly reports and the report for the year, assuming that the final report should be the same as the monthly report.

Variations do occur and are largely attributable to two

causes:

- Reports made to the Bureau are frequently too late for the first report (on the 10th), and sometimes too late for the second monthly report (on the 12th); consequently final figures do not appear until the end of the year.
- Unclassified reports.
 Occasionally reports are made by wire and not classified in accordance with the standard form.

Reports may be obtained by wire when the written report has not come in. In the case of large firms this course is usually followed, but to carry out this plan with every firm would make the cost so excessive that the results would not warrant the expense.


The same situation exists with unclassified reports. If the holdings are large, the firm is wired for a classified report, but many of the concerns sending in such reports are relatively small, so that again the expense of wiring would be out of proportion to the value of the returns. The July report may be taken as an example of how this may occur. Owing to a misunderstanding, eggs, were reported by one firm in boxes instead of in dozens, making a difference of over 250,000 dozen. Similarly in the month of January a quantity of pork was reported as unfrozen which after an investigation was found to be frozen, making a difference of nearly a million pounds in the final figure.

In the annual statement herewith we have indicated with a symbol set opposite each item that the figure is revised, i.e. differing from the second monthly report. Particular attention might be drawn to the increased butter holdings for January and February. This was due to the extension of the cold storage list to include creameries equipped with mechanical refrigeration. These holdings were included in the monthly reports issued since March 1. The annual report revises the two previous months and makes the data complete for the whole year. This revision is responsible for a variation of 1,231,800 pounds of butter in January and a difference of 1,034,581 pounds in February.

In the following summary is given the number of firms that did not report butter stocks in time for the second monthly return issued by the Bureau, but having done so later, their holdings are included in the annual statement for 1933:

January	February	March	April	May	June
75	77	19	16	9	16
July	August	September	October	November	December
25	12	26	14	12	12

In the first two months of the year it will be noticed that an unusual number of reports were outstanding. At that time, the smaller creameries were not required to make reports. With the extension of the work from March 1 to cover creameries with mechanical refrigeration, the list has steadily grown. It has now reached a total of 110 creameries that made no returns to the Bureau in 1952.



DEPARTMENT OF TRADE AND COMMERCE DOMINION BUREAU OF STATISTICS - CANADA AGRICULTURAL BRANCH


(Issued January &, 1934, at 12 nccn)

Dominion Statistician:	R.	H.	. Coats, B.A., F.S.S. (Hon.), F.R.S.C.
Chief: Agricultural Branch:	Τ.	W.	. Grindley, Ph.D.

SUMMARY OF HOLDINGS OF FOOD COMMODITIES IN COLD STORAGE WAREHOUSES, / ND IN PROCESS OF CURE, ETC. THE FIRST BUSINESS DAY OF EACH MONTH FROM JANUARY 1, 1933 TO DECEMBER 1, 1933.

			January Lb. or Doz.		February Lb. or Doz.	March Lb. or Doz.
BUTTER .	- Creamery Dairy	x	21,619,881 68,963	x	16,510,230 45,085	x 9,711,322 19,354
CHEESE		x	13,279,857	x	11,649,769	x 10,577,535
EGGS -	- Cold Storage Fresh	x x	1,258,124 278,443	x x	433,172 654,843	87,763 x 266,932
	Frozen	x	3,792,249		3,524,092	3,269,654
PORK .	- Fresh frozen Fresh, not frozen Cured, dry salted	x x	12,697,435 3,347,678 460,545		14,147,647 3,769,946 514,233	15,688,070 3,707,417 660,582
	Cured, sweet pickled In process of cure		6,219,214 6,827,326	x	5,034,356 7,884,170	5,133,714 9,164,073
	TOTAL	-	29,552,198	x	31,350,352	34,353,856
LARD -	- Pure and Prime Steam		2,326,624	x	2,653,790	2,831,181
BEEF -	- Fresh frozen Fresh, not frozen Cured In process of cure	X	5,113,853 3,420,795 222,042 183,544	x	4,638,845 4,655,442 228,906 113,791	3,887,966 4,274,861 303,412 188,631
	TOTAL	x	8,940,234	x	9,636,984	8,654,870
VEAL .	- Fresh frozen Fresh, not frozen T O T A L		701,574 179,933 881,507		334,522 247,092 581,614	178,315 258,423 436,738
MUTTON 8	k LAMB - Frozen Not frozen	x	5,046,037 247,200		3,733,297 275,967	2,556,118 288,392
	TOTAL	x	5,293,237		4,009,264	2,844,510
POULTRY	- Broilers Chickens Fowl Ducks Geese Turkeys Unclassified		164,241 2,684,523 800,927 303,742 150,435 2,866,040 1,370,831		147,895 2,666,144 739,145 220,712 118,617 2,209,097 1,128,122	114,014 2,458,529 619,414 190,172 100,613 1,959,287 1,021,061
	TOTAL		8,340,739		7,229,732	6,463,090


Note: x Revised.



Cold Storage Holdings - Continued.			
serve accurate the constructor.	January	February	March
	Lb.	Lb.	Lb.
FISH - Fresh Frozen			
Cod - Whole	593,023	541,990 x	453,949
		266,573	164,625
Ocd - Fillets	260,063	302,365	209,061
Haddock - Whole	286,812		135,380
Haddock - Fillets	213,344 2,543,266	202,487 1,439,575	1,184,835
Falibut			
Herring	4,106,123	5,691,212 x 393,385 x	2,906,199 249,246
Macherol	698,276 4,917,515	393,385 x 3,908,458	2,783,697
Salmon Smolts	142.399	220,927	175,154
Trout	243,181	175,167	127,652
Thitefish	455,474	589,219	633,492
	(:.)	1	901
Squid		(a) x 2.313,956 x	
Ochor	2,661,243	6,010,000 X	1,591,193
TOTAL.	17,120,719	34,045.814 x	10,615,334
PISH - Bmoked and Other Variaties			
Cod - Whole	700,619	640,090	435,919
Cod - Fillets	825,515	469;773	292,744
Haddock - Whole	636,886	509,079	517,107
Haddock - Fillets	332,646	413,349	245,683
Halibut	34,842	18,637	(a)
Herring	2,086,382	2,010,222	1,739,490
Hackerel	6,026	2.887	2,221
Salmon	220,327	136,688	73,383
Smelts	(a)	(a)	-
Prout	(a)	(a)	(a)
Whitefish	(a)	(a)	0 m
Other	1,890,767	1,759,330	1,485,447
TOTAL	6,734,010	5,960,055	4,791,994
		ante filmation de la contena ago en la comune con o recurso any la contena de contena de la contena de contena	
Apples - Barrels	x 87,382	64,749	42,271
Boxes	x 600.842	x 438,008	271,780
		an anny othe	571,100
Contenand Whole Mills Double	03.7 60.5		
Condensed Whole Milk - Pounds	x 817,878	977,886	775,140
Condensed Skim Milk - "."	326,718	299,001	168,491
istaporadoa mita	x 9,034,831	7,399,723	5,405,575
HIGHE MITH I ONGEI	706,876	691,712	571,945
STAR DETE TOMAGE	x 2,002,615	2,046,740	1,896,902
C. Call I OWGET	x 10,795	15,178	12,138
Casein "	x 229,603	215,267	190,678

- 2 -

Note: x Revised. (a) Included in "Other".




Cold Storage Holdings - Continued.		April Lb. or Doz.	May Lb. or Doz.		June Lb. or Doz.
BUTTER - Creamery	x	3,531,835	x 1,965,805	x	5,352,563
Dairy	x	9,676	6,683	x	41,111
Durry		-,			
CHEESE	x	8,524,814	7,542,780	x	8,856,711
EGGS - Cold storage	x	278,973	4,041,345		11,507,606
Fresh	x	454,959	632,086	x	483,881
Frozen	x	2,920,425	2,700,828		3,084,987
PORK - Fresh frozen		14,319,819	17,951,781	x	18,574,789
		3,276,965	3,902,962	x	3,398,653
Fresh, not frozen		871,715	905,274	x	1,302,260
Cured, dry salted Cured, sweet pickled		5,792,400	6,712,554	x	5,894,850
		10,633,337	9,536,206	x	11,018,655
In process of cure		20,000,001	0,000,000	~	,010,000
TOTAL		34,894,236	39,008,777	x	40,189,207
LARD - Prime and Prime Steam		2,526,802	4,159,059	x	5,595,629
BEEF - Fresh frozen		3,679,046	3,441,034	x	3,120,650
Fresh, not frozen		4,674,405	3,904,765		4,426,068
Cured		156,189	61,617		328,659
In process of cure		173,115	224,919		185,630
TOTAL		8,682,755	7,632,335	x	8,061,007
		195 540	R (0, 10)		
VEAL - Fresh frozen		173,369	369,184	x	625,740
Fresh, not frozen		443,826	530,058		585,485
TOTAL		617,195	899,242	x	1,211,225
MUTTON & LAMB - Frozen		1,987,591	x 919,913	x	619,522
Not frozen		1,567,551	x 140,054	~	176,939
				-	
TOTAL		2,171,906	1,059,967	x	796,461
POULTRY - Broilers		86,318	84,063		75,468
Chickens		1,981,766	1,236,009	x	990,182
Fowl		469,564	265,859	х	255,954
Ducks		161,405	116,132		128,975
Geese		89,621	82,445		85,870
Turkeys		2,246,585	1,449,154	x	1,579,323
Unclassified		236,652	149,423	x	125,368
TOTAL		5,271,911	3,383,085	x	3,241,140

.

4

•

Note: Revised.



Cold Storage Holdings - Continued.		April	May	June
FISH - Fresh Frozen		Lb.	Lb.	Lb.
Cod - Whole Cod - Fillets Haddock - Whole Haddock - Fillets Halibut Herring Mackerel Salmon Smelts Trout Whitefish Squid Other	x	$\begin{array}{c} 373,301\\ 145,998\\ 143,502\\ 74,403\\ 813,750\\ 2,267,707\\ 110,258\\ 1,462,409\\ 20,331\\ 61,128\\ 514,919\\ (a)\\ 1,337,053\\ \end{array}$	319,654 138,848 136,101 200,510 870,715 2,073,110 35,244 722,638 2,739 26,184 398,044 (a) 1,015,737	315,347 83,457 130,212 103,265 1,327,926 2,014,140 56,408 536,785 23,694 22,807 327,709 149 896,191

x "

7,324,759

5,939,524

5,838,090


TOTAL

4

.

FISH - Smoked and Other Varieties				
Cod - Whole		201,630	259,831	256,951
Cod - Fillets		232,622	395,773	466,365
Haddock - Whole		221,932	455,251	386,636
Haddock - Fillets	x	345,490	368,394	355,916
Halibut		19,270	540	6,694
Herring		1,516,612	1,466,096	1,375,634
Mackerel		1,463	3,377	3,694
Salmon		54,425	36,745	115,323
Smelts		(a)	(a)	-
Trout		(a)	(a)	(a)
Whitefish		-	(a)	(a)
Other		1,190,283	1,133,066	1,053,982
TOTAL	x	3,783,727	4,119,073	4,021,195
Apples - Barrels		17,262	8,110	2,420
Boxes		144,376	69,646	39,698
Condensed Whole Milk - Pounds		506,123	650,923	746,294
Condensed Skim Milk - "		154,008	95,104	93,470
Evaporated Whole Milk "		3,142,168	3,870,319	5,426,578
Whole Milk Powder "		418,124	314,874	300,905
Skim Milk Powder "		1,742,761	x 1,558,435	1,822,563
Cream Powder "		8,983	8,368	4,607
Casein		173,520	191,885	125,300


Note: x - Revised (a) Included in "Other".



Cold Storage Holdings - Continued.	July	August	September
	Lb. or Doz.	Lb. or Doz.	Lb. or Doz.
BUTTER - Creamery	x 20,263,866	x 34,320,868	x 42,019,708
Dairy	x 213,077	x 389,199	398,897
CHEESE	x 17,148,746	x 25,498,088	x 33,009,493
EGGS - Cold storage	x 13,842,930	x 14,222,153	x 14,598,148
Fresh	x 912,606	x 870,005	x 773,586
Frozen	x 3,310,508	3,322,359	3,467,158
PORK - Fresh frozen	x 15,762,220	x 13,014,385	x 9,476,138
Fresh, not frozen	x 3,133,576	x 2,480,192	x 1,946,580
Cured, dry salted	x 728,383	x 396,168	x 658,536
Cured, sweet pickled	x 6,402,977	x 5,770,019	x 4,635,685
In process of cure	11,015,178	10,885,228	9,895,153
TOTAL	x 37,042,334	x 32,545,992	x 26,612,092
LARD - Prime and Pure Steam	x 6,002,429	x 5,570,559	x 4,477,895
BEEF - Fresh frozen	x 2,779,769	x 3,055,637	x 3,795,869
Fresh, hot frozen	x 3,704,457	x 4,083,489	4,812,970
Cufed	x 210,092	x 357,522	308,211
In process of cure	202,809	234,532	160,499
TOTAL	x 6,897,127	x 7,731,180	x 9,077,549
VEAL - Fresh frozen	x 708,634	x 873,663	x 959,901
Fresh, not frozen	x 612,022	509,558	502,544
TOTAL	x 1,320,656	x 1,383,221	x 1,462,445
MUTTON AND LAMB - Frozen	x 510,472	x 428,488	x 616,228
Not frozen	x 212,462	396,471	421,978
TOTAL	x 722,934	x 824,959	x 1,038,206
POULTRY - Broilers	114,626	171,364	271,642
Chickens	x 596,086	x 680,560	454,671
Fowl	x 357,260	x 286,549	451,875
Ducks	x 141,006	156,976	161,444
Geese	58,928	x 56,847	x 44,311
Turkeys	x 1,353,262	x 1,128,493	x 861,042
Unclassified	95,902	x 115,146	81,560
TOTAL	x 2,717,070	x 2,595,935	x 2,326,545

Note: x Revised.

- 5 -




.

		July	August		September
		Lb.	Lb.		Lb.
		TD.			
FISH - Fresh frozen					
(-) <u>(1)</u> -) -	x	285,812	282,774		282,172
Cod - Whole	A	109,057	121,776		110,793
Cod - Fillets			114,035		130,773
Haddock - Whole		139,412	187,805		153,749
Haddock - Fillets		156,279	x 3,395,906	~	3,788,346
Halibut	x	/ /			4,722,898
Herring	x	2,184,823		~	1,379,860
Mackerel	x	678,462	1,487,794		
Salmon	x	1,071,808	1,970,660		2,693,586
Smelts	x	26,816	15,802		16,126
Trout		22,801	13,275		18,351
Whitefish	х	431,354	500,223	x	499,808
Squid		(a)	1,071		18,886
Other	x	1,288,582	1,585,949	x	2,005,991
TOTAL		8,784,366	13,447,226	x	15,821,339
FISH - Smoked and Other Varieties Cod - Whole Cod - Fillets Haddock - Whole Haddock - Fillets	x x x x x	275,781 540,640 384,101 350,172	381,235 489,483 336,014 327,192		278,733 438,212 147,354 468,291
Halibut		(a)	267		(a)
Herring	х	1,250,746	612,911		1,599,451
Mackerel	x	906	1,847		2,202
Salmon	х	549,950	1,064,997		1,041,499
Smelts		-	-		
Trout		(a)	(a)		(a)
Whitefish		(a)	(a)		(a)
Other	x	1,316,889	1,705,585		1,714,050
TOTAL	x	4,669,185	4,919,531		5,689,792
Apples - Barrels		556	188		323
- Boxes	x	7,269	2,082	x	3,814
Condensed Whole Milk Pounds	x	692,572	672,055		649,350
Condensed Skim Milk "	x	265,444	310,766	x	353,296
Evaporated Whole Milk "	x	8,234,299	8,280,139		8,029,352
Whole Milk Powder "		541,728	x 222,069	x	857,696
Skim Milk Powder "	x	1,873,745	x 1,924,458	x	1,917,550
Cream Powder "		5,344	x 1,546	~	
Casein "	х	96,864			10,101
	-d'h-	00,004	x 124,324		61,127


Note: (a) Included in "Other".

x Revised



			October Lb. or Doz.	November Lb. or Doz.		December Lb. or Doz.
BUTTER .	- Creamery Dairy	x x	40,461,485 411,339	x 37,544,878 403,243	x	29,088,920 330,196
CHEESE		x	31,462,460	x 27,426,187	x	16,612,478
EGGS -	- Cold storage	х	13,211,740	x 9,130,467	x	4,200,545
	Fresh	x	579,630	316,103		191,503 2,513,802
	Frozen	x	3,190,521	2,805,882		6,010,006
PORK	- Fresh frozen	x	5,499,786	x 3,988,372		5,607,080
	Fresh, not frozen	x	2,255,742	x 2,589,733	x	4,256,677 990,416
	Cured, dry salted Cured, sweet pickled	x x	667,945 4,473,606	x 972,907 x 4,005,222	x	4,230,513
	In process of cure	~	8,807,103		x	9,431,627
	TOTAL	x	21,704,182	x 20,111,000	X	24,516,313
LARD	Pure and Prime Steam	x	2,278,766	1,943,341	x	1,604,530
BEEF	- Fresh frozen		5,742,934	8,586,284		12,036,626
	Fresh, not frozen		5,296,494	x 5,473,568	x	
	Cured		201,687	214,493		113,573
	In process of cure		140,971	137,881		194,359
	TOTAL	x	11,382,086	x 14,412,226	x	17,970,586
VEAL .	- Fresh frozen	X	888,484	1,084,330		1,329,803
	Fresh, not frozen		659,821	648,436		397,861
	TOTAL	x	1,548,305	1,732,766		1,727,664
MITTON	& LAMB - Frozen	x	1,799,696	5,995,073		7,283,414
	Not frozen		567,297	549,236		257,310
	TOTAL	x	2,366,993	6,544,309		7,540,724
DOIL DDA	- Broilers		273,337	253,007	x	230,513
TOODINI	Chickens		560,079	936,370	x	2,391,941
	Fowl		736,009	1,015,098	x	1,427,693
	Ducks		158,218	161,657	x	169,411
	Geese	х	35,945	24,354	x	212,281
	Turkeys	x	622,980	274,882	х	1,048,409
	Unclassified	-	132,033	136,515	х	571,252

Note:x Revised.



.

- War

			October	November	December
			Lb.	Lb.	Lb.
FISH - Fresh Frozen					
Cod - Whole		x	373,941	491,114	x 600,384
Cod - Fillets			196,067	256,947	x 237,275
Haddock - Whole			198,057	211,012	180,199
Haddock ~ Fillets			161,780	200,341	176,666
Halibut		x	3,492,842	x 3,094,799	x 2,297,799
Herring		x	4,314,586	4,018,500	x 3,936,986
Mackerel		x	1,402,156	1,177,445	x 869,208
Salmon		x	4,098,670	4,902,129	x 4,606,304
Smelts		x	22,099	124,019	61,971
Trout			19,736	87,422	193,884
Whitefish			507,444	347,078	x 259,233
Squid			24,584	(a)	(a)
Other			2,240,033	2,731,569	x 1,851,694
TOTAL		x	17,051,995	x 17,342,375	15,271,603
FISH - Smoked and Other Va Cod - Whole Cod - Fillets Haddock - Whole Haddock - Fillets Halibut Herring Mackerel Salmon Smelts Trout Whitefish Other	rieties		503,288 484,357 233,512 332,899 (a) $1,704,5852,944828,941(a)(a)(a)1,951,141$	508,840 398,184 196,855 446,731 (a) 1,633,165 3,729 639,090 (a) (a) (a) 2,206,589	160,601 309,968 195,614 518,319 (a) 1,448,900 1,711 530,202 (a) 1,764,236
TOTAL			6,041,667	6,033,183	4,929,551
Applan Depusie		_	9 30F	07 745	00 019
Apples - Barrels Boxes		x	8,305 46,474	x 87,745 x 413,973	88,042 x 523,277
10.00			10 9 1 1 1		
Condensed Whole Milk	Pounds		527,460	617,654	565,192
Condensed Skim Milk	11 UI		358,221	121,626	332,632
Evaporated Whole Milk	11		9,411,314	9,335,087	7,866,378
Whole Milk Powder	11	x	793,926	711,295	583,842
Skim Milk Powder	21	x	1,668,602	1,337,855	896,137
Cream Powder	11	~	13,037	11,238	10,827
	11				
Casein		x	62,794	59,731	35,109

- 8 -

Note: x - Revised. (a) Included in "Other".

5/1/34/M.

