# **EXPRESS STATISTICS**

OF THE

# DOMINION OF CANADA

FOR THE

YEAR ENDED JUNE 30

1913

A. W. CAMPBELL,


Depola Minister of the Department of Radways and Cana's

PRINTED BY ORDER OF PARLIAMENT



OTTAWA
PRINTED BY C. H. PARMELEE, PRINTER TO THE KING'S MOST
EXCELLENT MAJESTY

1914




To Field Marshal His Royal Highness Prince Arthur William Patrick Albert, Duke of Connaught and of Strathearn, and Earl of Sussex, in the Peerage of the United Kingdom, Prince of the United Kingdom of Great Britain and Ireland, Duke of Saxony, Prince of Saxe-Coburg and Gotha; Knight of the Most Noble Order of the Garter; Knight of the Most Ancient and Most Noble Order of the Thistle; Knight of the Most Illustrious Order of Saint Patrick; one of His Majesty's Most Honourable Privy Council; First and Principal Knight Grand Cross and Great Master of the Most Honourable Order of the Bath; Knight Grand Commander of the Most Exalted Order of the Star of India; Knight Grand Cross of the Most Distinguished Order of Saint Michael and Saint George; Knight Grand Commander of the Most Eminent Order of the Indian Empire; Knight Grand Cross of the Royal Victorian Order; Personal Aide-de-camp to His Majesty the King; Governor General and Commander-in-Chief of the Dominion of Canada.

# MAY IT PLEASE YOUR ROYAL HIGHNESS,-

The undersigned has the honour to present to your Royal Highness Express Statistics for the year ended June 30, 1913.

F. COCHRANE,

Minister of Railways and Canals.



To the Honourable F. Cochrane,
Minister of Railways and Canals.


Sir,—I have the honour to submit the report of the Comptroller of Statistics in relation to the operations of Express Companies in the Dominion of Canada for the year ended June 30, 1913.

I have the honour to be, sir,

Your obedient servant,

A. W. CAMPBELL,

Deputy Minister of Railways and Canals



# Office of the Comptroller of Statistics, Ottawa, December 26, 1913.

A. W. CAMPBELL, Esq., C.E., Deputy Minister of Railways and Canals.

Sir,—I have the honour to submit herewith Express Statistics for the year ended June 30, 1913.

Returns were received from the following companies operating in Canada:

The Canadian Express Conpany. The Dominion Express Company.

The Canadian Northern Express Company.

The American Express Company.
The United States Express Company.
The National Express Company.
The Great Northern Express Company.
Wells, Fargo and Company.

The British America Express Company.

## HISTORICAL DATA.

Following is a summary of the more important facts relating to the history and organization of the various reporting companies:—

## CANADIAN EXPRESS COMPANY.

This Company was organized on February 16, 1865, under authority of 27

and 28 Vic., cap. 23.

It has an authorized capital stock of 30,000 shares, of \$100 each, of which 17,052 have been issued and are outstanding. The cash realized from the sale of these shares is reported at \$865,200. The purchase of the capital stock of the Company by the Grand Trunk Railway Company was effected in 1891 by the payment of \$660,000 in cash. The total capital liability at the time was \$1,500,000. Since then the capital stock has been increased to \$1,705,200. Stock to the amount of \$205,200 was issued for real property and equipment. The company does not report a dividend. All the stock is held in trust for the Grand Trunk Railway Company by Messrs. A. W. Smithers, E. J. Chamberlin, John Pullen, W. Wainwright, Frank Scott, M. M. Reynolds and Hugh Paton. These gentlemen, with the exception of Mr. Smithers, constitute the Directorate of the Company.

The officers of the Company on June 30 were:—Chairman of the Board, Mr. E. J. Chamberlin; President, Mr. John Pullen; Secretary-treasurer, Mr. Frank Scott; General Solicitor, Mr. W. H. Biggar; General Auditor, Mr. W.

W. Williamson. The headquarters of the Company are at Montreal.

The operations of the Canadian Express Company are chiefly over the Grand Trunk Railway System and the Canadian Government Railway System. It has a total operating mileage of 7,184.

#### THE DOMINION EXPRESS COMPANY.

The Dominion Express Company was organized on May 23, 1873, under

36 Vic., cap. 113.

The capital stock of the Company amounts to \$2,000,000, divided into 20,000 shares of the par value of \$100 each, all of which is outstanding. Following are the Directors:—Sir T. G. Shaughnessy, Messrs. W. S. Stout, R. B. Angus, R. Paton McLea and C. R. Hosmer. These directors are trustees of the entire stock of the Company for the Canadian Pacific Railway Company. A dividend on the capital stock, at the rate of 10 per cent per annum, was declared on June 30.

The officers of the Company are:—President and General Manager, Mr. W. S. Stout; Vice-President, Mr. R. Paton McLea; Secretary, Mr. H. C. Oswald; Treasurer, Mr. G. A. Newman; General Auditor, Mr. W. H. Plant. The head

office of the Company is in Toronto.

The Company carries on business over the lines of the Canadian Pacific Railway Company and many connecting roads, and has an operating mileage of 15,430 over steam and electric railways, 1,236 by inland steamboats, 100 by stage lines, and 16,590 by steamers on the Atlantic and Pacific.

#### THE CANADIAN NORTHERN EXPRESS COMPANY.

The Canadian Northern Express Company was organized on June 13, 1902.

under a special Act of Parliament, 2 Edward VII, cap. 49.

The Company has an authorized capital stock of \$1,000,000, eonsisting of 10,000 shares of the par value of \$100 each. All this stock was outstanding on June 30. A dividend, amounting to \$954,356.06, was declared during the year, which was "transferred to the Canadian Northern Railway Express Company"—a separate organization from the Canadian Northern Express Company—"holders of the capital stock of this Company, to pay interest on first mortgage gold bonds and dividends on capital stock of the holding Company."

The Directors of the Company on June 30 were:—Sir William Maekenzie

Sir Donald Mann, Mr. R. J. Mackenzie and Mr. Z. A. Lash.

The officers of the Company on June 30 were:—President, Sir William MacKenzie; Vice-President, Sir Donald Mann; Third Vice-President Mr. D. B. Hanna; Secretary, Mr. R. P. Ormsby; Treasurer, Mr. L. W. Mitchell; Chief Solicitor, Mr. G. G. Ruel; General Counsel, Hon. F. H. Phippen, K.C.; Auditor, Mr. J. D. Morton; General Superintendent, Mr. W. C. Muir, and Superintendent Mr. C. A. Cunningham.

The Company operates chiefly over the Canadian Northern Railway,

and had a mileage on June 30 of 5,762.

The headquarters of the Company are at Toronto. The General Superintendent is located at Winnupeg.

#### THE AMERICAN EXPRESS COMPANY.

The American Express Company was organized under the common law of the State of New York, on March 18, 1850, and November 15, 1859, as a joint stock association. It is a consolidated Company, the American Express Company and the Merchants Union Express Company having been merged under articles of agreement, dated November 25, 1868. The New England Despatch Company, a corporation operating under the laws of Massachusetts, was purchased in 1891 by the American Express Company, and, while its corporate existence has been maintained, its carnings and expenses are included in the carnings and expenses of the American Express Company.

The American Express Company is described in the report as 'a voluntary partnership, or association of individuals organized under articles of agreement between its members. It possesses no rights, privileges or franchises other than such as are enjoyed by any individual or association of individuals.'

The Capital of the Company consists of \$18,000,000 of stock, divided into 180,000 shares of the par value of \$100 each. Of this stock, \$480,000 is in the treasury by purchase. The annual rate of dividend is 12 per cent. The cash realized for the sale of 180,000 shares of stock is reported as having been \$900,000.

The Directors of the Company are:—Messrs. James E. Cargo, Lewis Cass Ledyard, Francis F. Flagg, Cornelius Vanderbilt, William H. Seward, Charles M. Pratt, John H. Bradley, and J. Horace Harding. The Officers are:—President Mr. James C. Fargo; 1st Vice-President, Mr. Francis F. Flagg; Secretary, Mr. William C. Fargo, Treasurer, Mr. James F. Fargo; Comptroller, Mr. William E. Powelson, and Traffic Manager, Mr. John H. Bradley. The offices of the Company are at 65 Broadway, New York.

The operations of the Company in Canada are over twelve lines of railway, either wholly or partly on this side of the boundary. The mileage in the Domi-

nion was reported as being 1,319.

#### THE NATIONAL EXPRESS COMPANY.

The National Express Company was organized as a joint stock organization, under the common law of the State of New York, on April 1, 1895. It is controlled by the American Express Company, and the report to this Department was received from that source. In that report the following statement is made:—

The National Express Company is an unincorporated association organized by the American Express Company, with a nominal capital of \$500,000, of which \$475,000 was issued, in the inception, to the American Express Company, the remaining \$25,000 being subscribed for at par, by directors and others connected with the American Express Company under an agreement under which the American Express Company had a right to take over their shares at any time at actual cost. The only express business which it operates for its own account is the express business on the Delaware & Hudson Company; Greenwich & Johnsonville Railway; Grand Trunk Railway, between Rouses Point and Montreal and between Movers Junction and Montreal; Keeseville, Ausable Chasm & Lake Champlain Railroad; Middleburgh & Schoharie Railroad; Hudson Navigation Company (Peoples Line steamers), between New York and Albany; and Schoharic Valley Railroad; all the rest of the business carried on by said company being actually carried on by it as agent of the American Express Company and for its account. All the property which it received upon its organization it received from the American Express Company in consideration of the issue of its stock to that company, excepting the cash contribution of \$25,000 above mentioned from individual stockholders. Since the formation of this company the American Express Company has, in one or two instances, upon the death of the individual stockholders, acquired their stock at cost under the option above mentioned.'

The business of the Company is carried on by the American Express Com-

pany at 65 Broadway, New York.

#### THE UNITED STATES EXPRESS COMPANY.

The United States Express Company was organized on April 22, 1854, in the State of New York, for a term of ten years. This term was extended on November 28, 1859, for a period of twenty years. The last extension was

on September 24, 1903, for a further twenty years. The report makes the

following statements:

United States Express Company is not a corporation. It is an incorporated association, or partnership, of persons associated together to do an express business, each with full partnership liability for the Company's obligations. It was organized in the State of New York, but not pursuant to Statute either general or special, but pursuant to an agreement among its members,'

'At the organization of the Company its ownership was divided into 5,000 interests. From time to time, down to March, 1876, the interests were increased to 70,000. There are no records which show the details of the issue of capital

shares prior to that of 1887.

'In August, 1887, the interests were increased to 100,000. Of the increase, 15,000 constituted partial consideration for the Baltimore & Ohio Express, purchased at that time. The remaining 15,000 interests were sold for \$1,000,000.

No value is assigned to the shares of the Company, which are reported at a total of \$10,000,000. A dividend was not declared in 1913. The directors are

a self perpetuating body. The shareholders have not met since 1862.

The Directors of the Company on June 30 were: - Messrs. W. H. Averell, D. I. Roberts, J. W. Harriman, C. C. Tegethoff, Edward T. Platt, Frank H. Platt and Francis L. Stetson. The officers of the Company were:-President, Mr. Dunean I. Roberts; Secretary, Mr. C. C. Tegethoff; Treasurer, Mr. C. D. Martin; Counsel, Mr. B. P. Kerfoot; Comptroller, Mr. C. A. Lutz; Traffic Manager, Mr. M. T. Jones. The offices of the Company are at No. 2 Rector Street, New York.

The Company operates on 225 miles of railway in Canada, chiefly in western

Ontario.

# THE GREAT NORTHERN EXPRESS COMPANY.

The Great Northern Express Company was organized on Jan. 1, 1892, under the General Statutes of the State of Minnesota. The head offices are at St.

Paul, Minnesota.

The capital of the Company consists of 10,000 shares, of the par value of \$100 each, aggregating \$1,000,000. Control of the Company is vested in the Lake Superior Company, Limited, through stock ownership. Of the stock, 10,000 shares were issued for a cash consideration of \$100,000.

The Directors on June 30 were:—Messrs. D. S. Elliott, Louis W. Hill,

J. M. Gruber, C. R. Gray and W. P. Kenney, all of St. Paul. The officers of the Company were:—President and General Manager, Mr. D. S. Elliott: Vice-President, Mr. C. R. Gray; Secretary-Treasurer, Mr. L. E. Katzenbach; Auditor, Mr. G. A. Yates.

The Company has an operating mileage of 673, chiefly in the Western

Provinces.

# WELLS, FARGO AND COMPANY.

This Company was organized in the then Territory, now State, of Colorado on February 5, 1866, by an Act entitled 'an Act to Incorporate the Halladay Overland Mail and Express Company' and an Act supplemental thereto, approved January 26, 1872. The Halladay Overland Mail and Express Company, with a capital of \$3,000,000, was merged with Wells, Fargo & Co., and the Pioneer Stage Company in 1866, when the capitalization was increased to \$15,000,000. This capitalization was afterwards reduced to \$5,000,000. Still later 30,000 shares were issued at a par value of \$100 each, as advance payments of contracts.

This brought the share capital of the Company up to \$8,000,000. Inconsistent as it will appear with this statement of facts, the total capitalization of the Company is stated in the report to this Department at \$23,967,400, on which a dividend of

ten per cent was payable on June 30.

The directors of the Company on June 30 were:—Messrs. B. D. Caldwell, C. A. Peabody, F. D. Underwood, H. E. Huntington, H. W. DeForest, W. V. S. Thorne, William Sproulc, W. F. Herrin, William Mahl, Paul M. Warburg, Richard Delafield, E. A. Stedman and L. F. Lorce. The officers were:—President, Mr. B. D. Caldwell; 1st Vice-President, Mr. A. Christeson; 2nd Vice-President, Mr. A. E. Stedman; Secretary, Mr. C. H. Gardiner; Treasurer, Mr. B. H. River; Comptroller, Mr. J. W. Newlean; General Manager, Mr. A. Christeson; General Auditor, Mr. Richard Burr. The head offices are in Chicago.

The operations of the Company in Canada were, on June 30, over 339 miles

of railway in Canada.

## THE BRITISH AMERICA EXPRESS COMPANY.

This Company came within the scope of the statistical work of the Department of Railways and Canals in 1913. It was organized on 29th May, 1900. It is controlled by the Lake Superior Corporation by acquisition of all the stock except those shares held by the directors. The capitalization consists of 1,000 shares of common stock having a par value of \$100 each. The stock was issued for franchise purposes, and not for cash. Operations are limited to 89 miles of the Algoma Central and Hudson Bay Railway.

The Directors of the Company on June 30 were:—Mr. Herbert Cappell, New York; Mr. J. S. Dale, New York; Mr. T. J. Drummond, Montreal; Mr. W. C. Franz, Sault Ste Marie; Mr. Thomas Gibson, Toronto; Mr. J. T. Lea, Philadelphia; Mr. D. C. Newton, Montreal; Mr. W. C. Stewart, Montreal; Mr. J. F. Taylor, Sault Ste. Marie; Mr. J. T. Terry, New York, and Mr. W.

K. Whigham, New York.

The officers of the Company were:—President, Mr. T. J. Drummond; 1st Vice-President, Mr. J. Frater-Taylor; 2nd Vice-President, Mr. W. C. Franz; Secretary, Mr. T. Gibson; Treasurer, Mr. A. H. Chilty; General Counsel, Mr. T. Gibson; Comptroller, Mr. Lionel C. Lumb; General Manager, Mr. W. C. Franz. Headquarters, Sault Stc. Marie, Ont.

#### OPERATING MILEAGE.

The operating mileage in Canada, as returned for the year was 32,557.48, as compared with 30,445.57 in 1911.

In addition, 17,035.02 miles were reported as attaching to outside operations,

chiefly in connection with ocean going steamers.

The division of mileage for 1911, 1912 and 1913 was as follows:—

| Over steam roads | 146·00<br>55·75 | $   \begin{array}{r} 1912. \\ 26,855 \cdot 30 \\ 278 \cdot 61 \\ 3,161 \cdot 50 \\ 146 \cdot 91 \\ 3 \cdot 25 \\ \hline 30,445 \cdot 57 \\ \end{array} $ | $\begin{array}{c} 1913 \\ 29,476 \cdot 62 \\ 212 \cdot 61 \\ 2,743 \cdot 50 \\ 122 \cdot 00 \\ 2 \cdot 75 \\ \hline \\ 32,557 \cdot 48 \end{array}$ |
|------------------|-----------------|--|---|
|------------------|-----------------|--|---|

The operating mileage for 1911, 1912 and 1913 was distributed among the various Provinces as follows:—

|                      | 1911.             | 1912.             | 1913.     |
|----------------------|-------------------|-------------------|-----------|
| New Brunswick        | 1,119.42          | 1,378.41          | 2,103.28  |
| Nova Scotia          | 1,396.32          | 1,339.13          | 1,464.19  |
| Prince Edward Island | 298 · 10          | 213 · 10          | 558.90    |
| Quebec               | 3,914.64          | 3,914.69          | 4,686.68  |
| Ontario              | $9,938 \cdot 20$  | $10,245 \cdot 97$ | 10,333 56 |
| Manitoba             | 3,339.04          | 3,608.15          | 3,598.71  |
| Saskatchewan         | 3,034.43          | 3,698-20          | 4,174.36  |
| Alberta              | 1,371.08          | 1,750.04          | 1,879.50  |
| British Columbia     | 2,814.02          | 3,395.68          | 2,941.10  |
| Yukon                | 59.48             | 601 · 48          | 692.70    |
| Foreign              | $300 \cdot 72$    | $300 \cdot 72$    |           |
|                      |                   |                   |           |
| Total                | $27,585 \cdot 46$ | 30,445.57         | 32,557.48 |

The foregoing operating mileage was divided among the various companies as follows:—

| DUD 10110 1101                    |           |           |           |
|-----------------------------------|-----------|-----------|-----------|
|                                   |           | 1912.     | 1913.     |
| American Express Company          | 1,252 43  | 1,290 43  | 1,175 09  |
| British America Express Company   |           |           | 89 00     |
| Canadian Express Company          | 7,231 30  | 7,406 31  | 6,926 51  |
| Canadian Northern Express Company | 4,422 29  | 5,255 49  | 5,762 25  |
| Dominion Express Company          | 13,709 33 | 14,604 88 | 16,765 73 |
| Great Northern Express Company    | 575 40    | 661 86    | 672 76    |
| United States Express Company     | 224 84    | 224 84    | 224 84    |
| Wells, Fargo and Company          | 90 70     | 921 60    | 941 30    |
| National Express Company          | 80 16     | 80 16.    |           |
|                                   |           |           |           |
| Total                             | 27,585 46 | 30,445 57 | 32,557 48 |

#### CAPITAL AND COST.

The capitalization of distinctly Canadian express companies, apart from American companies operating in Canada, on June 30, 1913, was \$4,845,200. All but \$40,000 of this consisted of common stock. The increase over 1912 was \$100,000. The total was made up as follows:—

| Dominion Express Company                       |    | 2,000,000<br>4.805.000 |
|--|----|------------------------|
| Canadian Northern Express Company              |    | 1,000,000              |
| Canadian Express Company                       |    | 1,705,000              |
| British America Express Company.               | .8 | 100,000                |
| arousous. The count with Handle dip da lenons. |    |                        |

To this aggregate should be added the \$40,000 of funded debt attaching to

the Dominion Express Company.

The returns made show that \$2,865,200 was realized in cash for the \$4,805,200 of common stock outstanding; but it is quite clear that only an exceedingly small percentage of the total was invested in physical property or equipment. Practically everything needed to carry on an express business seems to have been provided out of earnings. There is no escape from the con-

clusion that the establishment of an express service by the railways concerned—chiefly the Canadian Pacific, the Grand Trunk and the Canadian Northern—has not involved on their part the outlay of any considerable amount of capital.

Real property and equipment was, in 1913, given a cash valuation of \$2,938,789.15—an increase of \$270,265.33 for the year. This is property and equipment used only "in operation," and does not include investments made in other properties. The account is made up as follows:—

| Real estate used in operation  Building and fixtures                | \$ 760,200 00<br>1,265,276 19 |
|---|-------------------------------|
| Equipment: Horses\$ 201,066 26                                      |                               |
| Vehicles       262,841 28         Other equipment.       449,405 42 | 012 219 06                    |
| Total   |                               |

Table No. 3 will show the distribution of the foregoing total among the various companies.

## REVENUE AND OPERATING EXPENSES.

Gross receipts from operation in 1913 amounted to \$12,827,478.96, as

compared with \$10,994,418.10 in 1912.

Express privileges were returned at \$5,708,408.23. This was the sum paid by express companies to railways and other carriers for the right to earry on business over their lines. It was equal to 44.50 per cent of gross earnings. By companies the ratio of express privileges to gross earnings was as follows:—

| American          | 48-6 |
|-------------------|------|
| British America   | 40.0 |
| Canadian          | 44.2 |
| Canadian Northern | 38.9 |
| Dominion          | 44.6 |
| Great Northern    | 59.2 |
| United States     |      |
| Wells, Fargo & Co | 50.0 |

The contracts with carriers show variations all the way between 30 per cent and 60. Some of them are at a rate per 100 pounds. Others are on a basis of a percentage relationship to freight charges. It would be quite impractable to work out, from the data returned, anything in the nature of a summary of the payments for express privileges.

Operating expenses, which have nothing whatever to do with express privi-

leges, totalled \$5,743,544.73, as against \$4,880,120 in 1912.

Details of revenue, express privileges and operating expenses will be found in Tables 4, 5 and 6.

The following summary of Income Account will show the financial results of operation for the year:—

|                               | \$ cts.       |
|-------------------------------|---------------|
| Gross receipts from operation | 12,827,478 96 |
| Less express privileges       | 5,708,408 23  |

| Operating revenue  | \$ cts.<br>7,119,070 73<br>5,743,544 73 |
|--|---|
| Net operating revenue.  Net revenue from outside operations. | 1,375,526 00<br>45,891 37               |
| Total net revenue.   |   |
| Balance for the year   | 1,318,279 63                            |
| The foregoing balance for the year included the fol          | lowing items of ne                      |

revenue to the credit of purely Canadian Companies:-

| British America   | \$ 961 16  |  |
|-------------------|------------|--|
| Ganadian          |            |  |
| Canadian Northern |            |  |
| Dominion          | 831,892 03 |  |

Net earnings were equal to 10.27 per cent of gross earnings. Having reference to capital liability-the character of which has been dealt with-net earnings gave the following results to Canadian Companies:-

|                                   | Capital<br>Liability. | Percentage of<br>Net Revenue. |
|-----------------------------------|-----------------------|-------------------------------|
|                                   | \$                    |                               |
| British America Express Company   | 100,000               | 10.4                          |
| Canadian Express Company          | 1,705,200             | 18 · 4                        |
| Dominion Express Company          | 2,040,000             | 38.8                          |
| Caracian Northern Express Company | 1,000,000             | 21.3                          |

The Dominion Express Company paid a dividend of 10 per cent on \$2,000,000 of common stock; while the Canadian Northern paid a dividend during the year -presumably out of accumulated net revenue—of \$954,356.06. None of the other companies declared a dividend during the year. The general disposition made of net income is shown in Table 4.

Following is a summary of operating revenues for the year 1913:-

| Total       \$12,434,321       21         Other than transportation—       Money orders, domestic       \$173,260       98         " " foreign       21,137       18         Travellers' cheques, domestic       23,145       23         " " foreign       2,892       04         C. O. D. cheques       98,779       65         Other carriags       73,942       67         392,957       75 | Revenue from transporation—  Express revenue  Miscellaneous  | \$12,400,034 52<br>34,286 69 |
|--|--|------------------------------|
| Money orders, domestic       \$173,260 98         " foreign       21,137 18         Travellers' cheques, domestic       23,145 23         " foreign       2,892 04         C. O. D. cheques       98,779 65         Other carriags       73,942 67   | Total  | \$12,434,321 21              |
|  | Money orders, domestic.       \$173,260 98         " foreign.       21,137 18         Travellers' cheques, domestic.       23,145 23         " foreign.       2,892 04         G. O. D. cheques.       98,779 65 | 392,957 75                   |

Gross revenue. \$12.827,478-96

Following is a comparative statement of revenues from other sources than transportation in 1911, 1912 and 1913:—

|                              | 1911.      | 1912.      | 1913.      |
|------------------------------|------------|------------|------------|
|                              | \$ cts.    | \$ cts.    | \$ cts.    |
| Money orders—domestie        | 181,395 28 | 201,534 88 | 173,260 98 |
| Money orders—foreign         | 16,985 06  | 18,056 02  | 21,137 18  |
| Travellers' cheques—domestic | 2,895 74   | 2,806 60   | 23,145 23  |
| Travellers' cheques—foreign  | 1,186 21   | 2,714 92   | 2,892 04   |
| C.O.D. cheques               | 39,701 71  | 83,791 24  | 98,779 65  |
| Other earnings               | 26,149 59  | 68,138 64  | 73,942 67  |
| broke.                       |            |            |            |
| Total                        | 268,313 59 | 377,042 30 | 393,157 75 |

Operating expenses, apart from express privileges, amounted to \$5,743,544.73. The distribution of these expenses in 1913 and the two preceding years was as follows:—

|                           | 1911.      | 1912.        | 1913.        |
|---------------------------|------------|--------------|--------------|
|                           | 8 cts.     | \$ cts.      | \$ cts.      |
| Maintenance               | 33,721 75  | 214,489 59   | 146,268 89   |
| Traffic expenses          | 104,307 20 | 94,186 61    | 160,203 25   |
| Transportation expenses3, | 871,901 69 | 4,075,515 28 | 4,918,556 48 |
| General expenses          | 141,297 27 | 495,928 52   | 518,516 11   |
| A                         |            |              |              |
| Total4,                   | 151,227 91 | 4,880,120 00 | 5,743,544 73 |

While details of operating expenses will be found for each company in Table 6, following is a summary of items under the four divisional heads:—

#### MAINTENANCE.

|                                 | 1911.       | 1912.      | 1913.      |
|---------------------------------|-------------|------------|------------|
|                                 | S cts.      | S ets.     | S ets.     |
| Superintendence                 | 312 19      | 9,392 13   | 4,412 79   |
| Buildings, fixtures and grounds | 90 68       | 121,287 00 | 9,658 41   |
| Office equipment                | 1,313 53    | 11,836 77  | 21,232 94  |
| Horses                          | 3,038 87    | 11,636 62  | 17,775 45  |
| Vehicles—repairs                | 11,165 15   | 45,020 44  | 61,143 50  |
| Vehicles—renewals               | 558 17      | 2,880 75   | 17,307 27  |
| Stable equipment                | 2,218 01    | 9,416 48   | 12,088 20  |
| Transportation equipment        | 547 73      | 2,516 76   | 2,336 11   |
| Other expenses                  | 87 23       | 174 58     | 8 44       |
| Undistributed                   | 14,390 19   | 328 06     | 295 83     |
| Joint facilities, Dr            |             |            | 9 95       |
| Total                           | \$33,721 75 | 214,489 59 | 146,268 89 |

# TRAFFIC EXPENSES.

| :101                         | 11 1 11 11 11 11 11 11 11 11 11 11 11 1 | 1921-1. |               |    |                       |     |
|------------------------------|---|---------|---------------|----|-----------------------|-----|
|                              | 1911.                                   |         | 1912.         |    | 1913.                 |     |
|                              | 8 0                                     | ot e    | \$            |    | \$                    |     |
| Charling with the            | 55,631                                  |         | 51,809        |    | 60,579                |     |
| Superintendence              |   |         |               |    |                       |     |
| Outside agencies             | 4,162                                   |         | 6,948         |    | 8,255                 |     |
| Advertising                  | 8,081                                   |         | 12,805        |    | 16,615                |     |
| Traffic associations         | 3,700                                   |         | 6,170         |    | 4,359                 |     |
| Stationery and printing      | 12,859                                  |         | 16,159        |    | 70,232                |     |
| Other expenses               | 13,532                                  |         | 131           |    | 12                    |     |
| Undistributed                | 6,339                                   | 48      | 160           | 96 | 148                   | 18  |
|                              | 0104 007                                | 00      | 04 100        | 01 | 100 000               | 0.5 |
| Total                        | \$104,307                               | 20      | 94,186        | 01 | 160,203               | 25  |
| TRANSPOR                     | TATION E                                | XPEN    | SES.          |    |                       |     |
|                              | 1911.                                   |         | 1912.         |    | 1913.                 |     |
|                              | - 8 (                                   | ets.    | \$            |    | S                     |     |
| Superintendence:             |   |         | 174,208       |    | 239,643               |     |
| Office employees             | 278,461                                 | 55      | 960,871       |    | 1,243,743             | 76  |
| Commissions                  | 357,009                                 |         | 720,315       |    | 804,193               |     |
| Waggon employees             | 138,378                                 |         | 458,835       |    | 565,328               |     |
| Office supplies and expenses | 26,082                                  |         | 111,691       |    | 151,025               |     |
| Rent of local offices        | 37,645                                  |         | 467,264       | 18 | 492,101               |     |
| Stable employees             | 10,282                                  |         | 43,356        |    | 55,412                |     |
| Stable supplies and expenses | 441,178                                 |         | 340,959       |    | 407,762               |     |
| Train employees              | 157,788                                 |         | 454,508       |    | 529,874               |     |
| Train supplies and expenses  | 2,286                                   |         | 4,179         |    | 6,523                 |     |
| Transfer employees           | 2,345                                   |         | 46,962        |    | 83,719                |     |
| Transfer expenses            | 59,711                                  |         | 41,378        |    | 16,727                |     |
|                              | 97,592                                  |         | 113,857       |    | 165,370               |     |
| Stationery and printing      | 76,840                                  |         | 107,297       | 41 | 156,631               |     |
| Loss and damage—freight      | 361                                     |         | 15,976        |    | 7,252                 | 40  |
|                              | 54                                      |         | 631           |    | 1,187                 |     |
| Damage to property           | 680                                     |         | 5,752         |    | 3,557                 |     |
| Injuries to persons          |   |         | 4 059         | 04 |                       |     |
| Other expenses               | 618,524                                 |         | 4,052 $3,414$ |    | $\frac{4,634}{3,425}$ |     |
| Undistributed                | 364,270                                 | 09      |               |    | 19,558                |     |
| Joint faichties, Cr          |   |         |               |    | 19,000                | 91  |
| Total3                       | ,871,901                                | 69 4    | 1,075,505     | 28 | 4,918,556             | 48  |
| GENE                         | RAL EXPE                                | NSES.   |               |    |                       |     |

#### GENERAL EXPENSES.

|   | 8 ets.                 | \$ cts.<br>1912.        | \$ ets.<br>1913.        |
|---|------------------------|-------------------------|-------------------------|
| Salaries and expenses of general officers.                                  | 27,575 46              | 66,010 00               | 63,507 40               |
| Salaries and expenses of clerks, &c<br>General office supplies and expenses | 50,438 05<br>14,779 04 | 264,687 18<br>37,885 63 | 284,993 26<br>39,875 74 |
| Law expenses  | 2,199 99<br>6,204 71   | 9,376 61<br>28,563 18   | 3,859 74<br>11,465 93   |
| Pensions Stationery and printing.   | 6,006 11 $2,950 72$    | 48,085 59<br>21,116 54  | 56,412 47<br>21,441 14  |
| Other expenses  | 576 73<br>30,566 46    | 19,677 63<br>526 16     | 36,495 50<br>464 93     |
| Total   |                        | 495,928 52              |                         |

Taking out the items of salaries and wages from the foregoing summaries, it will be found that they total \$3,131,215.28. To this might fairly be added the item of commissions—\$804,193.85—which represents remuneration for services rendered. The final aggregate is \$3,935,409.13, which was equal to 68.5 per cent of operating expenses.

## FINANCIAL PAPER.

The aggregate amount of financial paper issued by express companies in Canada in 1913 was \$65,044,193.61, as compared with \$56,995,122.78 in 1912. The number and amounts of the various classes of financial paper in 1911, 1912 and 1913 were as follows:—

|  | 1911.  | 1912.   | 1913.  |
|--|--|---|--|
| Financial Paper.   | Amount.  | Amount.   | Amount.  |
| Money orders—domestic foreign  Travellers' cheques—domestic foreign  C. O. D. Cheques  Telegraphic transfers Letters of credit issued  Other forms | 2,205,980 16<br>998,051 35<br>1,200,930 00<br>3,639,778 93<br>113,726 91<br>156,921 01 | \$ cts.<br>45,620,681 99<br>2,698,796 91<br>1,279,085 66<br>1,051,621 00<br>5,514,821 50<br>182,770 07<br>142,166 30<br>505,179 35<br>56,995,122 78 | \$ cts.<br>49,773,324 10<br>3,510,668 14<br>1,771,904 82<br>1,416,201 30<br>7,309,889 02<br>286,853 43<br>69,801 96<br>905,550 84<br>65,044,193 61 |

There were 3,409 express offices in Canada in 1913, and 6,340 offices all told at which financial paper was available.

# EQUIPMENT.

Information with regard to equipment in 1912 and 1913 will be found in the following tabular statement:—

| Equipment.   | 191                               | 2.  | 1913.                             |  |  |  |
|--|-----------------------------------|---|-----------------------------------|--|--|--|
| Esquiment.   | Number.                           | Value.  | Number.                           | Value.   |  |  |
| Automobiles Car sales, stationary Double wagons Four wheel trucks Horses   | 2<br>123<br>108<br>2,021<br>1,245 | \$ cts<br>7,516 00<br>24,097 21<br>32,401 83<br>59,675 47<br>160,879 36           | 125<br>157<br>2,381<br>1,084      | \$ cts.<br>10,905 63<br>24,097 21<br>44,090 83<br>72,513 25<br>203,921 26                        |  |  |
| Messengers' safes Messengers' packing trunks Office furniture, &c. Office safes Single wagons Steighs Stable equipment All other equipment | 1.095<br>699<br>686               | 16, 426 21<br>17, 791 54<br>67, 362 30<br>127, 153 56<br>53, 300 37<br>27, 055 15 | 801<br>172<br>1.112<br>854<br>841 | 18,005 51<br>26,301 64<br>80,125 82<br>115,239 42<br>149,500 89<br>61,085 32,539 34<br>86,785 85 |  |  |

#### TAXES.

The tax bill of express companies operating in Canada amounted to \$103,137.74 in 1913, as compared with \$87,488.58 in 1912. The distribution by provinces was as follows:—

|                      | 1912.     | 1913.      |
|----------------------|-----------|------------|
|                      | \$ cts.   | \$ cts.    |
| New Brunswick        | 1,129 58  | 946 94     |
| Nova Scotia          | 440 69    | 3,135 92   |
| Prince Edward Island | 280 20    | 342 50     |
| Quebec               | 21,156 53 | 25,619 04  |
| Ontario              | 46,755 72 | 56,693 49  |
| Manitoba             | 3,377 83  | 3,377 80   |
| Saskatchewan         | 2.146 75  | 1,270 67   |
| Alberta              | 1,695 19  | 1,560 43   |
| British Columbia     | 1,820 00  | 2,292 26   |
| Yukon                |           | 60 51      |
| Foreign              | 3,671 71  | 2,488 37   |
| Undistributed        | 4,964 39  |            |
|                      | 87,488 58 | 103,137 74 |

## CONCLUSION.

The details of all accounts which have been dealt with in this introduction will be found in the tables attached hereto.

I have the honour to be sir,

Your obedient servant,

J. L. PAYNE,

Comptroller of Statistics.

Table 1.—Statement of Operating Mileage and Mileage by Provinces for the year ending June 30, 1913.

| 1  | 2                                  | 3                                     | 4                                      | 5                                  | 6  | 7                 | 8  |
|--|------------------------------------|---------------------------------------|--|------------------------------------|--|-------------------|--|
| Name of Express Company.                 |                                    |                                       | ,                                      |                                    |  |                   |  |
|  | Mileage<br>over<br>Steam<br>Roads. | Mileage<br>over<br>Electric<br>Lines. | Mileage<br>over<br>Steamboat<br>Lines. | Mileage<br>over<br>Stage<br>Lines. | Mileage<br>over<br>Miscellaneous<br>Lines. | Total<br>Mileage. | Mileage<br>Covered by<br>Outside<br>Operation. |
| 1 American*                              | 1,004·84<br>89·00                  | 29-00                                 | 140 · 50                               |                                    | 0.75                                       | 1,175.09          |  |
| 3 Canadian                               | 6, 101 · 51<br>5, 740 · 25         | 66·00<br>22·00                        | 735-00                                 |                                    |  | 6,926.51          | 2.887.02                                       |
| 5 Dominion                               | 15,334·12<br>642·76                | 95-61                                 | 1,236.00                               | 100.00                             |  | 672-76            | ***********                                    |
| 7 United States.<br>8 Wells, Fargo & Co. | 224-84<br>339-30                   |                                       |  |                                    |  | 224 - 84          |  |
| Total                                    | 29,476-62                          | 212-61                                | 2,743.50                               | 122.00                             | 2.75                                       | 32,557-48         | 17,035.02                                      |

<sup>\*</sup>Including National Express Co.

Table 1.—Statement of Operating Mileage and Mileage by Provinces for the Year ending June 30, 1913.—Con.

| =   |                              | 9                 | 10              | 11                          | 12                 | 13       | 14                             | 15                 | 16                     | 17                  | 18     | 19                              | 20                                  |
|-----|------------------------------|-------------------|-----------------|-----------------------------|--------------------|----------|--------------------------------|--------------------|------------------------|---------------------|--------|---------------------------------|-------------------------------------|
|     | Name of Danseas Company      |                   |                 |                             |                    |          |                                | -                  |                        |                     | 1      |                                 |                                     |
|     | Name of Express Company.     | New<br>Brunswick. | Nova<br>Scotia. | Prince<br>Edward<br>Island. | Quebec.            | Ontario. | Manitoba.                      | Saskat-<br>chewan. | Alberta.               | British<br>Columbia | Yukon. | Foreign.                        | Total.<br>Mileage.                  |
| 2   | American*<br>British America |                   |                 |                             | 358 · 26           | 89-00    |                                |                    |                        |                     |        | 9 007 09                        | 1175 · 09<br>89 · 00<br>9, 813 · 53 |
| 5 6 | Canadian                     |                   | 829 - 99        | 260 · 80                    | 582·15<br>2,408·56 | 3,895.60 | 1,780·25<br>1,581·60<br>236·86 | 2,313.80           | 463 · 10<br>1,416 · 40 |                     |        | 2,887·02<br>*43·50<br>14,229·00 | 5,762-25                            |
|     | Wells, Fargo & Co            |                   |                 |                             |                    | 248-60   |                                |                    |                        | 2,941.10            |        | 17,159.52                       | 941·30<br>49,592·50                 |

<sup>\*</sup>Including National Express Co.

Table 2.—Summary Statement of Capital for the Year ending June 30, 1913.

| 1  |  | 2                          |                        | 3    |                                    | 4                                    |                              | 5    | 6                     |       | 7                                  |  | 8       | 9       |  | 10      | 11                               |                      | 12                                    |
|--|--|----------------------------|------------------------|------|------------------------------------|--------------------------------------|------------------------------|------|-----------------------|-------|------------------------------------|--|---------|---------|--|---------|----------------------------------|----------------------|---------------------------------------|
|  |  | ,                          | Stoc                   | KS.  |                                    | FUNDED DEST.                         |                              |      |                       |       |                                    |  |         |         |  |         |                                  |                      |                                       |
| Commo<br>Amoun<br>Outstand   |  | ount                       | Prefe<br>Amo<br>Outsta | unt  |                                    |                                      | Proportion to Total Capital. |      | Amount<br>Outstanding |       | Proportion<br>to Total<br>Capital. |  | Total   |         | DESIGNATION.  Income Miscellaneou Obligations. |         |                                  |                      | Total.<br>Cash<br>Realized<br>Stocks. |
| merican*   | \$                                     |                            | \$                     | ets. |                                    | cts.                                 |                              | cts. |                       | cts.  |                                    |  | \$ cts. |         | \$   | ets.    | \$                               | cts.                 | \$ cts                                |
| ritish America.  anadian.  anadian Northern.  ominion.  reat Northern. | 100,0<br>1,705,5<br>1,000,0<br>2,000,0 | 000 00<br>200 00<br>000 00 |                        |      | 100,<br>1,705,<br>1,000,<br>2,000, | 000 00<br>200 00<br>000 00<br>000 00 |                              |      | 40,0                  | 00 00 |                                    |  |         | ******* | 40   | ,000 00 | 1,705,20<br>1,000,00<br>2,040,00 | 0 00<br>0 00<br>0 00 | 865,200                               |

<sup>\*</sup>Including National Express Co.

|   | ACCOUNT.              |                                    |         |                                   |                                   |                                     |   |   |  |  |  |  |  |  |
|---|-----------------------|------------------------------------|---------|-----------------------------------|-----------------------------------|-------------------------------------|---|---|--|--|--|--|--|--|
| Name of Express Company.  | Real<br>Estate        | Buildings<br>and                   |         |                                   | Equipment.                        |                                     |   | Total<br>Cost.                                      |  |  |  |  |  |  |
|   | used in<br>Operation. | Fixtures.<br>used in<br>Operation. | Cars.   | Horses.                           | Vehicles.                         | Other<br>Equipment.                 | Total<br>Equipment.                               |   |  |  |  |  |  |  |
| 1 A   | \$ cts.               | \$ cts.                            | \$ cts. | \$ cts.                           | \$ ets.                           | \$ ets.                             | \$ cts.   | \$ ets.   |  |  |  |  |  |  |
| 1 American* 2 British America 3 Canadian 4 Canadian Northern 5 Dominion 6 Great Northern 7 United States 8 Wells, Fargo & Co. | 500,000 00            | 3,352 09<br>1,261,924 10           |         | 22,732 20<br>131,758 70<br>810 00 | 23,116 46<br>187,487 33<br>710 70 | 43,513 05<br>350,895 63<br>1,452 04 | 150,668 13<br>89,361 71<br>670,141 66<br>2,972 74 | 410,868 13<br>92,713 80<br>2,432,065 76<br>2,972 74 |  |  |  |  |  |  |
| Total   |                       |                                    |         |                                   |                                   |                                     |   |   |  |  |  |  |  |  |

<sup>\*</sup>Including National Express Co.

Table 4.—Summary Statement of Income Account for the Year ending June 30, 1913.

| 1                        | 2                                       | 3                            | 4                      | 5                      | 6                            | 7                                    | s                        | 9                |
|--------------------------|---|------------------------------|------------------------|------------------------|------------------------------|--------------------------------------|--------------------------|------------------|
|                          |   |                              |                        | ACCOUNT.               |                              |                                      |                          |                  |
| Name of Express Company. | Gross<br>Receipts<br>from<br>Operation. | Express<br>Privileges<br>Dr. | Operating<br>Revenues. | Operating Expenses.    | Net<br>Operating<br>Revenue. | Net Revenue from Outside Operations. | Total<br>Net<br>Revenue. | Taxes.           |
|                          | \$ cts.                                 | \$ ets.                      | \$ ets.                | \$ cts.                | \$ ets                       | \$ ets.                              | \$ ets.                  | \$ ct            |
| American                 |   | 427,367 05                   | 451, 140 77            | 434,027 97             |                              |                                      | 17,112 80                | 5,349 8          |
| British America          | 2,420 31<br>3,433,602 06                | 967 92<br>1,518,292 18       | 1,452 39               | 491 23<br>1,574,352 41 | 961 16                       | ************                         | 961 16<br>340,957 47     | 33,330 8         |
| anadian Northern         | 957, 275 85                             | 372,602 96                   | 584,672 89             | 365,833 52             | 218,839 37                   |                                      | 218,839 37               | 6,316 8          |
| Dominion                 | 7,419,872 25                            | 3,313,088 06                 | 4, 106, 784 19         | 3,320,783 53           | 786,000 66                   | 45,891 37                            | 831,892 03               | 55,121           |
| Freat Northern           |   | 57,034 29<br>12,575 31       | 39,257 59<br>13,972 56 | 29,787 04<br>13,934 83 |                              |                                      | 9,470 55<br>37 73        | 1, 117<br>1, 653 |
| Inited States            | 12,960 92                               | 6,480 46                     |                        | 4,334 20               |                              |                                      | 2,146 26                 | 247              |
|                          |   |                              |                        |                        |                              |                                      |                          |                  |

<sup>\*</sup>Including National Express Co.

Table 4.—Summary Statement of Income Account for the Year ending June 30, 1913.

<sup>\*</sup>Including National Express Co.

TABLE 5.—Summary Statement of Operating Revenues for the Year ending June 30, 1913.

| 1   | 2  | 2  | 4  | 5                             | 6                            | 7                    | 8        | 9  | 10   | 11   | 12   | 13   |
|---|--|--|--|-------------------------------|------------------------------|----------------------|----------|--|--|--|--|--|
|   | REVENUE F  | ROM TRANS                                  | SPORTATION.  |                               | Revi                         | ENUE FRO             | OM OPERA | ATION OTHE                                       | R THAN T                                   | RANSPORTATIO   | ON.  |  |
| Name of Express Company.  | Express<br>Revenue.  | Miscel-<br>laneous<br>Trans-<br>portation. | Total<br>Revenue<br>from<br>Trans-<br>portation.                                 | Money<br>Orders.<br>Domestic. | Money<br>Orders.<br>Foreign. | lers'<br>Cheque      | ques.    | C.O.D.   | Other<br>Earnings.                         | Gross<br>Receipts<br>from<br>Operation.                              | Express<br>Privileges.<br>Dr.  | Total<br>Operating<br>Revenues.  |
|   | \$ cts.  | \$ cts.                                    | \$ cts.  | \$ cts.                       | \$ cts.                      | \$ cts.              | \$ ets.  | \$ cts.  | \$ cts.                                    | \$ cts.  | \$ cts.  | \$ ets   |
| American Stritish America Sanadian Sanadian Northern Stritish Northern Streat Northern Strited States Vells, Fargo & Co | 3,346,320 38<br>925,796 42<br>7,150,612 80<br>94,347 70<br>26,547 87 | 34,286 69                                  | 2,420 31<br>3,346,320 38<br>925,796 42<br>7,184,899 49<br>94,347 70<br>26,547 87 | 46,969 74                     | 21, 121 76<br>15 42          | 17,60735<br>5,315 57 | 712 46   | 21, 532 00<br>13, 275 61<br>56, 817 39<br>212 38 | 18,067 48<br>596 47<br>31,000 17<br>614 81 | 3,433,602 06<br>957,275 85<br>7,419,872 25<br>96,291 88<br>26,547 87 | 967 92<br>1,518,292 18<br>372,602 96<br>3,313,088 06<br>57,034 29<br>12,575 31 | 1,452 3<br>1,915,309 8<br>584,672 8<br>4,106,784 1<br>39,257 5<br>13,972 5 |

Table 6.—Summary Statement of Operating Expenses for the Year ending June 30, 1913.

| * 1                      | 2                          | 3              | 4                    | 5                | 6                 | 7          | 8          | 9                     | 10               | 11                        | 12                 | 13                                  |
|--------------------------|----------------------------|----------------|----------------------|------------------|-------------------|------------|------------|-----------------------|------------------|---------------------------|--------------------|-------------------------------------|
|                          |                            |                |                      |                  |                   | 7          | faintenan: | CE.                   |                  |                           |                    |                                     |
| Name of Express Company. | Superin-<br>ten-<br>dence. | T. IV CRICS    | Office<br>Equipment. | Cars<br>Repairs. | Cars<br>Renewals. | Horses.    |            | Vehicles<br>Renewals. | VD mariament and | Transportation Equipment. | Other<br>Expenses. | Maintaining<br>Joint<br>Facilities. |
|                          | \$ ets.                    | \$ cts.        | \$ cts.              | \$ ets.          | \$ ets.           | \$ cts.    | \$ cts.    | \$ ets.               | \$ cts.          | \$ cts.                   | \$ cts.            | \$ cts.                             |
| *American                |                            | 3,370 44       | 2,336 60             |                  |                   | 3,537 57   | 5,914      | 625,566 60            | 949 62           | 40 43                     | 8 44               | 58 17                               |
| Canadian                 |                            | 1,595 74       | 1,378 75             |                  |                   | 1,260 00   | 3,853 10   | 11,680 85             | 924 67           | 144 47                    |                    |                                     |
| Dominion                 | 154 17<br>1 39             | 13 90<br>16 72 | 216 42               |                  |                   |            | 203 41     |                       | 79 26            | 75 69                     |                    |                                     |
| Total                    |                            |                | 21,232 94            |                  |                   | [17,775 45 | 61,143 50  | 17,307 27             | 12,088 20        | 2,336 11                  | 8 44               | 79 2                                |

<sup>\*</sup>Including National Express Co.

Table 6.—Summary Statement of Operating Expenses for the Year ending June 30, 1913.

| 14  | 15   | 16  | 17  | 18   | 19   | 20  | 21   | 22                 | 23  | 24   | 25  | 26                                  |
|---|--|---|---|--|--|---|--|--------------------|---|--|---|-------------------------------------|
|   | MAINTENA                                     | NCE—Con.  | ira   |  | Т  | RAFFIC EX   | PENSES.  |                    |   | TRA  | NSPORTATION                                       | Expenses                            |
| ame of Express Company.   | Maintain-<br>ing Joint<br>Facilities.<br>Cr. | Total<br>Mainten-<br>ance.                                | Superin-<br>tendence.                                   | Outside<br>Agen-<br>cie.                   | Advertising.   |   | Stationery<br>and<br>Printing.                     | Other<br>Expenses. | Total<br>Traffic.   | Superin-<br>tendence.  | Office<br>Employee                                | Commissions.                        |
| American ritish America anadian anadian Northern cominion reat Northern nited States ells, Fargo & Co | 62 90  | 56, 878 07<br>9, 156 73<br>56, 064 09<br>970 48<br>540 67 | 3,858 85<br>3,960 00<br>2,869 18<br>49,462 70<br>354 01 | 2,973 32<br>3,557 99<br>1,215 23<br>426 90 | 1,036 06<br>1,908 05<br>526 04<br>13,102 02<br>31 94 | 171 66<br>1,474 51<br>909 08<br>1,782 87<br>14 36<br>6 97 | 5 95<br>2,058 17<br>1,554 07<br>65,859 18<br>63 29 | 0 70               | 8,696 37<br>5 95<br>12,958 72<br>5,858 37<br>131,433 35<br>890 50 | 20, 285 99<br>52, 893 40<br>15, 962 88<br>148, 794 55<br>1, 281 53<br>425 02 | 347,213 61<br>75,822 43<br>716,643 51<br>4,944 01 | 80,918 27<br>338,575 54<br>5,859 77 |

<sup>\*</sup>Including National Express Co. †Not distributed.

Table 6.—Summary Statement of Operating Expenses for the Year ending June 30, 1913—Continued.

| 27   | 28   | 29   | 30   | 31  | 32                                     | 33  | 34                                      | 35  | 36                    | 37  | 38   | 39                                    |
|--|--|--|--|---|--|---|---|---|-----------------------|---|--|---------------------------------------|
|  |  |  |  |   | TRANSP                                 | ORTATION ]  | Expenses—                               | -Continued.                                     |                       |   |  |                                       |
| Name of Express Company.   | Wagon<br>Em-<br>ployees.   | Office<br>Supplies<br>and<br>Expenses.                 | Rent of<br>Local<br>Offices.                               | Stable<br>Em-<br>ployees.                       | Stable<br>Supplies<br>and<br>Expenses. | Train<br>Em-<br>ployees.                                    | Train<br>Supplies<br>and<br>Expenses.   | Transfer<br>Em-<br>ployees.                     | Transfer<br>Expenses. | Stationery<br>and<br>Printing.                          | Loss<br>and<br>Damage<br>Freight.            | Loss<br>and<br>Damage<br>Money.       |
|  | \$ cts.  | \$ ets.  | \$ cts.  | \$ cts.   | \$ ets.                                | \$ ets.   | \$ cts.                                 | \$ cts.   | \$ cts.               | \$ cts.   | \$ cts.                                      | \$ ets.                               |
| 1 *American 2 British America 3 Canadian 4 Canadian Northern 5 Dominion 6 Great Northern 7 United States | 87 48<br>166,975 53<br>43,384 68<br>290,395 82<br>4,156 59<br>2,155 72 | 40,439 72<br>4,764 83<br>92,244 29<br>459 97<br>373 45 | 41,003 47<br>11,374 07<br>420,408 37<br>1,220 97<br>542 06 | 15, 195 67<br>2, 222 05<br>29, 201 58<br>246 38 | 102,018 51<br>22,766 50                | 177 10<br>159,395 65<br>48,556 96<br>288,060 43<br>3,745 21 | 1,700 00<br>265 01<br>2,971 27<br>71 22 | 33, 154 96<br>2, 218 25<br>17, 692 00<br>604 20 | 774 40<br>13,714 05   | 104 80<br>45,941 83<br>12,449 10<br>96,443 93<br>806 19 | 39,729 51<br>4,500 16<br>93,978 29<br>552 85 | 1,033 26<br>48 52<br>5,942 09<br>5 05 |
| 8 Wells, Fargo & Co  Total   |  |  |  | 55,412 35                                       | 407,762 46                             | 529,874 40  | 6, 523 45                               | 83,719 22                                       | 16,727 73             |   | 156,631 84                                   | 7,252 40                              |

<sup>\*</sup>Including National Express Co.

TABLE 6.—Summary Statement of Operating Expenses for the Year ending June 30, 1913.—Continued.

| 40                       | 41                        | 42                         | 43              | 44                                       | 45                                       | 46   | 47  | 48   | 49  | 50               | 51         | 52        |
|--------------------------|---------------------------|----------------------------|-----------------|--|--|--|---|--|---|------------------|------------|-----------|
|                          |                           | Т                          | ANSPORTAT       | ION EXPEN                                | ises—Conti                               | rued,  |   | (  | GENERAL F   | Expenses.        |            |           |
| Name of Express Company. | Damage<br>to<br>Property. | Injuries<br>to<br>Persons. | Other Expenses. | Operating<br>Joint<br>Facilities.<br>Dr. | Operating<br>Joint<br>Facilities.<br>Cr. | Total<br>Trans-<br>portation.                      | Salaries<br>and<br>Expenses<br>General<br>Officers. | Salaries<br>and<br>Expenses<br>Clerks and<br>Attendants. | General<br>Office<br>Supplies<br>and<br>Expenses. | Law<br>Expenses. | Insurance. | Pensions. |
|                          | \$ ets.                   | \$ ets.                    | \$ ets.         | \$ cts.                                  | \$ ets.                                  | \$ cts.  | \$ cts.   | \$ ets.  | \$ ets.   | \$ ets.          | \$ ets.    | \$ ets    |
| *AmericanBritish America | 263 92                    | 959 10                     | 519 37<br>8 23  |  | 4,393 45                                 | 368,603 66<br>467 61                               |   | 20, 510 74<br>4 50                                       |   | 1,861 42         | 3,409 66   | 1,814 5   |
| Canadian Northern        | 196 23<br>328 08          | 698 76<br>150 00           | 733 79          |  | 3,565 49                                 | 1,390,605 33<br>323,674 49                         | 23,795 21<br>3,667 67                               | 60, 362 71<br>18, 914 90                                 | 14.783 12<br>865 44                               | Cr. 19 34        | 2,912 05   |           |
| Dominion                 | 386 94<br>6 82<br>5 57    | 1,624 79<br>85 35<br>39 02 |                 | 835 14                                   | 227 82                                   | 2,793,049 15<br>26,362 42<br>12,368 56<br>3,425 26 | 131 37<br>105 90                                    | 1,103 64   |   | 29 49            | 141 84     |           |
| Total                    | 1,187 56                  | 3,557 02                   | 4,634 03        | 4, 242 91                                | 23,801 82                                | 4,918,556 48                                       | 63, 507 40  | 284,993 26   | 39,875 74   | 3.859 74         | 11.465 93  | 56,412 4  |

<sup>\*</sup>Including National Express Co.

4 GEORGE

Table 6.—Summary Statement of Operating Expenses for the Year ending June 30, 1913—Concluded.

| 53   | 54                                    | 55   | 56   | 57   | 58  | 59   | 60  | 61   | 62   | 63   |
|--|---------------------------------------|--|--|--|---|--|---|--|--|--|
|  |                                       | Gener  | AL EXPENSES  | Continued.   |   |  | RECAPI  | TULATION OF E  | XPENSES.   |  |
| Name of Express Company.   | Stationery<br>and<br>Printing.        | Other<br>Expenses.                             | General<br>Administra-<br>tion Joint<br>Facilities.<br>Dr. | General<br>Administra-<br>tion Joint<br>Facilities.<br>Cr. | Total<br>General<br>Expenses.   | Maintenance  | Traffic<br>Expenses.  | Transportation Expenses.   | General<br>Expenses.   | Total<br>Operating<br>Expenses.  |
|  | \$ cts.                               | \$ cts.  | \$ cts.  | \$ cts.  | \$ cts.   | \$ ets.  | \$ cts.   | \$ cts.  | \$ cts.  | \$ ets.  |
| 1 *American. 2 British America. 3 Canadian. 4 Canadian Northern. 5 Dominion. 6 Great Northern. 7 United States. 8 Wells, Fargo Co. | 594 71<br>17,141 89<br>52 96<br>23 69 | 600 00<br>208 50<br>34,658 56<br>6 84<br>13 94 |  |  | 34,364 92<br>17 67<br>113,910 29<br>27,143 93<br>340,236,94<br>1,563 64<br>813 79<br>464 93 | 56,878 07<br>9,156 73<br>56,064 09<br>970 48<br>540 67 | 5 95<br>12,958 72<br>5,858 37<br>131,433 35<br>890 50<br>211 81 | 467 61<br>1,390,605 33<br>323,674 49<br>2,793,049 15<br>26,362 42<br>12,368 56 | 17 67<br>113,910 29<br>27,143 93<br>340,236 94<br>1,563 64<br>813 79 | 434,027 97<br>491 23<br>1,574,352 41<br>365,833 52<br>3,320,783 53<br>29,787 04<br>13,934 83<br>4,334 20 |
| Total  | 21,441 14                             | 36,495 50                                      | 1. (   |  | 518, 516 11   | 146,268 89   | 160, 203 25   | 4,918,556 48   | 518,516 11   | 5,743,544 73   |

<sup>\*</sup>Including National Express Co.

848 98

186 55

1,117 98

1,653 14

2,488 37 103,137 74

60 51 ......

247 06

SESSION

Table 7.—Summary Statement of Taxes and Assessments by Provinces for the Year ending June 30, 1913.

| ī   | 2                 | 3               | 4                           | 5                            | 6                                    | 7                             | . 8                            | 9                  | 10                  | 12      | 11                   | 13                  | JAL P   |
|---|-------------------|-----------------|-----------------------------|------------------------------|--------------------------------------|-------------------------------|--------------------------------|--------------------|---------------------|---------|----------------------|---------------------|---------|
|   |                   |                 |                             |                              |                                      |                               | P                              | PROVINCES.         |                     |         |                      |                     | APER I  |
| Name of Express<br>Company.                                     | New<br>Brunswick. | Nova<br>Scotia. | Prince<br>Edward<br>Island. | Quebec.                      | Ontario.                             |                               | Saskat-<br>chewan.             |                    | British<br>Columbia | Yukon.  | Foreign.             | Total<br>Amount.    | No. 20e |
| 1 *American   | \$ ets.           | \$ ets.         | \$ ets.                     | \$ cts.                      |                                      |                               | \$ cts.                        |                    | \$ ets.             | \$ cts. | \$ cts.              | \$ ets.<br>5,349 81 |         |
| 2 British America. 3 Canadian. 4 Canadian Northern. 5 Dominion. | 467 28            |                 |                             | 3,222 62<br>415<br>21,980 43 | 24,043 89<br>994,623 38<br>26,373 08 | 347, 00<br>671 28<br>2,090 58 | 10 00<br>142 02<br>5 1, 118 65 | 250 00<br>1,060 43 | 250 00<br>01        |         | 2. 274 16<br>†214 21 |                     |         |

342 50 25,619 04 56,693 49 3,377 80 1,270 67 1,560 43

6 Great Northern. 269 00 ......

7 United States....

946 94 3, 135 92

8 Wells, Fargo & Co.....

Total....

<sup>\*</sup>Including National Express Co.

Table 8.—Summary Statement of Equipment Owned for the Year ending June 30, 1913.

|         | 1  |      | 2                    |     | 3       |          | 4         |          | 5                                  |       | 6                   |                | 7                                |                       | 8                  |
|---------|--|------|----------------------|-----|---------|----------|-----------|----------|------------------------------------|-------|---------------------|----------------|----------------------------------|-----------------------|--------------------|
|         | Name of Express Company.   | Auto | mobiles.             | (   | Cars.   |          | r safes,  |          | Double<br>Vagons.                  |       | r-wheel<br>ucks.    |                | orses and<br>other<br>t Animals. |                       | senger's<br>afes.  |
|         |  | No.  | Amount.              | No. | Amount. | No.      | Amount.   | No.      | Amount.                            | No.   | Amount.             | No.            | Amount.                          | No.                   | Amount.            |
| 1       | *American  |      |                      |     | \$ ets. |          | \$ cts.   |          | \$ ets.                            | 78    | \$ ets.<br>1,153 25 |                | x \$ cts.<br>2,705 00            | 32                    | \$ cts.            |
| 3 4 5 6 | British America. Canadian Canadian Northern. Dominion Great Northern. United States. | 1 3  | 3,016 00<br>7,889 63 |     |         | 27<br>94 | 22,895 21 | 27<br>72 | 10,565 60<br>6,150 00<br>27,372 23 | 145   |                     | 86<br>578<br>6 |                                  | 213<br>55<br>494<br>4 | 12,700 84<br>54 30 |
|         | Wells, Fargo & Co  |      |                      |     |         |          |           |          | 44,090 83                          | ***** |                     |                |                                  | . ,                   | 18,005 51          |

<sup>\*</sup>Including National Express Co.

Table 8.—Summary Statement of Equipment Owned for the Year ending June 30, 1913.—Continued.

| Name of Express Company. | Messenger's Packing Trucks.                    | F   | Office<br>Fur-<br>niture<br>and<br>'ixtures.          |                                    | Office<br>Safes.  | 7                     | Single<br>Vagons.                   |                       | Sleighs.  | ]   | Stable<br>Equip-<br>ment.                  |     | All<br>Other<br>Equip-<br>ment.          | Total<br>Number.                        | Total Amount.   |
|--------------------------|--|-----|---|------------------------------------|---|-----------------------|-------------------------------------|-----------------------|---|-----|--|-----|--|---|---|
| No                       | No. Amount                                     | No. | Amount.   | NT.                                |   |                       |                                     |                       |   |     |  |     |  |   |   |
|                          |  |     |   | - 140,                             | Amount.   | No.                   | Amount.                             | No.                   | Amount.   | No. | Amount.                                    | No. | Amount.                                  |   |   |
|                          | 368 4,468 99<br>428 9<br>1,332 21,401 6<br>2 0 | 162 | 14,222 88<br>5,583 80<br>58,751 44<br>104 09<br>69 00 | 23<br>1<br>221<br>189<br>661<br>10 | 143 38<br>13,610 00<br>19,133 31<br>79,922 48<br>565 70<br>200 00 | 301<br>44<br>480<br>5 | 30,620 30<br>8,365 50<br>107,528 14 | 265<br>60<br>500<br>1 | 10, 340 89<br>5, 581 96<br>44, 697 33<br>23 75<br>40 00 | 18  | 5.802 31<br>3,545 00<br>22,759 52<br>62 36 | 2   | 25 34<br>679 10<br>5,748 91<br>79,301 38 | 430<br>1<br>2,661<br>656<br>5,738<br>41 | 168 72<br>150,668 13<br>89,361 71<br>670,141 66<br>2,972 74<br>1,190 50 |

<sup>\*</sup>Including National Express Co.

4 GEORGE V., A. 1914
TABLE 9.—SUMMARY Statement of Financial Paper

| 1  | 2  | 3                      | 4            | 5           |
|--|--|------------------------|--------------|-------------|
|  | Money Or                                     | DERS SOLD.             | TRAVELLERS   | CHEQUES.    |
| Name of Express Company.                                   | Domestic.                                    | Foreign.               | Domestic.    | FOREIGN.    |
|  | Amount.                                      | Amount.                | Amount.      | Amount.     |
|  | \$ cts.                                      | \$ cts.                | \$ cts.      | \$ cts      |
| *American  | 1,366,777 18                                 |                        | 858,950 00   | 1,017,690 0 |
| British America  | 11,660,595 50                                |                        |              | 159,970 00  |
| Canadian Northern. Dominion Great Northern. United States. | 5,066,163 001<br>31,390,643 78<br>223,055 16 | 3,507,653 74<br>538 03 | 897, 369 66  | 238, 541 3  |
| Wells, Fargo & Co  | 39,433 33                                    | 2,476 37               | 13, 180 00   |             |
| Total  | 49,773,324 10                                | 3,510,668 14           | 1,771,904 82 | 1,416,201 3 |

<sup>\*</sup>Including National Express Co.

Issued for the Year ending June 30, 1913.

| 6 | 7 | 8 | 9 | 10 | 11 | 12 | 13 |
|---|---|---|---|----|----|----|----|
|   |   |   |   |    |    | J  |    |

| "C.O.D."<br>Checks<br>Issued.   | Telegraphic<br>Transfers.          | Letters<br>of Credit<br>Issued. | OtherForms of Remittance Paper Issued. |   | Amount.        | Number<br>of Express<br>Offices<br>in<br>Canada. | Number of Offices Having Money Orders on Sale.   |
|---|------------------------------------|---------------------------------|--|---|----------------|--|--|
| \$ cts.   | \$ ets.                            | \$ ets.                         | \$ cts.                                |   | \$ cts.        |  |  |
| 150,587 88  | 18,938 73                          | 68,957 85                       | 120, 247 80                            |   | 3, 602, 149 44 | 142  | 112 1  |
| 1,569,723 50<br>1,061,543 62<br>4,395,145 85<br>89,590 32<br>19,603 13<br>23,694 72 | 260, 538 10<br>823 81<br>4, 638 00 | 844 11                          | 358,551 77<br>6,655 79                 | 1,085,562<br>450,218<br>2,654,308<br>18,557 | 56,988 15      | 896<br>598<br>1,680<br>40<br>36<br>12            | 874 3<br>598 4<br>4,690 5<br>39 6<br>20 7<br>7 8 |
| 7,309,889 02  | 286,853 43                         | 69,801 96                       | 905, 550 84                            | 4,401,314                                   | 65,044,193 61  | 3,409  | 6,340  |

