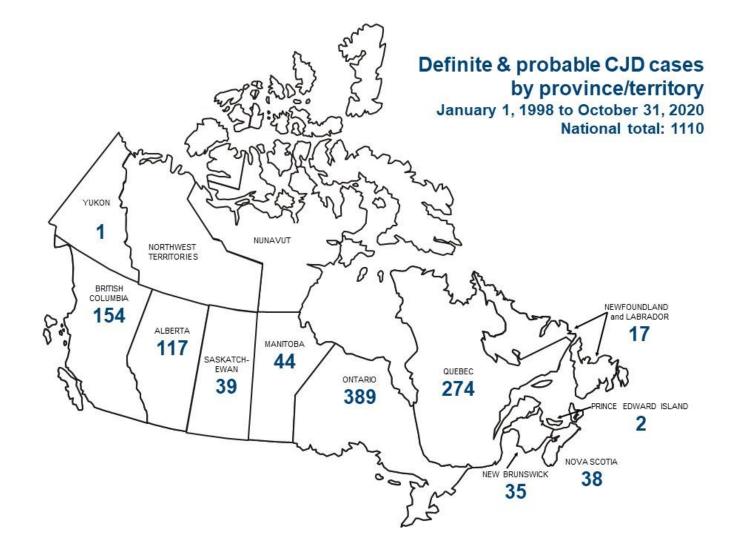

CJD CASES BY PROVINCE/TERRITORY AS OF OCTOBER 31, 2020







DEFINITE AND PROBABLE CJD, 1998-2020 AS OF OCTOBER 31, 2020

Deaths of Definite and Probable CJD										
Year	Sporadic	latrogenic	Familial	GSS	FFI	vCJD	Total			
1998	22	1	0	1	0	0	24			
1999	27	2	2	1	0	0	32			
2000	32	0	0	3	0	0	35			
2001	27	0	2	1	0	0	30			
2002	31	0	2	2	0	1	36			
2003	27	1	1	0	0	0	29			
2004	42	0	1	1	0	0	44			
2005	42	0	1	1	0	0	44			
2006	39	0	1	3	1	0	44			
2007	35	0	0	4	0	0	39			
2008	48	0	1	0	0	0	49			
2009	48	0	3	2	0	0	53			
2010	35	0	3	0	0	0	38			
2011	46	0	3	1	0	1	51			
2012	62	0	1	0	0	0	63			
2013	50	0	0	0	1	0	51			
2014	51	0	4	0	1	0	56			
2015	44	0	5	1	2	0	52			
2016	57	1	5	1	0	0	64			
2017	82	0	2	1	1	0	86			
2018	74	1	4	0	1	0	80			
2019	76	0	2	0	0	0	78			
2020	30	0	2	0	0	0	32			
Total	1027	6	45	23	7	2	1110			

Cases with definite & probable diagnosis to date

Gerstmann-Sträussler-Scheinker disease (GSS) Fatal familial Insomnia (FFI) Variant CJD (vCJD)




CJD DEATHS IN CANADA

Year of Death	Total CJD Cases	Population of Canada	Crude mortality rate
1998	24	30,244,982	0.79
1999	32	30,492,106	1.05
2000	35	30,783,969	1.14
2001	30	31,130,030	0.96
2002	36	31,450,443	1.14
2003	29	31,734,851	0.91
2004	44	32,037,434	1.37
2005	44	32,352,233	1.36
2006	44	32,678,986	1.35
2007	39	33,001,076	1.18
2008	49	33,371,810	1.47
2009	53	33,756,714	1.57
2010	38	34,131,451	1.11
2011	51	34,472,304	1.48
2012	63	34,880,248	1.81
2013	51	35,289,003	1.45
2014	56	35,675,834	1.57
2015	52	35,702,707	1.46
2016	64	36,286,400	1.76
2017	86	36,712,658	2.34
2018	80	37,589,262	2.13
2019	78	37,802,043	2.06

Cases with definite & probable diagnosis to date

Population estimates as of July each year. Source: http://www150.statcan.gc.ca/t1tbl1/en/tv.action?pid=171000901





REFERRALS OF SUSPECTED CJD REPORTED BY CJDSS, 1998-2020

AS OF OCTOBER 31, 2020

Year of Reporting	Numbers of Referrals	
1998	43	
1999	63	
2000	82	
2001	101	
2002	103	
2003	75	
2004	90	
2005	97	
2006	80	
2007	101	
2008	100	
2009	104	
2010	76	
2011	102	
2012	103	
2013	99	
2014	99	
2015	98	
2016	117	
2017	116	
2018	125	
2019	140	
2020	97	
Total	2211	



