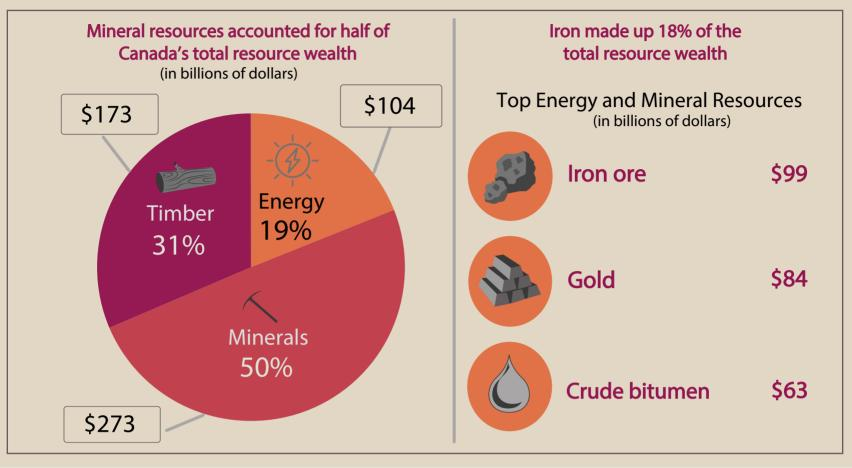
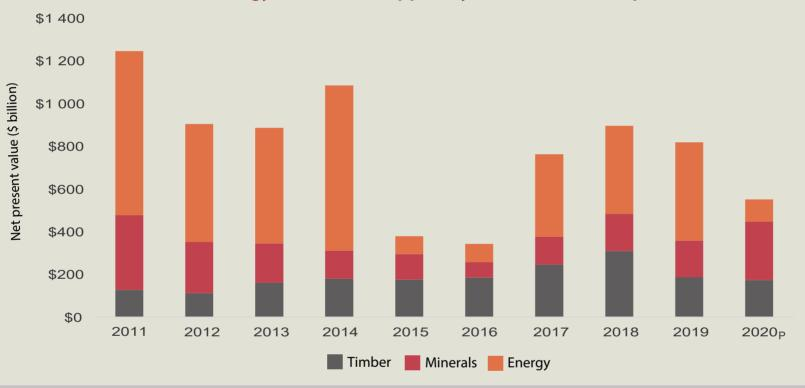
Preliminary Data on Canada's Natural Resource Wealth, 2020

The data on natural wealth reflects reserves of energy,¹ selected minerals² and timber³ (2020 preliminary).

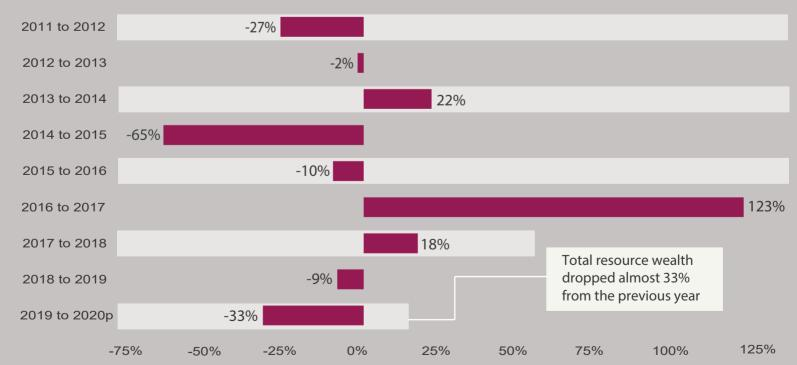
Canada's natural resource assets totalled \$550 billion in 2020



The value of energy resources dropped by 77% in 2020, compared with 2019



Year-over-year change for total natural resource wealth (2011 to 2020)



Notes:

p Preliminary

1. Established active reserves of coal, crude bitumen, crude oil and natural gas

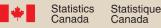
2. Proven and probable reserves of copper, nickel, diamonds, gold, iron, zinc, molybdenum, uranium and potash

3. Stocks that are physically accessible and available for harvesting

Source: Statistics Canada, Natural Resource Asset Accounts.

Catalogue number: 11-627-M ISBN: 978-0-660-40722-7

©Her Majesty the Queen in Right of Canada, as represented by the Minister of Industry, 2021



www.statcan.gc.ca

