
Catalogue 11-001E (Français 11-001F) ISSN 0827-0465

	eDaily	
S	statistics Canada	
Tuesday, April 4, 1989	NOT FOR LOAN	A 👯 🗿 1989
Major Release	NE S'EMPRUNTE PAS	LIERARY BIELIOTHÈQU
• The composite leading i	ndicator continued to post steady growth in Januar	3 ry. inued on page 2)



Canada: A Portrait

The release today of the 52nd edition of Canada: A Portrait marks a turning point in the evolution of its 60 year-old publishing history. Redesigned, and sporting a new title, this publication captures the tradition and technology of Canada while recording present Canadian conditions and recent progress.

The intent of *Canada*: A *Portrait* remains the same as it was in 1931: "It is an effort to survey the Canadian situation as a whole within a reasonable space, in a popular and attractive format, and at a cost which makes possible a wide distribution".

Combining over 200 colour photographs with charts, tables and concise text, the publication provides the latest facts and figures on a diverse range of subjects. Included in the subject matter are such topics as the land, history, education, arts and culture, communication, health and welfare, the government and legal system, the economy and the labour scene.

Canada: A Portrait (11-403E, \$19.95 plus \$3.05 shipping and handling) is now available at leading bookstores across Canada and through Statistics Canada's regional reference centres. See also "How to Order Publications."

For more information, contact Ellen Henderson (613-951-1114), Communications Division.







	Fede	ral Government Employment, December 1988	5
			Ū
a the second			

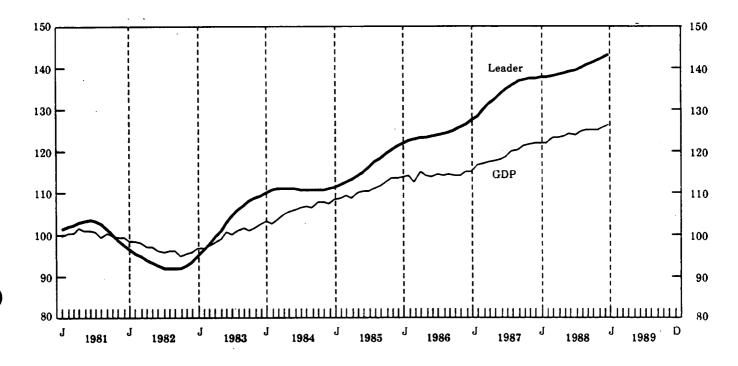
Regional Reference Centres

7

.

Composite Leading Indicator and GDP

1981 = 100



Composite Leading Indicator

January 1989

In January, the composite leading index rose by 0.5%, little changed from the gains posted since September. The indicators of final demand for business investment and housing continued to rise at a relatively fast rate. Overall, nine of the 10 components rose in January, the same number as in December and one more than in November. The overall increase and its widespread sources suggest that economic growth will continue through the early part of 1989.

The indexes related to housing accelerated in January. The house spending index rose by 1.5% while furniture and appliance sales grew by 0.7%. Sales of other durable goods slowed in the month, however, as auto sales declined at a time of rising consumer interest rates.

Business investment in plant and equipment remained a major source of growth. Employment in

business and personal services rose 0.7%. As well, the stock market posted a strong gain of 1.3% in January.

The indicators of manufacturing continued to increase slowly, partly because of an upturn in auto shipments to the United States. Strong investment spending also helped to raise new orders and the average work week.

(see table on page 4)

Available on CANSIM: matrix 191.

The April issue of Canadian Economic Observer (11-010, \$20/\$200) will be available the week of April 17. See "How to Order Publications".

For further information on this release, or about the next release dates, contact F. Roy-Mayrand (613-951-3627), International and Financial Economics Division.

Canadian Leading Indicators

	Percentage Change			Level
	November	December	January	January
Composite Leading Indicator $(1981 = 100)$				
Smoothed	0.4	0.5	0.5	143.3
Unsmoothed	-0.2	1.4	0.6	145.3
Retail Trade				
Furniture and appliance sales	0.4	0.4	0.7	12,631 5
Other durable goods sales	0.2	0.6	0.4	47,217 5
House Spending index ¹	0.9	0.8	1.5	149.8
Manufacturing				
New orders - durable	-0.4	-0.5	0.5	10,159 4
Shipment to inventory ratio – (finished goods ²)	-0.01	-0.00	-0.00	1.42
Average workweek (hours)	0.1	0.1	0.0	38.9
Business and personal service employment (thousands)	0.8	0.8	0.7	1,716
United States				
composite leading index (1967 = 100)	0.0	0.1	0.2	192.8
TSE300 stock price index (1975 = 1000)	0.3	0.4	1.3	3,391
Money supply (M1) (\$1981) ³	0.4	0.3	0.3	26,383 4

Composite index of housing starts (units) and house sales (MLS).
Difference from previous month.
Deflated by the consumer price index for all items.
Millions of 1981 dollars.
Millions of 1981 dollars, seasonally adjusted at an annual rate.

Data Availability Announcement

Federal Government Employment December 1988

Highlights

- Federal general government employment increased by 0.3% in December 1988 compared with December 1987. General government includes departments, agencies, boards, and commissions but excludes government enterprises.
- There were 368,811 general government employees in December 1988, an increase of 1,135 from the December 1987 level of 367,676.
- As compared with December 1987, employment for federal government enterprises decreased 4.2%, or 8,580, to 196,587 in December 1988. Privatization of some operations of enterprises was a major factor in the decrease.

• Compared to December 1987, total federal government employment decreased 1.3%, or 7,445, to 565,398 in December 1988.

Available on CANSIM: quarterly data located in matrix 2717; monthly data by province in matrix 2718; Canadian Armed Forces data in matrix 2720.

For more information on this release, contact Peter Dudley (613-951-1845), Public Institutions Division.

Publications Released

Canada: A Portrait Catalogue number 11-403E (Canada: \$19.95 + \$3.05 shipping and handling; Other Countries: \$19.95 + \$5.05 shipping and handling).


Canadian Forestry Statistics, 1986. Catalogue number 25-202 (Canada: \$26; Other Countries: \$31). Department Store Sales and Stocks, September 1988. Catalogue number 63-002 (Canada: \$13/\$130; Other Countries: \$14/\$140).

How to Order Publications

Statistics Canada publications may be purchased by mail order from Publication Sales, Room 1710, Main Building, Statistics Canada, Ottawa K1A 0T6 or phone 613-951-7277.

Please enclose cheque or money order payable to the Receiver General for Canada/Publications and provide full information on publications required (catalogue number, title, issue). Publications may also be ordered through Statistics Canada's offices in St. John's, Halifax, Montreal, Ottawa, Sturgeon Falls, Toronto, Winnipeg, Regina, Edmonton, Calgary and Vancouver, or from authorized bookstore agents or other booksellers.

A national toll-free telephone order service is now in operation at Statistics Canada. The toll-free line (1-800-267-6677) can be used by Canadian customers for the ordering of Statistics Canada products and services.



Statistics Canada's Official Release Bulletin for Statistical Information

Catalogue 11-001E. Price: Canada \$100/year: other countries \$125/year

Published by the Communications Division (Director – Douglas Newson) Statistics Canada, 3-N, R.H. Coats Bldg., Ottawa K1A 0T6.

Senior Editor: Greg Thomson (613-951-1116) Editor: Bonnie Williams (613-951-1103)

Published under the authority of the Minister of Regional Industrial Expansion and the Minister of State for Science and Technology. Statistics Canada should be credited when reproducing or quoting any part of this document. Extracts from this publication may be reproduced for individual use without permission provided the source is fully acknowledged. However, reproduction of this publication in whole or in part for purposes of resale or redistribution requires written permission from the Publishing Services Group, Permissions Officer, Canadian Government Publishing Centre, Ottawa, Canada K1A 0S9.

Regional Reference Centres

Statistics Canada's regional reference centres provide a full range of the bureau's products and services. Each reference centre is equipped with a library and a sales counter where users can consult or purchase our publications, microcomputer diskettes, microfiche, maps and more.

Each centre has facilities to retrieve information from Statistics Canada's computerized data retrieval systems CANSIM and Telichart. A telephone inquiry service is also available with toll free numbers for regional clients outside local calling areas. Many other valuable services – from seminars to consultations – are offered. Call or write your regional reference centre for information.

Newfoundland and Labrador

Advisory Services Statistics Canada 3rd floor Viking Building Crosbie Road St. John's, Newfoundland A1B 3P2

Local calls: 772-4073 Toll free service: 1-800-563-4255

Maritime Provinces

Advisory Services Statistics Canada North American Life Centre 1770 Market Street Halifax, Nova Scotia B3J 3M3

Local calls: 426-5331 Toll free service: 1-800-565-7192

Quebec

Advisory Services Statistics Canada 200 René Lévesque Bld. W. Guy Favreau Complex Suite 412 East Tower Montreal, Quebec H2Z 1X4

Local calls: 283-5725 Toll free service: 1-800-361-2831

National Capital Region

Advisory Services Statistical Reference Centre (NCR) Statistics Canada Lobby R.H. Coats Building Holland Avenue Ottawa, Ontario K1A 0T6

Local calls: 951-8116 If outside the local calling area, please dial the toll free number for your province.

Ontario Advisory Services Statistics Canada 10th Floor Arthur Meighen Building 25 St. Clair Avenue East Toronto, Ontario M4T 1M4 Local calls: 973-6586 Toll free service: 1-800-268-1151

Nipissing Region

Advisory Services Statistics Canada Civic Administration Centre 225 Holditch Street Sturgeon Falls, Ontario POH 2G0 Local calls: 753-3200 If outside the local calling area, please dial the toll free number given for Ontario residents.

Manitoba

Advisory Services Statistics Canada 6th Floor General Post Office Building 266 Graham Avenue Winnipeg, Manitoba R3C 0K4 Local calls: 983-4020 Toll free service: 1-800-542-3404

.

Saskatchewan Advisory Services Statistics Canada Avord Tower, 9th Floor 2002 Victoria Avenue Regina, Saskatchewan S4P 0R7 Local calls: 780-5405 Toll free service: 1-800-667-7164

Alberta and the Northwest Territories Advisory Services

Statistics Canada 8th Floor Park Square 10001 Bellamy Hill Edmonton, Alberta T5J 3B6

Local calls: (403) 495-3027 Toll free service: 1-800-282-3907 N.W.T. – Call collect (403) 495-3028

Southern Alberta

Advisory Services Statistics Canada Box 2390, Station M Room 245 220-4th Avenue South East Calgary, Alberta T2P 3C 1 Local calls: 292-6717 Toll free service: 1-800-472-9708

British Columbia and the Yukon Advisory Services Statistics Canada 3rd Floor Federal Building, Sinclair Centre 757 West Hastings Street Suite 440F Vancouver, B.C. V6C 3C9

Local calls: 666-3691 Toll free service: 1-800-663-1551 (except Atlin, B.C.) Yukon and Atlin, B.C. Zenith 08913



••• • .:

1.

.

•