## **Latest Developments in the Canadian Economic Accounts**

# An overview of revisions to the Financial and Wealth Accounts, 1990 to 2019



Release date: December 13, 2019



Statistique Canada



#### How to obtain more information

For information about this product or the wide range of services and data available from Statistics Canada, visit our website, www.statcan.gc.ca.

You can also contact us by

Email at STATCAN.infostats-infostats.STATCAN@canada.ca

**Telephone**, from Monday to Friday, 8:30 a.m. to 4:30 p.m., at the following numbers:

Statistical Information Service
 National telecommunications device for the hearing impaired
 Fax line
 1-800-263-1136
 1-800-363-7629
 1-514-283-9350

#### **Depository Services Program**

Inquiries line
 Fax line
 1-800-635-7943
 1-800-565-7757

#### Standards of service to the public

Statistics Canada is committed to serving its clients in a prompt, reliable and courteous manner. To this end, Statistics Canada has developed standards of service that its employees observe. To obtain a copy of these service standards, please contact Statistics Canada toll-free at 1-800-263-1136. The service standards are also published on <a href="https://www.statcan.gc.ca">www.statcan.gc.ca</a> under "Contact us" > "Standards of service to the public".

#### Note of appreciation

Canada owes the success of its statistical system to a long-standing partnership between Statistics Canada, the citizens of Canada, its businesses, governments and other institutions. Accurate and timely statistical information could not be produced without their continued co-operation and goodwill.

Published by authority of the Minister responsible for Statistics Canada

© Her Majesty the Queen in Right of Canada as represented by the Minister of Industry, 2019

All rights reserved. Use of this publication is governed by the Statistics Canada Open Licence Agreement.

An HTML version is also available.

Cette publication est aussi disponible en français.

# An overview of revisions to the Financial and Wealth Accounts, 1990 to 2019

### **Background**

Statistical revisions are carried out regularly in the Canadian System of Macroeconomic Accounts (CSMA) to incorporate the most current information available. Generally, these revisions are limited to the months or quarters within a given reference year, or, on an annual basis, to the preceding two to three years.

Periodically, comprehensive revisions are conducted, which generally entail revisions beyond the scope of the standard revision window. These provide an opportunity to enhance estimation methods and incorporate improved data sources and concepts.

A number of comprehensive revisions were incorporated in the third quarter 2019 release of the Financial and Wealth Accounts (FWA), which is comprised of the Financial Flow Accounts (FFA), the Other Changes in Assets Account (OCAA) and the National Balance Sheet Accounts (NBSA), and which represents an integrated set of accounts within the larger Canadian System of Macroeconomic Accounts (CSMA). The revisions were carried back to 1990 for certain instruments and sectors.

There were three main sources of revisions with the third quarter 2019 release of the FWA: the incorporation of new financial sectors, which resulted in new and restructured financial sub-sectors; the inclusion of additional instruments into a from-whom-to-whom (FWTW) framework; and statistical revisions arising from updates to specific concepts and methodologies. Altogether, these updates further align the FWA to international guidelines for compiling national accounts such as the System of National Accounts 2008 (SNA2008).

#### Extension to the existing classification of financial sectors

The FWA publishes a detailed set of accounts by institutional sector. The coverage of these sectors is comprehensive and greatly expands upon the five main institutional sectors that make up the domestic economy, namely non-financial corporations, financial corporations, general government, non-profit institutions serving households, and households. A detailed delineation of sub-sectors exists within the financial corporations sector. This is in recognition of their crucial role in the financial system at large and in their capacity as financial intermediaries and repositories of wealth.

The sector classification standard currently used in the CSMA is the Canadian Classification of Institutional Units and Sectors 2012 (CCIUS2012). This classification reflects many particularities of the Canadian economy and deviates to a degree from the SNA2008 recommendations. While the sector classification used in the FWA is generally aligned with the recommended Canadian and international standards, notable differences exist.

As a result, to improve sectoring within the FWA, selected financial sectors were re-aligned with the internationally standardized nomenclature and a catch-all sector was decomposed into more distinct and analytically useful sub-sectors where distinctive business models and intermediation activities could be better isolated. This will increase the analytical usefulness and transparency of the estimates by providing better distinctions between entities based on the risk they assume and the role they serve in the financial system. Additionally, many domestic and international stakeholders including policy makers, government departments and agencies, and international organizations require more detailed information to better understand and identify financial vulnerabilities within the financial system. More precise sector delineations help support these goals.

Table 1 presents the current classification of financial sectors used in the FWA, highlighting where changes have been made. Specifically, the previous sector "Other financial institutions" has been decomposed into four new sub-sectors. "Sales, finance and consumer loan companies" now includes other non-depository intermediaries and has been renamed to "Financial corporations engaged in lending". "Asset-backed securities" has been retitled "Financial vehicle corporations engaged in securitization transactions". Finally, certain sectors have been grouped under the new aggregate "Other financial intermediaries, except insurance corporations and pension funds".

Table 1
Summary of changes of the financial corporations sector classification

New sector classification for Financial corporations	Summary of changes			
Financial corporations	No changes			
Total monetary authorities	No changes			
Total chartered banks and quasi-banks	No changes			
Chartered banks	No changes			
Quasi-banks	No changes			
Insurance and pension funds	No changes			
Life insurance business	No changes			
Segregated funds of life insurance companies	No changes			
Trusteed pension plans	No changes			
Property and casualty insurance companies	No changes			
Total other private financial institutions	No changes			
Mutual funds	Improved coverage of closed-end funds			
Money market funds	No changes			
Other mutual funds	Improved coverage of closed-end funds			
Other financial intermediaries, except insurance corporations and pension funds	New aggregation of sub-sectors			
Financial vehicle corporations engaged in securitization transactions	Renamed from "Issuers of asset-backed securities"			
Financial corporations engaged in lending	Renamed from "Sales, finance and consumer loan companies" and expanded to include other non-depository credit intermediaries.			
Security and derivative dealers				
Specialized financial corporations and other financial intermediaries	The previously-published sector "Other private financial institutions" has been			
Financial auxiliaries	decomposed into these new sectors.			
Captive financial institutions and money lenders				

Source: Statistics Canada.

#### **Extension of the From-Whom-to-Whom framework**

A complimentary approach for identifying systemic risk in the financial system and enhancing analytical usefulness in the FWA involves the compilation of financial transactions and balance sheet information within a From-Whom-To-Whom (FWTW) framework. This approach explicitly identifies the financial interconnectedness across all sectors of the economy by linking financial assets and liabilities with their corresponding counterparties (i.e., a debtor borrowing funds from a creditor represents the two sides of a contractual loan agreement). This greatly aids in the identification of financial vulnerabilities and how risk may impact the broader financial system.

With the third quarter 2019 release of the FWA three new instruments have been added to the FWTW data visualization tool: currency and deposits in both domestic and foreign currencies and consumer credit. In the case of currency and deposits there are multiple options for where depositors can place their money. This adds to the complexity of the counterparty relationships, but also provides a powerful tool for examining the coherence of estimates. For this reason, the development of FWTW estimates for certain instruments also resulted in statistical revisions at the aggregate level.

Table 2
A comparison of detail available in Financial and Wealth Accounts versus a From-Whom-to-Whom framework

	Third quarter 2018	Fourth quarter 2018	First quarter 2019	Second quarter 2019	Third quarter 2019	
		millions of dollars				
Financial and wealth accounts						
Household currency and deposit assets	1,335,149	1,371,200	1,381,226	1,402,089	1,417,911	
From-Whom-to-Whom						
Liabilities with households	1,335,149	1,371,200	1,381,226	1,402,089	1,417,911	
Total monetary authorities	57,931	58,881	58,718	59,918	60,091	
Chartered banks	980,674	1,010,508	1,015,232	1,028,084	1,041,641	
Quasi-banks	272,767	277,445	282,863	289,576	291,557	
Financial government business enterprises	19,755	20,334	20,339	20,439	20,504	
Federal government	4,022	4,032	4,074	4,072	4,118	

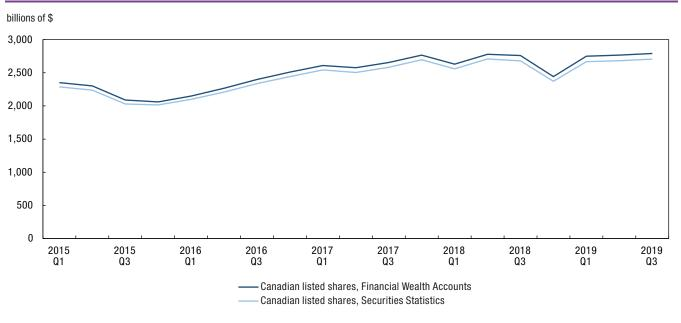
Source: Statistics Canada Table 36-10-0580-01 and Data Visualisation Financial accounts on a from-whom-to-whom basis (71-607-X2018015).

## Other statistical, conceptual, and methodological revisions

#### Securities reconciliation and integration—equities

The International Accounts and Trade Division (IATD) at Statistics Canada produces information on <u>securities</u> <u>statistics</u>. This includes debt securities such as bonds and commercial paper and equities such as shares listed on public exchanges. As part of the comprehensive revision, updated information for debt securities, which had been previously incorporated into the FWA, was integrated across a number of instruments on the issuer (liability) side. Additionally, to coincide with IATD's release of detailed information on equities, the FWA conducted a reconciliation exercise to align listed share liabilities by institutional sector. Some differences exist between the FWA and IATD due to classification and methodological differences and these will be addressed going forward.

Chart 1
Total listed share liabilities, Financial Wealth Accounts versus Securities Statistics



Source: Statistics Canada, Tables 36-10-0622-01 and 36-10-0580-01.

#### **Revisions to other sectors and instruments**

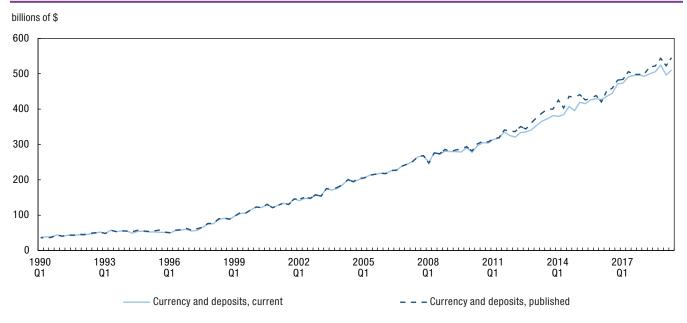
Table 3 summarizes other changes that were incorporated into the certain FWA time series.

Table 3
Other changes incorporated into the Financial and Wealth Accounts (FWA) time series

Revision	Description of change
Revisions and reclassifications to currency and deposits	Statistics Canada uses aggregate information provided by Canadian chartered banks and other deposit-taking institutions to estimate the stock of currency and deposits by sector. This information follows prevailing business accounting rules in classifying chartered bank deposit liabilities. As such, it includes covered bonds, bearer-deposit notes, and other securities issued by chartered banks. In the past these bank liabilities have been re-classified to bonds and other short-term securities from currency and deposits to better align with recommended international macroeconomic accounting standards. With this revision additional amounts of negotiable securities contained in currency and bank deposit liabilities were identified and re-classified. Additionally, the information used to estimate non-resident currency and deposit assets held by Canadian banks also underwent significant reclassification to better delineate securities and ensure these securities were only being accounted for in one instrument.  Additionally, the treatment of cash and coins in circulation was revisited resulting in re-allocations between primarily the household and non-financial corporations sectors. This was done to better reflect the distribution of physical cash and coins held by Canadian households and businesses such as retailers that have physical cash on premises.
Revised treatment of bankers' acceptances	Previously, the FWA did not fully articulate the role of banks as intermediaries regarding bankers' acceptances. This treatment has been revised to identify the relationship between banks and non-financial corporations as one of lender and borrower with the latter having a loan liability with banks, who possess the corresponding loan asset and who are shown as issuers of these acceptances that can be bought and sold on financial markets. The end result was a reduction in short-term paper liabilities for non-financial corporations with a corresponding increase in their loan liabilities with banks. Overall, the total liabilities of non-financial corporations did not change because of this new methodology. For the chartered banking sector, total lending increased by the amount attributed to the loan aspect of bankers' acceptances while short-term paper liabilities of banks increased by the amount of bankers' acceptances issued by the institutions (i.e., excluding own acceptances purchased).
Revisions to household sector non-mortgage loans and consumer liabilities	Revisions to household non-mortgage and consumer credit liabilities were primarily due to the incorporation of updated information on student loans as well as data on credit unions.
Enhanced coverage of closed-end funds in the Other mutual funds sector	The Other mutual funds sector now includes closed-end funds that were not captured in existing data sources. While the levels of assets of these types of funds are relatively small this helps lay the groundwork for a more granular accounting of open versus closed-end funds.
Revisions to foreign direct investment in equity to better delineate listed from unlisted shares in the FWA	In the FWA a distinction is made between equities that are listed on public exchanges and those that are not. To improve the split between listed and unlisted shares in the FWA, work was undertaken to obtain information on the shares of foreign direct investment, previously considered as unlisted shares, that was in fact publically listed. These amounts were subsequently re-classified as listed equity in the FWA.

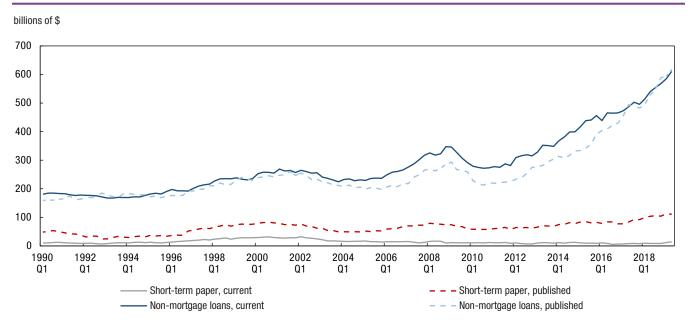
Source: Statistics Canada.

Chart 2
Revisions to currency and deposit assets, private non-financial corporations



Source: Statistics Canada, Table 36-10-0580-01.

Chart 3
Revisions to short-term paper and non-mortgage loan liabilities, private non-financial corporations



Source: Statistics Canada, Table 36-10-0580-01.

### **Future directions**

There are other future developments planned for the FWA, including further incorporation of instruments into a from-whom-to-whom framework. Additionally, further alignment of the current FWA sector and category classification with international standards is under review. Lastly, the portion of the NBSA covering lending to both households and non-financial corporations will be expanded and estimated on a monthly basis as the Monthly Credit Aggregates program.