
Office of the Auditor General of Canada **Quarterly Financial Report** for the quarter ended 30 September 2022



du Canada

For more information, contact

Communications Office of the Auditor General of Canada 240 Sparks Street Ottawa, Ontario Canada K1A 0G6 Telephone: 613-995-3708 or 1-888-761-5953 (toll-free)

Fax: 613-957-0474

Hearing impaired only TTY: 1-613-954-8042

Email: Communications@oag-bvg.gc.ca

Website: www.oag-bvg.gc.ca

ISSN 1927-1972

Statement outlining results, risks, and significant changes in operations, personnel, and program

Introduction

This quarterly report has been prepared by management as required by section 65.1 of the *Financial Administration Act* and in the form and manner prescribed by the Treasury Board, and it should be read in conjunction with the Main Estimates. This quarterly report has not been subject to an external audit or review.

The Office of the Auditor General of Canada (OAG) has 1 program activity: legislative auditing. The OAG conducts independent audits and studies that provide objective information, advice, and assurance to Parliament, government, and Canadians.

Mandate

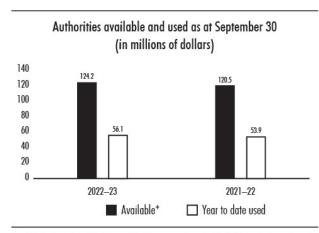
The Auditor General of Canada is an Officer of Parliament, who is independent from the government and reports directly to Parliament. The duties are set out in the *Auditor General Act*, the *Financial Administration Act*, and other acts and orders-in-council. These duties relate to legislative auditing and, in certain cases, to monitoring of federal departments and agencies, Crown corporations, territorial governments, and other entities.

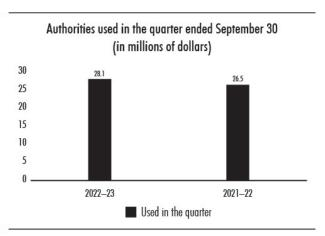
Basis of presentation

This quarterly report has been prepared by management using an expenditure basis of accounting. The accompanying Statement of Authorities includes the OAG's spending authorities granted by Parliament and those used by the OAG, consistent with the Main Estimates for the 2022–23 fiscal year. This quarterly report provides financial information on the use of spending authorities. The OAG uses the full accrual method of accounting to prepare and present its annual financial statements that are part of the departmental results reporting process. However, the spending authorities voted by Parliament remain on an expenditure basis.

Highlights of quarterly and year-to-date results

The authorities available for use increased mainly as a result of an approved reprofile request that was included in our 2022–23 program integrity funding. The authorities used increased primarily as a result of changes in the workforce.





^{*} Includes only authorities available for use and granted by Parliament at quarter-end.

Risks and uncertainties

There are no significant risks and uncertainties to report.

Significant changes in operations, personnel, and program

There were no significant changes in operations, personnel, and program during the second quarter of the 2022–23 fiscal year.

Approved by:

| Original signed by | Original signed by | | |
|---|--|--|--|
| Karen Hogan, FCPA, FCA Auditor General of Canada | Vicki Clement, CPA, CA Interim Assistant Auditor General and Chief Financial Officer | | |

Ottawa, Canada 29 November 2022

Statement of authorities (unaudited)

| | Fiscal year 2022–23 | | | Fiscal year 2021–22 | | | |
|---|---|--|--|--|--|--|--|
| | Total available for use for the year ending 31 March 2023* | Used during the quarter ended 30 September 2022 | Year to date used at quarter-end | Total available for use for the year ended 31 March 2022* | Used during the quarter ended 30 September 2021 | Year to date used at quarter-end | |
| | (in thousands of dollars) | | | | | | |
| Vote 1—Program expenditures | 113,975 | 25,479 | 50,276 | 110,673 | 23,790 | 48,326 | |
| Less revenues netted against program expenditures | (2,660) | (620) | (620) | (2,660) | (375) | (641) | |
| Net Vote 1— Program expenditures | 111,315 | 24,859 | 49,656 | 108,013 | 23,415 | 47,685 | |
| Budgetary statutory authorities | 12,869 | 3,217 | 6,434 | 12,523 | 3,131 | 6,262 | |
| Total budgetary authorities | 124,184 | 28,076 | 56,090 | 120,536 | 26,546 | 53,947 | |
| Non-budgetary authorities | _ | - | _ | - | _ | _ | |
| Total authorities | 124,184 | 28,076 | 56,090 | 120,536 | 26,546 | 53,947 | |

 $^{^{}st}$ Includes only authorities available for use and granted by Parliament at quarter-end.

Departmental budgetary expenditures by standard object (unaudited)

| | Fiscal year 2022–23 | | | Fiscal year 2021–22 | | | | | |
|--|---|---|--|--|---|--|--|--|--|
| | Planned expenditures for the year ending 31 March 2023 | Expended during the quarter ended 30 September 2022 | Year to date expended at quarter-end | Planned expenditures for the year ended 31 March 2022 | Expended during the quarter ended 30 September 2021 | Year to date expended at quarter-end | | | |
| e 10 | (in thousands of dollars) | | | | | | | | |
| Expenditures: | | | | | | | | | |
| Personnel | 102,635 | 24,894 | 49,509 | 100,316 | 23,695 | 46,977 | | | |
| Transportation and communications | 3,200 | 334 | 688 | 3,500 | 168 | 279 | | | |
| Information | 1,000 | 182 | 526 | 1,000 | 96 | 297 | | | |
| Professional and special services | 13,629 | 2,932 | 4,250 | 11,880 | 2,658 | 5,142 | | | |
| Rentals | 2,750 | 218 | 1,383 | 2,750 | 174 | 1,508 | | | |
| Repair and maintenance | 160 | 47 | 62 | 225 | 4 | 21 | | | |
| Utilities, materials, and supplies | 170 | 11 | 16 | 225 | 16 | 30 | | | |
| Acquisition of machinery and equipment | 3,250 | 77 | 275 | 3,250 | 101 | 320 | | | |
| Other subsidies and payments | 50 | 1 | 1 | 50 | 9 | 14 | | | |
| Total gross budgetary expenditures | 126,844 | 28,696 | 56,710 | 123,196 | 26,921 | 54,588 | | | |
| Less revenues netted aga | inst expenditures: | | | | | | | | |
| Costs recovered | | | | | | | | | |
| Members of the Canadian Council of Legislative Auditors (CCOLA) | (660) | (28) | (28) | (660) | (7) | (36) | | | |
| International audits | (2,000) | (592) | (592) | (2,000) | (368) | (605) | | | |
| Total cost recovered | (2,660) | (620) | (620) | (2,660) | (375) | (641) | | | |
| Total net budgetary expenditures | 124,184 | 28,076 | 56,090 | 120,536 | 26,546 | 53,947 | | | |