Patents Copyright Trade-marks Industrial Design

Integrated Circuit Topography



A GUIDE TO PATENTS



LKC 226 .H2 G8 1991



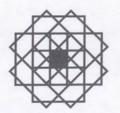
Canadä



Consumer and Corporate Affairs Canada Consommation et Corporations Canada

Pour obtenir un exemplaire de la présente publication en français (*Le guide des brevets*), veuillez vous addresser à la :

Direction des communications Consommation et Corporations Canada Ottawa (Ontario) K1A 0C9






A GUIDE TO PATENTS

Industry Canada Library - Queen	1
JAN 3 0 2014	-
Industrie Canada Bibliothèque - Queen	

.

CONSUMER AND CORPORATE AFFAIRS CANADA



CANADIAN CATALOGUING IN PUBLICATION DATA

A guide to patents

Issued also in French under the title : Le guide des brevets. ISBN 0-662-18468-8 DSS Cat. No. RG 43-23/1991E

1. Patents—Canada—Handbooks, manuals, etc. 2. Patent offices—Canada—Handbooks, manuals, etc.

3. Inventions-Canada.

I. Canada. Consumer and Corporate Affairs Canada.

T339.C32 1991 346.71'0486 C91-098526-X

© Minister of Supply and Services Canada 1991 CCAC No. 191 00112 E 91-02



Text pages printed on recycled paper

TABLE OF CONTENTS

Introduction	
Patents Fuel Progress	5
Purpose of This Guide	5
Who We Are: The Canadian Patent Office	5
Patent protection	
What Is a Patent?	7
What Can You Patent? Novelty, Utility, Ingenuity	78
Registered Patent Agents	8
When to Apply for a Patent	9
The First Steps Towards Patent Protection The Preliminary Search Searching at the Patent Office	9 9 9
Searching at a Public Library Preparing a Patent Application	10
Assisting Your Patent Agent	10
Filing Your Application	11
Requesting Examination	11
Filing Prior Art and Protests Special Order Examination	11 12
Next Steps: The Prosecution	12
The Examiner's Task	12
Patent Office Letter of Rejection	12
Responding to Rejection	12
Helping Your Agent With Amendments	12
Reconsideration by the Examiner	13
Appealing	13
Re-examination of a Granted Patent	13
Reissue and Disclaimer Filing a Second Application	13 13
Summary of Steps to Obtain a Patent in Canada	13
Applying for a Patent Outside Canada Convention Priority	14
The Patent Co-operation Treaty	14

What Does "Protection" Mean?	15
Patent Infringement	15
Protection Before Grant	15
Trade Secrets	15
Patent Marking and "Patent Pending"	15
Fees	16
Marketing and Licensing	16
Marketing Your Invention	16
Help With Marketing	16
Compulsory Licences	17
Medicine and Food	17
Abuse of Patent Rights	17
Corresponding With the Patent Office	17


Patent information

Wealth of Technical Know-how	19
Your R&D Partner	19
Summary of Benefits of a Patent Search	20
General Enquiries	20

Appendix	A -		
Format of	the	application	21

Appendix B -	
Filing an application	25

27 Glossary



INTRODUCTION

Patents Fuel Progress

Where would we be without patents? At a more primitive stage of industrial development, without a doubt. Technological progress and economic strength in modern industrialized nationsand Canada is no exception-depend greatly on the patent system both at home and abroad.

Patents offer inventors monopolies on their creations for specific periods, and thus provide incentives for research and development. Without the possibility of patent protection, many people might not take the risks or invest the time and money involved in devising and perfecting new products. Our society would be deprived of thousands of innovations, from the proverbial better mousetrap to new medicines, communications systems, energy sources, and so on. And without new products the economy would quickly stagnate.

But patents do more than keep creative wheels spinning. They are also a means of technological exchange. Each patent document describes a new aspect of a technology in clear and specific terms and is available for anyone to read. They are made public specifically to promote the sharing of knowledge. As such, they are vital resources for businesses, researchers, inventors, academics and others who need to keep up with developments in their fields.

Purpose of This Guide

This booklet explores the two main ways patents may be important to you the inventor, business person or researcher—as a source of protection and of information. The guide is designed to be your introduction to patents and patenting procedures, and to outline how you can use the resources of the Canadian Patent Office to further your business or research venture.

It is not, however, a comprehensive text on patent laws (these are available in many libraries). Nor is it a substitute for the professional advice you may need from a registered patent agent to assist you in protecting your invention.

For more detailed information on patenting procedures, consult the Patent Act, Patent Rules and Manual of Patent Office Practice, all available from the Canadian Government Publishing Centre, Supply and Services Canada, 45 Sacre Coeur Blvd., Hull, Quebec K1A 0S7.

Who We Are: The Canadian Patent Office

The federal agency responsible for granting patents in Canada is the Canadian Patent Office, directed by the Commissioner of Patents.

The role of the Patent Office in Granting patents is to acquire and disseminate technological information and to encourage the creation, adoption and exploitation of inventions.

The Patent Office is part of a larger agency called the Intellectual Property Directorate, which comes under Consumer and Corporate Affairs Canada, the federal department responsible for promoting the fair and efficient operation of the marketplace. The Intellectual Property Directorate is responsible not only for patents, but for all intellectual property rights including copyrights, industrial designs, trademarks and integrated circuit topographies.

The main functions of the Patent Office are to: receive and examine applications for patents and grant patents to qualifying applicants; record assignments of patents; maintain search files of Canadian and foreign patent documents and a search room for public use in researching patent documents and records; offer copies of Canadian patents prior to Patent No. 445 931 for sale to the public; and publish and disseminate patent information.

The Patent Office has approximately 250 employees, about 100 of whom are examiners with extensive technical and legal training. These specialists in various fields of invention examine patent applications, some 35 000 of which are received each year.

The archives of the Patent Office constitute the largest collection of technological information in Canada. A detailed classification system helps people retrieve this information.

PATENT PROTECTION

What Is a Patent?

Through a patent, the government gives you, the inventor, the right to exclude others from making, using or selling your invention from the day the patent is granted to a maximum of 20 years after the day on which you filed your patent application. You can use your patent to make a profit by selling it, licensing it or using it as an asset to negotiate funding.

In exchange, you are expected to provide a full description of the invention so that all Canadians can benefit from this advance in technology and knowledge. The Patent Office will publish your application 18 months from the earlier of, a) your filing date in Canada, or b) your filing date abroad under an international treaty; this date is known as the "convention priority date." (See Applying for a Patent Outside Canada, page 14).

People may then read about, though not make, use or sell, your invention without your permission. Only after your patent has expired may anyone freely make, use or sell your invention. The idea is to promote the sharing of technological information while giving you a monopoly on your creation. To sum up, a patent is: 1) a document protecting the rights of the inventor, 2) a repository of useful technical information for the public.

The rights conferred by a Canadian patent extend throughout Canada, but not to foreign countries. You must apply for patent rights in other countries separately. Conversely, foreign patents do not protect an invention in Canada.

People occasionally confuse patents with copyrights, industrial designs, trade-marks and integrated circuit topographies. Like patents, these are rights granted for intellectual creativity and are forms of intellectual property. However:

 patents are for new technologies (process, structure and function);

 copyrights are for literary, artistic, dramatic or musical works and computer software;

 industrial designs are for the shape, pattern or ornamentation applied to an industrially produced object;

a trade-mark is a word, symbol or picture-or combination of these-used to distinguish the goods or services of one person or organization from those of another.

 integrated circuit topographies refer to the three-dimensional configuration of the electronic circuits embodied in integrated circuit products or layout designs.

What Can You Patent?

Suppose you are the proud inventor of an electric door lock. How do you know if you can obtain a patent for it? There are three basic criteria for patentability.

First, the invention must be new (first in the world). Second, it must be useful (functional and operative). Finally, it must show inventive ingenuity and not be obvious to someone skilled in that area.

The invention can be a product (a door lock), a composition (a chemical composition used in lubricants for door locks), an apparatus (a machine for making door locks) or a process (a method for making door locks), or an improvement on any of these. Ninety percent of patents are, in fact, for improvements to existing patented inventions.

A patent is granted only for the physical embodiment of an idea—e.g. the description of a plausible door lock—or for a process that produces something saleable or tangible. You cannot patent a scientific principle, an abstract theorem, an idea, a method of doing business, a computer program, or a medical treatment. Nor can you patent inventions having illicit or immoral purposes.

What Can You Patent?

Yes

- new kind of door lock
- apparatus for building door locks Romeo and Juliet .
- process for lubricating door locks .
- . method of making door locks
- . improvements on any of these

Novelty, Utility, Ingenuity

A Novelty To be granted a patent you must be the original inventor of your door lock (or the assignee of the inventor). And it must be the first such door lock in the world.

What's more, you cannot obtain a valid patent in Canada if your invention was made public before you filed the application. There is, however, a one-year exception. If you, or someone who learned of the invention from you, discloses it publicly, you can still file in Canada within the year following that disclosure. (This applies to Canadian patents, but not necessarily to foreign ones.)

B Utility A valid patent cannot be obtained for something that doesn't work, or that has no useful function. If your door lock does not work, it will fail the utility test.

No

- E = MC²
- process for refining an illegal substance
- a business plan

C Inventive Ingenuity To be patentable, your invention must be a development or an improvement that would not have been obvious beforehand to workers of average skill in the technology involved. You can't offer an electric door lock that's merely a bit faster or stronger than others and that any door lock designer could easily come up with. Your door lock must elicit a "why-didn't-I-think-ofthat" reaction from other designers in the field.

You may obtain a patent for an improvement to an existing patented invention, but keep in mind that the original patent may still be in force. Hence, manufacturing or marketing the product with your improvement would probably be an infringement. This situation is often resolved by agreement between the patentees to grant licences to each other.

Registered Patent Agents

Preparing and prosecutingfollowing through on-a patent application is a complex task. Prosecution involves corresponding with the Patent Office, making any necessary amendments to the application, and fixing the legal scope of the patent protection. All this requires broad knowledge of patent law and Patent Office practice-knowledge that you can expect from a specialist known as a registered patent agent. A trained patent agent can save you from many headaches caused by such things as a poorly drafted patent that inadequately protects your invention. Hiring such an agent is not mandatory but is highly recommended, and most inventors do so.

Registered patent agents must pass rigorous examinations in patent law and practice before they may represent inventors before the Patent Office. Beware of unregistered patent agents; they are not authorized to prosecute applications and are not subject to Patent Office discipline. A list of registered patent agents is kept in the Patent Office.

Patent agents' fees are not regulated by the Patent Office. You and your agent should agree on fees before work on your application begins.

Once you've appointed a patent agent, the Patent Office will correspond with no one else about the prosecution of your application. You may, however, change patent agents at any time.

The Patent Office can provide you with a list of registered agents, but cannot recommend any particular one to you. Your local telephone directory is another source of agents' names.

When to Apply for a Patent

In Canada, patents are given to the first inventor to file an application. Therefore, it's wise to file as soon as possible after completing your invention, in case someone else is on a similar track. Even if you can prove that you were the first to conceive of the invention, you lose the race if a competing inventor files before you do. On the other hand, filing too soon, while you're still developing your invention, may mean omitting essential features from the application. You may then have to reapply, adding to your expenses and risking possible patent disputes.

It's imperative, also, not to advertise, display or publish information on your invention too soon. Public disclosure of your invention before filing will make it impossible to obtain a valid patent. There is an exception in Canada if the disclosure was made by the inventor, or someone who learned of the invention from the inventor, less than one year before filing. Most other countries require filing before use or written disclosure anywhere.

The First Steps Towards Patent Protection

The Preliminary Search

The first step your agent will likely recommend is a preliminary search of existing patents. This will determine if your door lock, or a similar one, has ever been patented before. If so, there's no point in proceeding further, and knowing this beforehand can save you much time and money. Obtaining the information, however, is not as simple as it may sound. You must compare your invention to others and weigh similarities and differences. That's where you are wise to rely on the expertise of your patent agent.

Preliminary searches are not always successful. That is, sometimes the patent examiner finds prior patents or literature that did not turn up in the preliminary search. So don't count on obtaining the patent until it's actually in hand.

Searching at the Patent Office

The only way to conduct a patentability or infringement search on your own, without a patent agent, is by visiting the Patent Office in person. However, you are strongly advised to engage a patent agent or searching firm for this important work. Patent Office staff can direct you and give you useful information but will not do the search for you. The Patent Office in Place du Portage, Phase I, Hull, Quebec, holds over one million Canadian patents. These are classified into more than 350 subject classes and over 35 000 subclasses. An example of a class is "Optics" with the subclasses "Holography," "Reflectors," "Refractors," and so on.

In addition, there are about five million American patents classified according to a similar system and available for public scrutiny in the same building.

As a first-time visitor, you may feel overwhelmed by the prospect of a search through so many patents. However, the Technological Information Services Division of the Patent Office will be pleased to help you decide which classes and subclasses to investigate.

The Patent Office is open from 8:00 a.m. to 4:45 p.m. Eastern Time, Monday through Friday, except on legal holidays.

Searching at a Public Library

Some public libraries have the subject index, the class schedules and the class listings, giving lists of Canadian patents in specific search fields, on microfiche. You can use this information in conjunction with a publication called the *Patent Office Record* to conduct a rough preliminary search. Library staff can explain the system. You'll find some descriptive information on patents issued prior to 1976 in the *Patent Office Record*. The abstracts of patents issued after 1976 are on microfiche at some libraries. They also may have the cover pages, claims and drawings of post-1976 patents on microfiche. Some libraries have all the class definitions on microfiche.

Preparing a Patent Application

A patent application consists of an abstract, a specification and often drawings.

The abstract is a brief summary of the contents of the specification.

The specification comprises: **A** a clear and complete description of the invention and its usefulness;

B claims which define the boundaries of patent protection.

Your specification must be so clear and complete that it will enable anyone with average skill in the technology to make or use the invention.

Information you specify as protected by your claims cannot be used freely (copied, manufactured or sold) by others until the patent expires. Information not protected by your claims can be used immediately by anyone. The challenge is to draft the claims so that your invention is defined broadly enough to provide maximum protection against potential infringers, while at the same time being sufficiently specific to identify your invention and distinguish it from all prior inventions.

Appendix A shows an example of a patent application.

Assisting Your Patent Agent

You can assist your agent to obtain the strongest possible patent and avoid unnecessary costs by providing him or her with the right information. Carefully prepare a statement covering the following points: **1** Subject matter of the invention.

2 A broad description of the invention.

3 Objectives of the inventionits main practical advantages over existing practices or products.

4 The "preferred practice," that is, the most appropriate use of your invention, giving details of at least one practical application. (For example, if you invented a new knitting machine, you should specify what items, such as stockings, sweaters, bags, etc., the machine makes best. You should also mention normal variations to be expected, e.g. how many stockings in a batch of 10 000 knitted by your machine will be defective.) 5 Features of the invention that are new and distinguish it from what has come before. State these features regardless of whether they may be patented.
6 The scope of the invention—the materials, compositions, conditions, etc., used to obtain good results.

7 Limitations. (Can one obtain satisfactory results throughout the given range of the invention, or are there exceptions?)
8 Results of laboratory or commercial tests illustrating both preferred practice and the conditions under which one could expect unfavourable or hazardous results.

9 Lists of relevant patents or technical articles you've already found in any literature search, including full details such as name of inventor, number of patent, country and date of issue, or name of periodical and date. Indicate the similarities and differences of practices or products relevant to your invention.

10 An indication of any disclosure you have made.

 Your name, address and citizenship.

12 All countries in which you would like to file for a patent.

Filing Your Application

Filing a patent application means preparing a formal application together with a written petition (see Appendix B) asking the Commissioner of Patents to grant you a patent. You must pay the prescribed filing fee and submit the following: **A** petition, **B** abstract, **C** specification, **D** claims (part of the specification), **E** drawings.

Don't submit models or specimens of the invention unless the Commissioner requests them.

Once accepted for filing, your application is assigned a number and filing date, and you will be informed of these. This is no guarantee of a patent. It simply means your application is pending. The application will be published 18 months after the filing date.

Requesting Examination

Your application will not automatically be examined simply because you've filed it. You must formally request examination and attach the examination request fee. This request must be made within seven years of the Canadian filing date, otherwise your application will be regarded as abandoned. If this happens, you may request reinstatement through a petition to the Commissioner of Patents and the payment of a prescribed late fee.

Why would you file an application and not automatically request examination? Perhaps you need time to assess the feasibility or marketability of your invention. Filing gives you some protection for your invention without having to fully commit yourself to the patent procedures. Your competitors will likely be wary of infringing on your invention after your application is published because you could seek retroactive compensation in the event that you are granted a patent.

However, if you do not request examination within the sevenyear period, anyone will be able to freely make, use or sell the products or processes described in your application.

Once you've requested examination, you'll probably be eager to see results quickly. Remember that the Patent Office receives 35 000 applications a year, and that patent examiners consider cases in the order in which they are received. The examination process may take two to three years.

Filing Prior Art and Protests

Patent applications are made public 18 months after their Canadian filing date, or an earlier foreign filing date if applicable. Anyone else may raise questions about the patentability of your invention or one of its claims by filing what is known as

PATENT PROTECTION

11

"prior art"—information that might cause the patent examiner to reject one or more of your claims. The prior art can be patents or published material that has a bearing on the case. An explanation of how the information is pertinent is also required.

Anyone may also file a protest against the granting of a patent. Such protests will be made public.

Special Order Examination

Perhaps you have special reasons for wanting an early examination of your application. You expect imminent competition or you hope to establish a business once you've received protection for the invention. If your case is exceptional in this way, you may ask for advanced examination by means of a "Special Order" request, accompanied by a fee and an affidavit outlining reasons for the request.

Note, however, that patents cannot be allowed earlier than 20 months after their priority date. It takes this long to ensure that no one has already filed a similar application in another country. When the earlier application is then filed in Canada, it could defeat the later one.

Next Steps: The Prosecution

The Examiner's Task

The patent examiner will assess your application to determine whether it's in the proper format. The next step is a study of the claims and a search among prior patents and other technical literature to find what is most closely related to the features covered in your claims. The examiner will reject what is old, obvious or improper in your claims through a report to you or your agent.

Patent Office Letter of Rejection

The examiner's search often results in the rejection of some claims. This is the result of patent agents drafting broad claims in an attempt to obtain the fullest possible protection. The examiner may discover previous patents or publications which show every feature of one or more claims in your application. Or the examiner may judge some claims to be obvious to a person having ordinary skill in the field. The examiner's rejection will be in a report or letter called a "Patent Office Action." The Action may reject your whole application or only some claims, or it may demand other changes in your application.

Responding to Rejection

If the examiner rejects some of your claims, don't despair. You may respond to the objections as long as you do so within the period specified in the Patent Office Action. Your patent agent must send the response, called the "amendment letter," to the Commissioner of Patents.

The response may ask the Commissioner to amend your application by changing or cancelling some claims, or adding new claims. You must meet or overcome each objection raised by the examiner.

Helping Your Agent With Amendments

Your agent will carefully study the Patent Office Action to help you decide whether to abandon your application now, thus avoiding further expense. If you decide to continue, you may be able to help prepare the amendment letter. You are in the best position to know the practical details of your invention, and can point out its novel features and advantages, as compared with others cited in the Patent Office Action. If you want to make changes to your invention, inform your agent promptly. He or she may recommend filing a new application, in accordance with Patent Office rules, to obtain the full protection you need.

Reconsideration by the Examiner

On receiving your response, the examiner will study it and prepare a second Office Action. This may be a "notice of allowance" telling you that you will be granted a patent. Or it may be a call for further amendments. This exchange of Office Actions and responses may be repeated until the examiner allows your application or states that the Action is final.

Appealing

If the examiner makes a final rejection of your application, you still have the right to appeal to the Commissioner of Patents by requesting that the Commissioner review the examiner's rejection. The review is conducted by the Patent Appeal Board, a special committee of senior Patent Office officials. If you wish, you can appear before this board. If the Commissioner rejects your appeal and refuses to grant a patent, you may take your case to the Federal Court of Canada, and from there to the Supreme Court of Canada.

Re-examination of a Granted Patent

You've been granted a patent! Wonderful! But you still may have hurdles to overcome. After issue, the Commissioner of Patents or a third party may ask

that one or more claims of your patent be re-examined. This can happen at any time during the term of your patent. The request must be based on "prior art" documents, i.e., written descriptions of the invention that are available to the public. The Commissioner of Patents may appoint a re-examination board which will issue a certificate cancelling, confirming or amending your patent claims as appropriate. You may appeal decisions that cancel or amend claims to the Federal Court of Canada. You cannot, however, appeal the Commissioner's refusal to set up a re-examination board.

Reissue and Disclaimer

If you own a patent that inadvertently contains omissions or mistakes, you may apply to have it reissued within four years of its issue to broaden or amend its claims, or you may apply for a disclaimer any time after issue to narrow the scope of some or all of the claims of your patent.

Filing a Second Application

You may, within a year, file a second application on your invention and receive the same filing date as before. This allows you to make some minor modifications to your application while retaining the early date, provided you did not use the first application as a basis for filing abroad under the Paris Convention treaty (see Applying for a Patent Outside Canada, page 14). Your first application must not have been refused, withdrawn, abandoned or made public.

Summary of Steps to Obtain a Patent in Canada

1 Find a patent agent.

2 Do a preliminary search. (If there's an existing patent, consider ending the process now.)

3 Help your agent prepare a patent application.

4 File your application.

5 Request examination.

6 Examiner does search for prior patents and studies claims.

7 Examiner either approves or rejects application.

8 Respond to examiner's objections and requirements.

9 Examiner reconsiders and either approves or calls for further amendments.

10 If final decision is rejection, you may appeal.

Applying for a Patent Outside Canada

Obtaining a Canadian patent does not protect your invention in another country. If you wish such protection, you will have to apply for foreign patents. Suppose, for example, you've invented a mountain-climbing snowmobile and hope to corner the market in countries where the machine may be in demand. You'll probably want a patent not only in Canada, but also in the United States, Austria, Germany, and so on, wherever a mountain-climbing snowmobile could be used. You might also want a patent in Japan, where many snowmobiles are manufactured. Otherwise, someone in one of those countries might copy your invention and market it in competition with you.

You may apply for a foreign patent either within Canada, via the Canadian Patent Office under the Patent Co-operation Treaty (PCT) (see below), or directly to the patent office of the foreign country concerned. But no matter how you apply, you will have to abide by the patent laws of that country. Bear in mind that these laws may differ from Canadian laws.

In some countries, for example, you lose the right to a patent if your invention is disclosed before the filing date. (Remember, in Canada and in the United States there is an exception. This is not the case in most other countries.) Many countries require that your patented invention be manufactured or otherwise worked in that country within a certain period, usually three years. In some places you may have to allow some other company or individual to manufacture your invention. (This is called granting a compulsory licence.)

Convention Priority

Many countries, like Canada, belong to the Paris Convention for the Protection of Industrial Property, a treaty that allows you to invoke what is called "convention priority." This means that your filing date in one member country will be recognized by all the others provided you file in those countries within a year of first filing. For example, if you filed in Canada on January 1, 1990, you could file up to one year later in most countries (January 1, 1991) and still be accorded the same rights as if you had filed there in 1990. The United States is an exception and gives only limited convention rights. It is, therefore, essential to file promptly in the United States.

Under the Paris Convention, you can file an application abroad, and then in Canada. The Patent Office will recognize the earlier filing date as your convention date if you claim "convention priority" within six months of the Canadian filing date. The Canadian filing date must be within 12 months of the convention date. However, your application will be published 18 months after your convention date, not your filing date in Canada.

Note that being granted a patent in one country may bar you from obtaining one in another if you delay too long in filing for the second patent. That is, if your invention is patented and therefore public in Sweden, it will not be considered "new" in Canada, and vice versa. You must file your various applications all within one year in order to receive the benefits of "convention priority."

For addresses of foreign patent offices write to Canada's Commissioner of Patents. The Commissioner's staff will supply you with any addresses that are available.

The Patent Co-operation Treaty

Application for a foreign patent within Canada is made possible through a treaty called the Patent Co-operation Treaty (PCT), administered by the World Intellectual Property Organization (WIPO) in Geneva. It provides a standardized international filing procedure, which is shared by our principal trading partners, including the United States, Japan, and most of the European Community.

Under the PCT, you may file for a patent in as many as 43 member countries through a single application filed in Canada. This procedure is simpler than filing separate applications and may be less expensive or enable you to defer costs. For example, instead of filing in the language of each country and paying, within a year of first filing, all translation, filing and agent's fees, you can file in one language and have up to 18 or 30 months to pay some of these fees. This gives you more time to raise capital, conduct market studies, etc.

When you file under the PCT, you will get a "prior art" search, which checks your application against other applications and patents, and a preliminary examination with an opinion on the patentability of your invention. This is no guarantee of a patent. Local patent offices in the countries to which you apply reserve the right to conduct their own examinations, but they often accept the preliminary examination report. This means you will receive a fairly reliable indication of whether it's worthwhile to seek multiple patents in foreign countries before fees are due.

Your application for foreign patents filed under the PCT through the Canadian Patent Office must be in English or French. You may also be required to provide for translation into the languages of the designated countries. Eighteen months after filing, your application will be made available to the public.

Your application made in Canada under the PCT automatically qualifies for a normal national filing for a Canadian patent.

What Does "Protection" Mean?

Patent Infringement

Patent infringement would occur if someone made, used or sold your patented door lock without your permission in a country that has granted you a patent, during the term of the patent.

If you believe your patent is infringed, you may sue for damages in the appropriate court. The defendant may argue that infringement did not occur, or may attack the validity of your patent. The court will determine who is right, basing its decision largely on the language of the claims. If what the defendant is doing is not within the wording of any of the claims of your patent, or if the patent is declared to be invalid for any reason, there is no infringement.

Protection Before Grant

When you obtain a patent in Canada, you will be able to sue infringers for all damages sustained after the grant of your patent. Also after grant, you may sue for reasonable compensation for infringements that occurred in Canada from the date your application was made available for public inspection (18 months after filing) to the date of grant.

Trade Secrets

You may be tempted to protect your creation by simply keeping its information secret and selling it to a willing buyer. The information is then known as a trade secret. You will run into problems, however, if another person independently invents or discovers the subject matter of the trade secret. There is nothing to prevent that person from using it, applying for a patent or publishing the information.

Patent Marking and "Patent Pending"

The *Patent Act* does not require that patents be marked as "Patented." However, marking an article as patented when it isn't is against the law.

You may wish to mark your invention "Patent Applied For" or "Patent Pending" after you have filed your application. These phrases have no legal effect but may serve as warnings to others that you'll be able to enforce the exclusive right to manufacture the invention once a patent is granted.

Fees

There are three kinds of fees you must pay to obtain a patent: filing fees, examination fees and grant of patent fees. Yearly maintenance fees are required to maintain an application or a patent in force.

Maintenance fees encourage applicants and patent holders to re-evaluate the economic value of their applications and patents on a yearly basis. Owners of valuable patents who are benefitting from the patent system must pay these fees or their patent rights will expire before the maximum 20 years. On the other hand, owners of inactive patents may choose not to pay maintenance fees, thus letting the patents lapse and enabling others to use freely at an earlier date the technology described in those patents.

Maintenance fees apply to applications filed after October 1. 1989, and to all patents granted after that date. For applications, you must pay these fees annually, starting before the second anniversary of your filing date in Canada. To maintain a patent granted after October 1, 1989, you must pay annual maintenance fees, starting before the second anniversary of the issue date. If you don't pay these fees, your application will become abandoned or your patent will lapse.

You'll find more details about fees on the sheet enclosed with this booklet.

Marketing and Licensing

Marketing Your Invention

Now that you've taken steps to protect your brainchild, you'll want to decide the best way to market it and turn a profit. You have a number of options including going into business yourself, licensing the invention or selling your patent.

Setting up your own business allows you to retain full control of your invention, but means you assume all the risks.

With a licence, you grant one or more companies or individuals the right to manufacture and sell your invention in exchange for royalties. The licence can apply nationally or to only a specific geographic region. However, if you have not obtained protection in a certain country, your invention can be used freely by anyone there, even if you're protected elsewhere.

By selling your patent, you give up all rights as inventor, but you could gain an immediate lump sum of money without having to worry about whether the product is a commercial success.

It is important to keep your invention secret until your first patent application is filed, in order to preserve your rights to file later in most foreign countries.

Help With Marketing

The Canadian Patent Office cannot help you with marketing, but you can receive assistance from other federal or provincial agencies such as Industry, Science and Technology Canada.

Names of Canadian manufacturers who might be interested in a new invention are available from a number of sources, including the Canadian Trade Index, issued by the Canadian Manufacturers' Association. Other sources of names are Frazer's Canadian Trade Directory and The Thomas Register of American Manufacturers. These publications are usually available in public libraries.

If you have a patent in a foreign country and wish to license there, the Technology Liaison Directorate of Industry, Science and Technology Canada may be able to help you. Address your enquiries to: Technology Liaison Directorate, Industry, Science and Technology Canada, 235 Queen Street, Ottawa, Ontario K1A 0H5.

The Patent Office has no control over private organizations that promote inventions, and cannot advise you about them. Seek guidance from the Better Business Bureau of the city in which the organization is located, from your registered patent agent, or from the provincial department responsible for industry or consumer affairs. If you wish to make your patent available for sale or licensing, you can publicize your intentions through the *Patent Office Record*. This is a good way of reaching potential investors, since many business people, researchers and others consult this publication to keep in touch with new technology.

You may place a sale/licence notice in the *Patent Office Record* free of charge, if you make your request when you pay your fee on the grant of your patent. At any other time, you must pay a fee for this notice.

Compulsory Licences

You don't always have a choice about whether to grant a licence on your invention. In some cases, the Commissioner of Patents can order that you grant a "compulsory" licence-that is, the right for one or more companies to import or produce your patented invention subject to payment of royalties.

Medicine and Food

Compulsory licences may be granted, under certain circumstances, to Canadian firms for manufacturing new foods or pharmaceutical products.

Abuse of Patent Rights

Compulsory licences may also be granted to remedy what is called "abuse of patent rights." Such abuse occurs if you, the inventor, fail, within a period of three years after grant, to take steps to make your invention available on a commercial scale in Canada without good reason. (You may be allowed additional time if you need it.) It's considered an abuse because you are hindering trade and industry. Abuse situations include:

 hindering manufacture of the invention in Canada by importing the product from elsewhere;
 not meeting demand in Canada;

hindering trade or industry in Canada by refusing to grant a licence (if such a licence is in the public interest), or by attaching unreasonable conditions to such a licence;

using a process patent to unfairly prejudice production of a non-patented product, or allowing the patent on such a product to unfairly prejudice its manufacture, use or sale.

If someone applies for a compulsory licence because they believe that an abuse situation exists, you may be required to prove that you are not abusing your patent. In making a decision about such a situation, the Commissioner tries to ensure the widest possible use of inventions in Canada, maximum advantage to the patentee, and equality among licensees.

You may appeal compulsory licence decisions to the Federal Court of Canada.

Corresponding With the Patent Office

Business with the Patent Office is normally done in writing. Address all correspondence to: Commissioner of Patents Consumer and Corporate Affairs Canada 50 Victoria Street Place du Portage, Phase I Hull, Quebec K1A 0C9

General Enquiries-telephone: (819) 997-1936

If you are enquiring about the status of your pending application, give its serial number, your name and the title of the invention. If you've hired a patent agent, conduct all correspondence through that agent.

Arrange any personal interviews with patent examiners by appointment. This gives them time to review your application before seeing you. You may order published patents from the Patent Office or from Micromedia Ltd. Order Canadian patents after Patent No. 445 930 and patents from other countries from: Micromedia Ltd., 165 Hôtel-de-Ville, Hull, Quebec J8X 3X2.

Copies of Canadian patents prior to Patent No. 445 930 are available from the Patent Office. If you are ordering patents cited in an examiner's report, state the number of the patent, country and any other identifying information in your request.

The Office will respond to all general enquiries. The Office cannot, however:

advise you whether to file an application;

 tell you whether your invention meets patentability criteria prior to your filing an application;

 tell you whether or to whom a patent for any alleged invention has been granted;

 advise you as to possible infringement of a patent;

act in any way as an interpreter of patent law, or as a counsellor, other than in matters directly related to processing your application.

PATENT INFORMATION

Wealth of Technical Know-how

In today's world of rapid-fire technological change, the company with the competitive edge is usually the one tapped into the latest developments in a given field. Many people tend to think that only large firms with sophisticated research and development departments can afford to stay abreast of new technology. They are unaware of the gold mine of inexpensive, readily available technical know-how waiting to be used at the Canadian Patent Office.

Patents and patent applications can serve as resource materialsmuch like trade or research journals. They contain a thorough explanation of a particular technology in language that anyone in the field can understand. The patent document provides a wealth of information: a capsule description of a particular technology; background history of a problem; how the new invention overcomes these problems; a complete description for making the invention; and any conditions under which the invention will not work.

Thus, protection of the inventor is only one part of the patent story. By providing information, patents also promote research and development, stimulate the economy and increase the overall level of knowledge of our population.

Your R&D Partner

With so much information stored in each patent, it's not surprising that the Patent Office has the largest collection in Canada of current technological know-how from around the world. The Office contains over 1.2 million Canadian patents, 4.9 million American patents, and almost all of the patents from most industrialized countries. It receives more than 35 000 applications annually, covering technologies ranging from biotechnology to disposable diapers.

Some of these patents are merely for "end-of-the-line" improvements, but many are important, pioneer inventions that open up whole new fields in technology. Electronics, for example, started with a patent on a vacuum tube.

The information in these patents not only covers every conceivable field, but may very well be the most up-to-date information available. That is because patent applications are now generally made public long before patents are granted or refused. Indeed, about 70 percent of the information contained in patents does not appear in any trade journal for at least five years after the patent has been granted. At least 50 percent of this information is never published in mainstream

technical literature. This percentage is likely to increase, as a result of legislation designed to ensure that patent documents are available to the public earlier than ever before.

An historic example of how patent documents tend to be more current than other publications concerns Hollerith's punched card for computers. A patent was issued on this important invention in 1889, but no other publication told the story until 1914, 25 years later.

A prime goal of the Patent Office is to make patent information available to Canadian industries, universities and research centres, to help them keep abreast of innovations. The resources of the Patent Office are especially useful to small and medium-sized businesses which may be unable to conduct their own research and development.

In fact, ignoring Patent Office resources could cost you time and money, especially if you end up "reinventing the wheel." Some 10 percent of all R&D in Canada does just that, by duplicating patented technology. A search of the patent literature may prevent this kind of wasted effort. Learning the existing solutions to certain technical problems can also give you ideas for better inventions. In almost any field, some work has already been done somewhere. It makes sense to attack a problem with all the available knowledge at hand. Perhaps the solution to the problem exists in a foreign patent, and you may be able to use it without restriction here in Canada.

Patent documents can also reveal trends and sources of new products, show what the competition is doing at home and abroad, and help you find new suppliers, markets or know-how that you can use under licence.

Keep in mind that Canada is a net importer of intellectual property, including patents. Of the more than 30 million patents in the world, only 1.2 million are Canadian patents, but all are available to Canadians. Most of the state-ofthe-art technology from highly industrialized countries such as the United States, Japan, or Germany comes to Canada via the patent system.

Summary of Benefits of a Patent Search

If you are a business person, researcher, engineer or student, a search through patent documents can help you:

 identify trends and developments in a specified field of technology;

 discover new product lines which you can license from the patentee or use without needing a licence;

 find information that prevents duplication of research;

 identify unproductive avenues of enquiry by reading about the current state of the art;

 keep track of the work of a particular individual or company by seeing what patents they have been granted;

 find a solution to a technical problem;

 gain new ideas for research in a particular field.

Your competitors may be using the information in patent documents to their advantage. Can anyone afford to ignore it?

General Enquiries

The Patent Office General Enquiries Section supplies information on a variety of subjects such as:

 procedures for filing patent applications and for registering trade-marks, copyrights, industrial designs and integrated circuit topographies;

 descriptions and locations of reference materials available across Canada for research on patents, trade-marks and industrial designs.

The Technological Information Services Division provides specific information on:

 methods of searching
 Canadian and American patents or patents from other countries;
 locating patents on a given subject using the Office's subject matter index to identify the general category and the specific section under which desired technology might be classified (class and subclass);

descriptions of the subject matter in a given class or subclass;
classes and subclasses in the American or International Patent Classification (IPC) systems that correspond to Canadian classes and subclasses;
numerical listings of all patents that have been issued in a given class or subclass (class listings).

APPENDIX A - FORMAT OF THE APPLICATION

A patent document is simply the final approved application. The form of the application is prescribed by Form 24 of the *Patent Rules*, which is reproduced below. This should give you an idea of what your abstract, specification and drawings should look like.

Abstract

"In a tool for driving posts, it is known to have a guide depending from the hammer to freely embrace the post and slide longitudinally on it. In this invention, handles are secured to the guide such that they extend lengthwise along the outside of it. The tool with the handles may have a lighter hammer and thus may be manually operated. since the handles enable the operator to use his or her own strength to bring the hammer down on the post and hold it against rebound. The guide may have filling pieces secured to the inside to adapt its cross section to the cross section of the post being driven."

Specification

The specification shall begin immediately following the abstract or at the top of a new page and shall consist of unnumbered paragraphs in which the following matters shall be dealt with in approximately the following order:

1 The general character of the class of article or the kind of process to which the invention (i.e., the inventive idea) relates.

"This invention relates to a manually operable tool for driving posts into the ground."

2 The nature in general terms of the articles or processes previously known or used which are intended to be improved or replaced by resort to the invention and of the difficulties and inconveniences which they involve.

"It is common in devices for driving piles and posts to pull up a weight or hammer, e.g. by a cable and overhead pulley arrangement, and drop it into the end of the pile or post. It is, of course, necessary that the hammer strike the pile or post squarely, and it has been proposed to provide the hammer with a depending guide which freely embraces and may slide up and down on the post to be driven. Tools of this type are, however, inefficient because the rebound of the hammer results in a loss of energy and a tendency to split the end of the post. They are, moreover, unsatisfactory for manual operation, because the hammer must be heavy to be effective, and the power of the operator is used only in raising the heavy hammer."

3 The inventive idea which the new article or process embodies, and the way in which resort to it overcomes the difficulties and inconveniences of previous practices or proposals.

"I have found that these disadvantages may be overcome by providing a number of handles secured to the guide and extending lengthwise along the outside of it. Such handles permit the use of a lighter hammer and the elimination of the overhead arrangement, secure a greater effect for the same amount of energy, and reduce splitting of the post, since the power of the operator of the device is used not only to raise the hammer but also to bring it down on the post or hold it against rebound."

4 A full description of the best way of using or putting into operation the inventive idea. If there are drawings, the description should be preceded by a list of these drawings and should be related to them by the use of the numerals which appear upon them. The form of the list and the description is illustrated by the following:

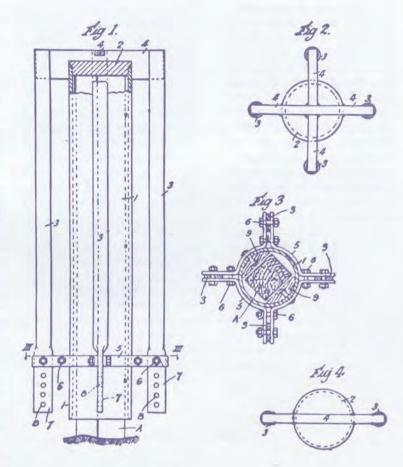
"In drawings which illustrate embodiments of the invention, Figure 1 is an elevation partly in section of one embodiment, Figure 2 is a top view of this embodiment, Figure 3 is a section of the line III-III of Figure 1, and Figure 4 is a plan view of another embodiment having only two handles.

"The tool illustrated comprises a guide 1 which is adapted freely to embrace and slide up and down on a post A which is to be driven. It may be of any suitable cross section, but, in the form shown, is a cylinder open at the bottom and closed by a plug 2 at the top which may be the top of the device. The plug 2, which acts as a hammer, fits within the cylinder 1 and is flanged at its edge so as to lie flush with the outer wall of the cylinder. Extending lengthwise of the guide 1 are handles 3 which may be formed from metal tubes, as shown or may, if designed, be made from rods or bars covered with wood facings.

"The handles 3 are secured at their upper ends to bridge pieces 4, e.g. by welding, and the bridge pieces 4 are secured as by welding to the plug 2. At their lower ends the handles 3 are flattened for engagement between two arms of a sectional clamping ring 5 fitting around the guide 1 and clamped to it by bolts 6. The lower ends of the handles are extended below the clamping ring, as indicated at 7, for the attachment of extension members (not shown) and, for this purpose, bolt holes 8 are provided in the extensions 7.

"In order to adapt a guide of circular internal cross section to a square post, segmental filling pieces 9 having their flat faces facing inwards may be secured inside it, the distance between opposed flat faces being slightly greater than the thickness of the post. Two filling pieces may be used as shown in Figure 3, but four may be used if desired.

"In the embodiment shown in Figure 4 there are only two lateral extending handles instead of four as in Figures 1-3, but otherwise the construction may be the same as that described above."



S APPENDIX A - FORMAT OF THE APPLICATION

5 If desired, other ways in which the inventive idea may be used or put into operation.

There should then follow an introduction to the claims in these words appearing at the top of a new page:

"The embodiments of the invention in which an exclusive property or privilege is claimed are defined as follows:"

The claims should begin on the same page immediately following this introduction.

The following examples illustrate the general form which the claims should take:

A In the case of an apparatus– 1 A manually operable tool for driving posts into the ground, comprising a hammer, a depending guide adapted freely to embrace and slide up and down on the post to be driven, and handles extending lengthwise outside of the guide and rigidly secured thereto.

2 A tool as defined in claim 1, in which the guide is a cylinder closed at the top by the hammer.
3 A tool as defined in claim 1 or claim 2, in which the guide has filling pieces secured to it in order to adapt its internal cross section to the cross section of the post to be driven into the ground.

B In the case of a process-

1 A process for cleaning the surface of a metal, which comprises converting contaminating matter by chemical attack to a residual film which is readily removable by anodic treatment, and removing the formed film by connecting the metal as an anode in an electrolytic system. 2 A process as defined in claim 1, in which the metal to be cleaned is iron or steel and the chemical attack consists of treatment of the metal surface with a strongly oxidizing acid. 3 A process as claimed in claim 2, in which the residual film is removed in an electrolyte comprising one or more acids or salts thereof.

C In the case of an article– **1** An insulated electric conductor comprising a metal sheath, at least one conducting core and, between the core and the sheath, highly compacted mineral insulation constituted by a mixture of two or more pulverulent mineral insulating materials at least one of which will, on exposure to the atmosphere, cause the formation, over the exposed area, of a skin or layer which is substantially impermeable to moisture.

2 An insulated electric conductor as defined in claim 1, in which the insulating materials are calcium oxide and magnesia.
3 An insulated electric conductor as claimed in claim 2, in which the proportion of calcium oxide in the mixture is between 25 percent and 40 percent.

4 An insulated electric conductor as defined in claim 1, 2 or 3, in which the insulation resistance is not less than 250 000 ohms for an insulation thickness of 1.5 millimetres.

Drawings

Your application must include a drawing whenever the invention can be shown by one. This would include almost all inventions except chemical compositions or processes. But even these can sometimes be illustrated by a drawing.

Your drawing must show every feature of the invention defined by the claims. There are detailed, specific standards for such things as page size and quality of paper, so that issued patents are uniform in style and easy to read and understand. Drawings must meet the following requirements:

A Every sheet shall be 20 cm wide and 33 cm long and shall have a clear margin of at least 2.5 cm on all sides.

B Every drawing shall be prepared with clear, permanent black lines, and India or carbon ink of good quality shall be used for pen drawings. **C** All views on the same sheet shall stand in the same direction and, if possible, stand so that a shorter side of the sheet is the bottom; if a view longer than the width of a sheet is necessary it may stand so that the righthand longer side of the sheet becomes the bottom, and if a view longer than the length of a sheet is necessary it may be divided between two or more sheets.

D All views shall be on a sufficiently large scale to be easily read and shall be separated by sufficient spaces to keep them distinct, but shall not be on a larger scale or separated by greater spaces than is necessary for such purposes; there shall be no more views than are necessary to illustrate the invention adequately.

E Section lines, lines for effect and shading lines shall be as few as possible and shall not be closely drawn; sections and shadings shall not be represented by solid black or washes.

F Reference characters shall be clear and distinct and not less than 3 mm in height; the same character shall be used for the same part in different views and shall not be used to designate different parts; a character shall be connected by a fine line to the part of the view that it designates; a reference character should not be placed on a shaded surface, but if it is so placed a blank space shall be left in the shading where it appears.

G The views shall be numbered consecutively throughout without regard to the number of sheets.

H Each sheet of drawings shall be on white bond paper and nothing shall appear thereon except the drawings and the reference characters and legends pertaining to the drawings.

If your drawings do not fulfil all the formal requirements, you may be asked to submit them again later together with an additional fee.

APPENDIX B - FILING AN APPLICATION

The Patent Office does not have blank forms for distribution. However, any forms that may be required under the *Patent Rules* should be typed according to the samples shown in Schedule I of the *Patent Rules*. Reproduced from the *Patent Rules* and shown below are the forms most frequently used by applicants.

Form 1

Petition by Inventor(s)

The Petition of_

Full name of inventor(s)

whose full post office address(es) is (are)_

Sheweth:

(1) That your Petitioner(s) made the invention entitled ______ which is described and claimed in the specification submitted herewith.

(2) That your Petitioner(s) verily believe(s) that he (they) is (are) entitled to a patent for the said invention having regard to the provisions of the *Patent Act*.

(3) Your Petitioner(s) request(s) that this application be treated as entitled to the rights accorded by section 28 of the said Act having regard to the application(s) of which particulars are set out below, and represents that the said application(s) is (are) the first application(s) for patent for the said invention filed in any country which by treaty, convention or law affords similar rights to citizens of Canada by the inventor or any one claiming under him. (Give particulars here ONLY of the application or applications upon which the claim for priority is based.) *This paragraph should be omitted if there is no request for priority.*

(4) That your Petitioner(s) hereby nominate(s)_

Name in full

who resides or carries on business in Canada at the following address______ to be his (their) representative for the service of any proceedings taken under the Act. *This paragraph should be omitted if all the applicants reside in Canada.*

(5) That your Petitioner(s) hereby appoint(s)_

Name of patent agent

whose full post office address is _

as his agent, with full power to appoint an associate agent when required to do so by section 144 of the *Patent Rules* and to revoke such appointment to sign the petition and drawings, to amend the specification and drawings, to prosecute the application, and to receive the patent granted on the said application; and ratify(ies) any act done by the said appointee in respect of the said application.

This paragraph should be omitted if the applicant himself intends to prosecute the application.

(5.1) That your Petitioner(s) was (were) assisted in the preparation of the application, for which assistance, compensation or other consideration was or will be given, by_____

	(name(s) in full)	
whose full post office address(es) is (are)		1.7

This paragraph should be omitted if an agent has been appointed.

(6) Your Petitioner(s) therefore pray(s) that a patent may be granted to him (them) for the said invention.

C .	
Signed	1 91
Orginee	au_

Signed at				_
		City or town	· Country	
this	-	day of	19	
Signature				
Signature				

Form 13.1

Name(s) of Person(s) Assisting in Prosecution of Application

The undersigned received assistance in the prosecution of the application, for which assistance, compensation or other consideration was or will be given, by ______

	(name(s) in f	ull)	
whose full post office a	ddress(es) is (are)		
Signed at			16.12
	City or town	Country	
this	day of	19	
Signature			

GLOSSARY

Abstract A brief summary of an invention.

Abuse of patent Abusing one's patent rights by failing to make one's invention available in Canada on a commercial scale, without adequate reason.

Canadian Patent Office Canada's patent-granting authority and disseminator of patent information.

Canadian Patent Office Record A journal published by the Canadian Patent Office.

Claims That part of a patent which defines the boundaries of patent protection.

Compulsory licence The right granted by the Commissioner of Patents to one or more companies to produce a patented invention. These are granted, under certain circumstances, for manufacturing some kinds of pharmaceuticals and new foods or as a measure against abuse of patent rights.

Convention priority An arrangement which allows inventors interested in applying for a foreign patent to have their filing date in one country recognized by other countries that have signed an international agreement called the Paris Convention.

Copyright Legal protection for literary, artistic, dramatic or musical works or computer software. **Drawings** Part of the patent application. Technical drawings that illustrate the invention.

Examination of an application The process by which the Patent Office determines whether a patent application warrants the granting of a patent.

Filing date The date a patent application is received by the Patent Office.

Filing a patent application Presenting a formal application for a patent to the Patent Office.

First to file A patent system in which the first inventor to file a patent application for a specific invention is entitled to the patent. In Canada and in most other countries, the first person to file has priority over other people claiming rights for the same invention.

Industrial design Legal protection against imitation of the shape, pattern or ornamentation of an industrially produced object.

Integrated circuit topography The three-dimensional configuration of the electronic circuits embodied in integrated circuit products or layout designs.

Intellectual property A form of creative endeavour that can be protected through a patent, copyright, industrial design, trade-mark, or integrated circuit topography. Licensing an invention Allowing a business or individual to manufacture and sell an invention, usually in exchange for royalties.

Patent A government grant giving the right to exclude others from making, using or selling an invention. A Canadian patent applies within Canada for 20 years from the date of filing of a patent application. The patent application is available to the public 18 months after filing.

Patent Co-operation Treaty An international treaty providing for standardized filing procedures for foreign patents in the countries that have signed the treaty.

Patent examiner An official with technical expertise charged with the task of classifying a patent or an application, or of determining whether a patent application fulfils the requirements for a grant of patent.

Patent infringement Making, using or selling an invention on which a patent is in force without the inventor's permission.

Patent Office Action An official written communication by the Canadian Patent Office on the merits of an application. Patent pending A label sometimes affixed to new products informing others that the inventor has applied for a patent and that legal protection from infringement (including retroactive rights) may be forthcoming.

Patent search A review of existing patents. Patent searches are conducted to determine whether an applicant can claim rights to an invention, or whether a patent has already been issued to someone else on the same or a similar invention. Patent infringement searches are made to ascertain whether a product or process can be produced without having to get permission or pay a royalty. Patent searches are also used as a form of research to gain information on existing technology.

Preferred embodiment An explanation, in a patent application, of the most appropriate and useful practical applications of an invention.

Prior art The body of existing patents or patent applications or any other publication throughout the world, relevant to an application or a patent.

Prosecution All the steps involved in following through on a patent application.

Registered patent agent A specialist entitled to prepare and prosecute patent applications.

Special order examination A request to the Canadian Patent Office for early consideration of a patent application.

Specification Part of the patent application. It includes a detailed description of the invention, claims specifying the aspects of the invention for which protection is sought, and the extent of the protection being sought.

Trade-mark A word, symbol or picture–or combination of these–used to distinguish goods or services of one person or organization from those of competitors.

Trade secret Information about a product or process kept secret from competitors.

LKC T226 .H2 G8 199 A guide to pate	91 ents
DATE	EDUE



