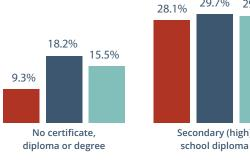
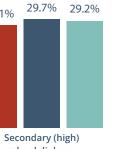
## EDUCATIONAL PORTRAIT OF **CANADA'S FARM OPERATORS**, 2021

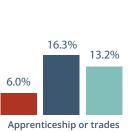
Men

## **Educational attainment** by gender, 2021

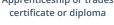


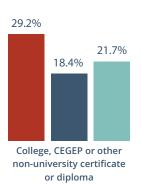
Women



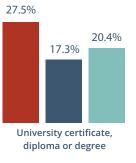


Women





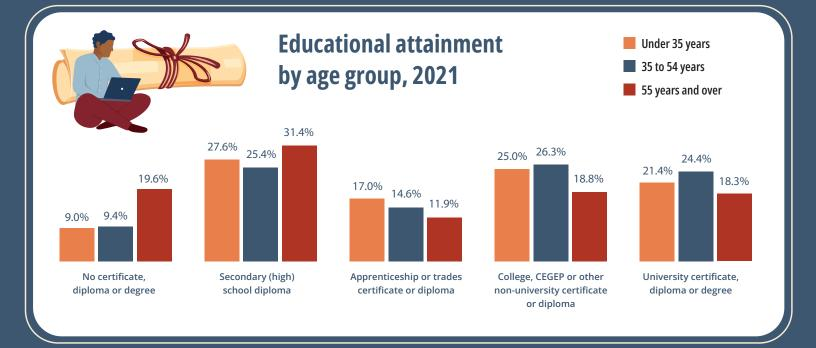
Men



Total

Major field of postsecondary study by gender, 2021

22	.0%	Business, management, marketing and related support services	<b>29.5%</b>	Agricultural and veterinary sciences, services and operations and related fields
21	.0%	Health professions and related programs	12.3%	Mechanic and repair technologies and technicians
12	.7%	Agricultural and veterinary sciences,	<b>9.2%</b>	Construction trades
12	.5%	services and operations and related fields Education	9.2%	Business, management, marketing and related support services
4	.5%	Culinary, entertainment and personal services	7.1%	Engineering and engineering-related technologies and technicians



Notes: The 2021 data exclude households in Canada's territories and collective dwellings. The categories "men" and "women" may include non-binary persons

Sources: Statistics Canada, Agriculture–Population Linkage, 2021, and Census of Population, 2021.

© His Majesty the King in Right of Canada, as represented by the Minister of Industry, 2023 Catalogue number: 11-627-M | ISBN : 978-0-660-49439-5



