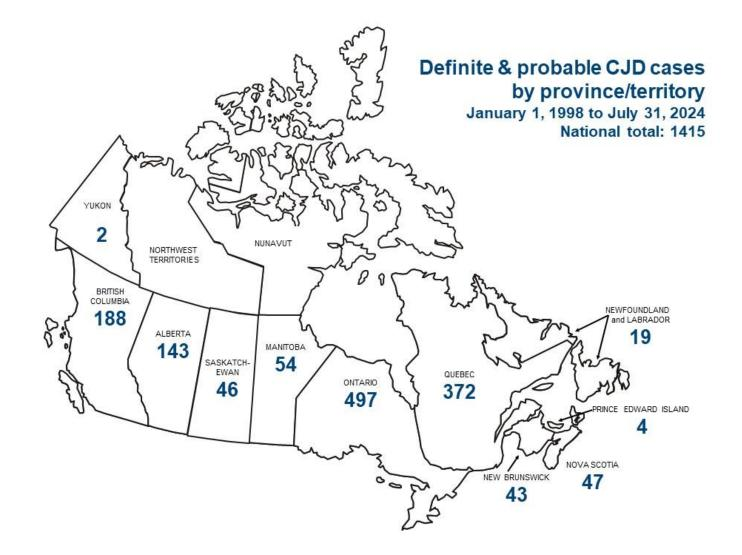
CJD CASES BY PROVINCE/TERRITORY AS OF JULY 31, 2024





Public Health Agence de la santé Agency of Canada publique du Canada



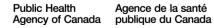
DEFINITE AND PROBABLE CJD, 1998-2024 AS OF JULY 31, 2024

	Deaths of Definite and Probable CJD					
Year	Sporadic	latrogenic	Genetic	VCJD	Total	
1998	22	1	1	0	24	
1999	27	2	3	0	32	
2000	32	0	3	0	35	
2001	27	0	3	0	30	
2002	30	0	5	1	36	
2003	27	1	1	0	29	
2004	42	0	2	0	44	
2005	42	0	2	0	44	
2006	39	0	5	0	44	
2007	35	0	4	0	39	
2008	48	0	1	0	49	
2009	48	0	5	0	53	
2010	35	0	3	0	38	
2011	46	0	4	1	51	
2012	62	0	1	0	63	
2013	50	0	1	0	51	
2014	51	0	5	0	56	
2015	44	0	8	0	52	
2016	59	1	6	0	66	
2017	83	0	5	0	88	
2018	76	1	5	0	82	
2019	77	0	3	0	80	
2020	67	0	4	0	71	
2021	63	0	3	0	66	
2022	94	0	2	0	96	
2023	71	0	2	0	73	
2024	22	0	1	0	23	
Total	1319	6	88	2	1415	

Cases with definite & probable diagnosis to date Variant CJD (vCJD)

The CJDSS uses current, internationally accepted diagnostic criteria to classify definite and probable cases of CJD in Canada. Please see {external URL} for further information: <u>https://www.cjd.ed.ac.uk/sites/default/files/criteria.pdf</u>





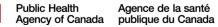
CJD DEATHS IN CANADA

Year of Death	Total CJD Cases	Population of Canada	Crude mortality rate
1998	24	30,244,982	0.79
1999	32	30,492,106	1.05
2000	35	30,783,969	1.14
2001	30	31,130,030	0.96
2002	36	31,450,443	1.14
2003	29	31,734,851	0.91
2004	44	32,037,434	1.37
2005	44	32,352,233	1.36
2006	44	32,678,986	1.35
2007	39	33,001,076	1.18
2008	49	33,371,810	1.47
2009	53	33,756,714	1.57
2010	38	34,131,451	1.11
2011	51	34,472,304	1.48
2012	63	34,880,248	1.81
2013	51	35,289,003	1.45
2014	56	35,675,834	1.57
2015	52	35,702,707	1.46
2016	66	36,286,400	1.82
2017	88	36,712,658	2.40
2018	82	37,589,262	2.18
2019	80	37,811,399	2.12
2020	71	38,033,014	1.87
2021	66	38,929,902	1.70
2022	96	39,292,355	2.44
2023	73	39,858,480	1.83

Cases with definite & probable diagnosis to date

Population estimates as of Q4 2022. Source: https://www150.statcan.gc.ca/t1/tbl1/en/tv.action?pid=1710000901





REFERRALS OF SUSPECTED CJD REPORTED BY CJDSS, 1998-2024

AS OF JULY 31, 2024

Year of Reporting		
1998	43	
1999	62	
2000	83	
2001	99	
2002	103	
2003	75	
2004	91	
2005	96	
2006	80	
2007	101	
2008	100	
2009	104	
2010	76	
2011	102	
2012	103	
2013	99	
2014	100	
2015	98	
2016	116	
2017	116	
2018	125	
2019	142	
2020	123	
2021	140	
2022	162	
2023	146	
2024	78	
Total	2763	



Public Health Agence de la santé Agency of Canada publique du Canada