
# Canadian Market Opportunities-Import Profile



Gouvernement du Canada I Expansion industrielle régionale



ELECTRIC MOTORS, A.C. OVER 1 H.P. TO UNDER 20 H.P

Pub. No: 4-85

March 1985





## ELECTRIC MOTORS, A.C. OVER 1 H.P. TO UNDER 20 H.P.

Pub. No: 4-85

March 1985

Published by Market Information and Analysis Division Market Development Branch Department of Regional Industrial Expansion

## REFERENCE SOURCES

Department of Regional Industrial Expansion

Statistics Canada

Revenue Canada

Supply and Services Canada

## For more information please contact:

Market Information and Analysis Division Market Development Branch Department of Regional Industrial Expansion 235 Queen Street Ottawa, Ontario K1A OH5 Tel: (613) 992-4446

OR

The nearest DRIE Regional Office These offices are listed on page 8 of this publication.

## EXPLANATORY NOTES

#### Valuation

Imports are generally recorded at the values established for customs duty purposes according to the provisions of the Customs Act. Customs values are identical to selling prices for most transactions between non-affiliated firms, but customs values exceed selling prices for many transactions between affiliated firms. All values are reported in Canadian dollars and do not include duty.

## Average Growth Rate

Growth rates are calculated on the basis of annual compounding.

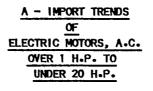
## PUB. NO: 4-85 IMPORT COMMODITY CODE - 503-67-40

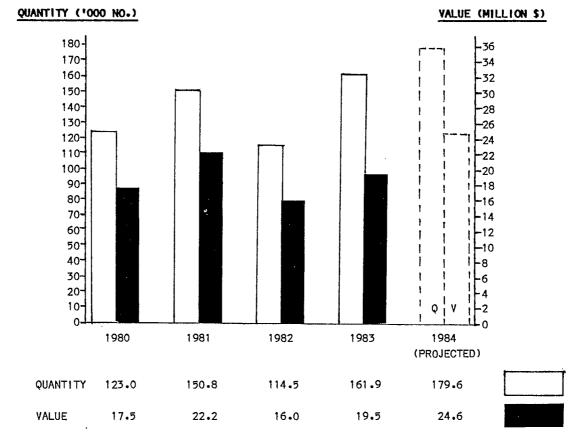
## CANADIAN MARKET OPPORTUNITIES - IMPORT PROFILE

## ELECTRIC MOTORS, A.C. OVER 1 H.P. TO UNDER 20 H.P.

## INTRODUCTION

This report is one of a continuing series designed to increase business awareness of the enormous potential existing in the Canadian marketplace for domestic production and to stimulate Canadian business to explore further potential market opportunities in Canada. It is important to emphasize that this report does not attempt any assessment as to the feasibility of manufacturing or competing in a particular market and should be treated as an indicator or starting point for the manufacturer or entrepreneur.





During the years 1980 to 1983 imports of electric motors, A.C. over 1 H.P. to under 20 H.P. increased at an average annual rate of 10 per cent in terms of quantity and at a rate of 4 per cent in terms of dollar value.

## B - IMPORTS BY MAJOR FOREIGN COUNTRY OF EXPORT (BASED ON 1983 FIGURES)

Foreign country of export	1980	1980 1981 1982		1983		UNIT PRICE 1983	AVERAGE ANNUAL GROWTH RATE 1980-83	PER CENT CHANGE 1982-83	-	10-MONTH IMPORTS JAN• TO OCT• 1983 1984				
				-		-		\$	*	7				
UNITED STATES														
QUANTITY (NO.)	83 299	0 105 4	492	79	958	122	679		14	53	102	609	99	858
VALUE (\$000)	11 18	14 3	337	10	911	14	082	114.78	8	· 29	11	562	13	668
UNITED KINGDOM														
QUANTITY (NO.)	26 570	22	705	19	459	18	828		-11	-3	14	943	22	882
VALUE (\$000)	3 922	2 3 4	459	2	412	2	222	118.02	-17	-8	1	780	2	651
JAPAN														
QUANTITY (NO.)	6 855	10 5	599	5	647	5	732		-6	2	5	177	5	088
VALUE (\$000)	1 33	2 2 2	273	1	290		972	169.57	-10	<del>-</del> 25		841	1	074
BRAZIL														
QUANTITY (NO.)	2 958	3 2 8	866	3	439	б	058		27	76	3	604	9	467
VALUE (\$000)	308	3 3	361		377		660	108.95	29	75		385	1	151
FRANCE														
QUANTITY (NO.)	575	5 1 4	491		326		499		-5	53		403	1	205
VALUE (\$000)	233	2 4	462		305		522	1 046.49	31	71		406		565
OTHER														
QUANTITY (NO.)	2 75	7 (	677	5	652	8	097		43	43	5	567	11	125
VALUE (\$000)	550	5 1 2	342		709	1	061	131.04	24	50		819	1	391
TOTAL														
QUANTITY (NO.)	123 00			114			893		10	41		303		625
VALUE (\$000)	17 54:	2 22 2	235	16	002	19	519	120.57	4	22	15	793	20	500

During 1983 Imports totalled 161 893 units valued at \$19.5 million which was an Increase of 41 per cent in terms of quantity and 22 per cent in dollar value from 1982. The average unit price in 1983 was \$121. However, average unit prices ranged from \$109 for imports from Brazil to \$1 046 from France. The high unit price of imports from France is accounted for by orders for motors with specialized applications. The United States has consistently been the major exporter to Canada, accounting for 76 per cent of the quantity and 72 per cent of the value in 1983. The value of imports increased by approximately 30 per cent for the first 10 months of 1984 compared to the first 10 months of 1983.

## C - IMPORT MARKET CONCENTRATION (BY \$ OF TOTAL 1983 VALUE)

TOP 5	TOP 10	TOP 15	TOP 25
IMPORTERS	IMPORTERS	IMPORTERS	IMPORTERS
27	40	50	62

The 10 major importers accounted for 40 per cent of the total imports for 1983. Of these, four were identified as manufacturers located mainly in Ontario, and six as wholesalers.

D - TYPE AND LOCATION OF MAJOR IMPORTERS - 1983

	MANUFACT	URERS	WHOLESA	LERS	OTHE	OTHER		TOTAL		
	NO. OF IMPORTERS	VALUE (\$000)	NO. OF IMPORTERS	VALUE (\$000)	NO. OF IMPORTERS	VALUE (\$000)	NO. OF IMPORTERS	VALUE (\$000)		
Ontario	14	4 053	9	5 033	-	-	23	9 086		
Quebec	4 <sup>(X)</sup>	1 037 <sup>(X)</sup>	3	1 205	-	-	12 <sup>(X)</sup>	4 556 <sup>(X</sup>		
Western Provinces	7	1 007	4	2 003	1	311	12	+ 550		
Atlantic Provinces	-	-	-	-	-	-	-	-		
TOTAL	18	5 090	16	8 241	1	311	35	13 642		
Value by % of 1983 Total		26%		42%		2%		70%		

(X) Quebec and Western Provinces aggregated to preserve confidentiality

There were approximately 670 importers during 1983. The top 35 importers accounted for 70 per cent or \$13.6 million of the total imports. Eighteen of these importers were identified as manufacturers with their total imports representing 26 per cent of the import total. These firms produce a diversity of products, including pumps, automatic controls, construction machinery, ventilation equipment, household appliances and automotive parts. Sixteen of the top 35 importers were identified as wholesalers with their total imports representing 42 per cent of the import total.

## E - CANADIAN PRODUCTION

There are at least seven manufacturers of A.C. motors, over 1 H.P. to under 20 H.P. in Canada. Four of the companies are located in Ontario, one in British Columbia, one in Manitoba and one in Quebec. Statistics Canada reports shipments of all A.C. motors and parts amounted to \$177.3 million in 1982, the latest year for which information is available. It does not report production of A.C. motors of this size separately.

#### F - EXPORTS

Statistics Canada reports that exports of all types of electric motors during 1983 amounted to \$20.4 million. Separate export data for A.C. motors are not available.

## G - CANADIAN TARIFFS, 1984

			TARIFF TREATMENT					
		BY ≸ OF TOTAL	BRITISH(1 PREFER-	) MOST FAVOURED		GENERAL PREFER-		
TARIFF		VALUE	ENTIAL	NATION	GENERAL	ENTIAL	U.K. AND	
ITEM	DESCRIPTION	(1983)	TARIFF	TARIFF	TARIFF	TARIFF	IRELAND	
			%	×	%	%	%	
44516-01	Electric motors, and complete							
	parts thereof, n.o.p.	84	11.4	11.4	37.5	7.5	11.4	
	01/01/85			10.7				
	01/01/86			9.9				
	01/01/87			9•2				
40950-01	Electric motors incorporated in or attached to, or to be incorporated in or attached to, agricultural implements or agricultural machinery; parts of the foregoing	7	Free	Free	Free	Free	Free	
41501-01	Vacuum motors, electric, 1000 to 1490 watts, for use in the manufacture of central vacuum cleaners (temporary tariff item)							
	30/06/85	3	Free	Free	25	Free	Free	

(1) Excludes U.K. and Ireland

N.O.P. - not otherwise provided for

## Tariff Arrangements and Foreign Countries of Export:

MOST FAVOURED NATION: UNITED STATES, JAPAN, FRANCE \*MOST FAVOURED NATION OR GENERAL PREFERENTIAL: BRAZIL MOST FAVOURED NATION OR U.K. AND IRELAND: UNITED KINGDOM

ENQUIRIES CONCERNING TARIFFS SHOULD BE DIRECTED TO THE NEAREST CUSTOMS AND EXCISE OFFICE OR TO: TARIFF PROGRAMS REVENUE CANADA CUSTOMS AND EXCISE OTTAWA, ONTARIO KIA 0L5 TEL: (613) 992-2623

\*NDTE: In order to qualify for General Preferential Tariff treatment a special certificate of origin is required.

- 6 -

#### H - FEDERAL GOVERNMENT PROCUREMENTS

The Department of Supply and Services reports that federal government purchases of all types of motors during the period April 1983 to March 1984 amounted to \$1.6 million and for the period April to September 1984 amounted to \$830 000. No separate data are available for purchases of A.C. motors.

#### 1 - MARKET SUMMARY

The Canadian market for A.C. induction motors is about \$80 million per year. Of this amount approximately one third is in the 1 to 25 H.P. range. These motors are used mainly to drive a diverse range of processing and production machinery. The major imports of induction motors are concentrated in the 1 to 20 H.P. range, having a value of \$19.5 million in 1983.

There is Canadian capability to produce a full range of induction motors but low priced imports have taken much of the 1 to 20 H.P. segment of the market.

integral induction motors (in the 1 to 400 H.P. range) are gaining a growing acceptance in variable speed drive applications when used with a variable frequency power source. They are very slowly displacing D.C. motors with variable voltage control in many drive applications.

ţ

For more information please contact nearest DRIE Regional Office

### New found l and

P.0. Box 8950 Parsons Building 90 O'Leary Avenue St. John's, Newfoundiand A1B 3R9 Tel: (709) 772-4884

#### Prince Edward Island

P.0. Box 1115 Confederation Court Mail 134 Kent Street, Suite 400 Charlottetown, Prince Edward Island C1A 7M8 Tel: (902) 566-7400

## Nova Scotia

P.0. Box 940, Station M 1496 Lower Water Street Halifax, Nova Scotia B3J 2V9 Tel: (902) 426-2018

#### New Brunswick

P.O. Box 1210 Assumption Place 770 Main Street Moncton, New Brunswick EiC 8P9 Tel: (506) 388-6400

## Québec

C.P. 247 Tour de la Bourse 800, Place Victoria, Bureau 4328 Montréal (Québec) H4Z 1E8 Tel: (514) 283-8185

#### Ontario

P.0. Box 98 1 First Canadian Place, Suite 4840 Toronto, Ontario M5X 1B1 Tei: (416) 365-3737

#### Manitoba

P.0. Box 981 400-3 Lakeview Square 185 Cariton Street Winnipeg, Manitoba R3C 2V2 Tei: (204) 949-4090

## Saskatchewan

814 Bessborough Tower 601 Spadina Crescent East Saskatoon, Saskatchewan S7K 3G8 Tel: (306) 665-4400

## Alberta

Cornerpoint Building 10179 - 105th Street, Suite 505 Edmonton, Alberta T5J 3S3 Tel: (403) 420-2944

## British Columbia

P.0. Box 49178 Bentall Postal Station Bentall Tower IV 1101 - 1055 Dunsmulr Street Vancouver, British Columbia V7X 1K8 Tel: (604) 666-0434

## Yukon

Suite 301 108 Lambert Street Whitehorse, Yukon Y1A 1Z2 Tel: (403) 668-4655

#### Northwest Territories

P.O. Bag 6100 Precambrian Building Yellowknife, Northwest Territories X1A 1CO Tel: (403) 920-8568 or 8571