k

I

# IMPORT ANALYSIS

ABOVE-GROUND AUTOMOTIVE LIFTS

JULY 1983 TO JUNE 1984





Government of Canada Gouvernement du Canada

Regional Industrial Expansion Expansion industrielle régionale



Pub. No. 84021 - B I.D. 2156 March 29, 1985

## ABOVE-GROUND AUTOMOTIVE LIFTS

## JULY 1983 TO JUNE 1984

INDUS - Mark L'EXPANSION INDUSTRIELLE Tan Bibliothe

Further information available from:

Market Information and Analysis Division Market Development Branch Regional Industrial Expansion Ottawa, Canada, K1A OH5 Tel: (613) 995-8216

## C Copyright 1984

Crown in Right of Canada. No part of this report may be reproduced without the written consent of the Minister of Regional Industrial Expansion.

## CONTENTS

<u>SECTION I</u> – Sco	pe of Analysis	3
SECTION II - Imp	oort Trends	3
Figure I - Imp	oort Trends 1980-1984	4
	llysis of imports of above-ground comotive lifts	5
TABLE 1 - By	type and capacity	6
Figure II - Dis	tribution by capacity	7
TABLE 2 – By	Region of Entry	8
TABLE 3 – By	Import Market Concentration	8
<u>SECTION IV</u> - Car	adian Importers	9
<u>SECTION V</u> - For	eign Exporters to Canada	10
<u>SECTION VI</u> – Car	adian Production	0٦
<u>SECTION VII</u> - Car	adian and Foreign Tariffs	11

REFERENCES: (1) Customs Tariff: Item 42700-1

\_\_\_\_\_

- (2) Canadian International Trade Classification (Cat. #65-502E, Statistics Canada)
- (3) Imports by Commodities (Cat. #65-007, Statistics Canada) Commodity Code 730-69-51

## SECTION I

#### SCOPE OF ANALYSIS

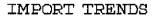
This analysis is based on a detailed examination of Revenue Canada, Customs and Excise import documents for the period July 1983 to June 1984 covering imports classified to Canadian International Trade Classification Commodity Code 730-69-51 "Lifts, service station."

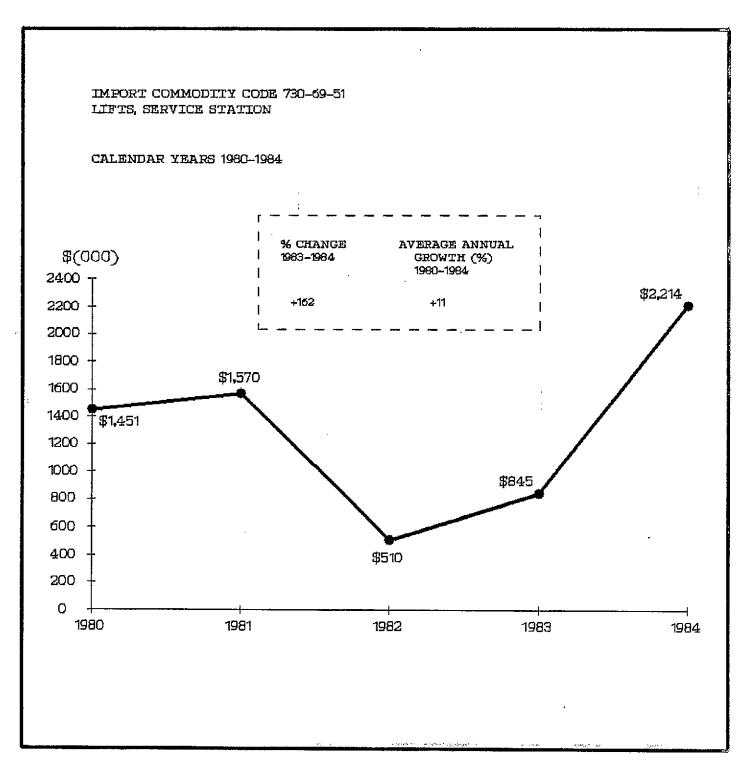
#### SECTION II

#### IMPORT TRENDS

The value of imports of service station lifts (class 730-69-51) ranged from \$1.5 million in 1980 to \$2.2 million in 1984 with a considerable decline in 1982 to \$0.5 million (Figure I refers). In the period covered by this study, above-ground automotive lifts represented 68 per cent of the total value of the class. The import trend for this product may not correspond to the movement of the class as a whole.

## FIGURE I





#### SECTION III

#### ANALYSIS OF IMPORTS

Imports of above-ground automotive lifts during the period July 1983 to June 1984 totalled 329 units valued at \$994,804 (selling price).

Above-ground automotive lifts ranged in capacity from 5,000 to 44,000 pounds.

The 7,000 pound capacity lifts accounted for 48 per cent of the total value and 45 per cent of the total quantity for the period analyzed.

#### IMPORT SUMMARY

<u>Capacity</u>	<u>Quantity</u>	<u>Value</u>	<u>% of Total Value</u>		
(lbs)	(No.)	(\$000)			
5,000 to 8,000	264	733	74		
10,000 and Over	65	<u>262</u>	_26		
TOTAL	329	995	100		

Lifts of 5,000 to 8,000 pound capacity were imported from the United Kingdom, Denmark, Italy, Japan and the United States, while the 10,000 pound capacity and over were from the United Kingdom, Denmark and the United States.

Further details of the analysis are provided in the following tables and figures.

NOTE: All percentage figures are rounded

## <u>TABLE 1</u>

## IMPORTS OF ABOVE-GROUND AUTOMOTIVE LIFTS BY TYPE AND CAPACITY

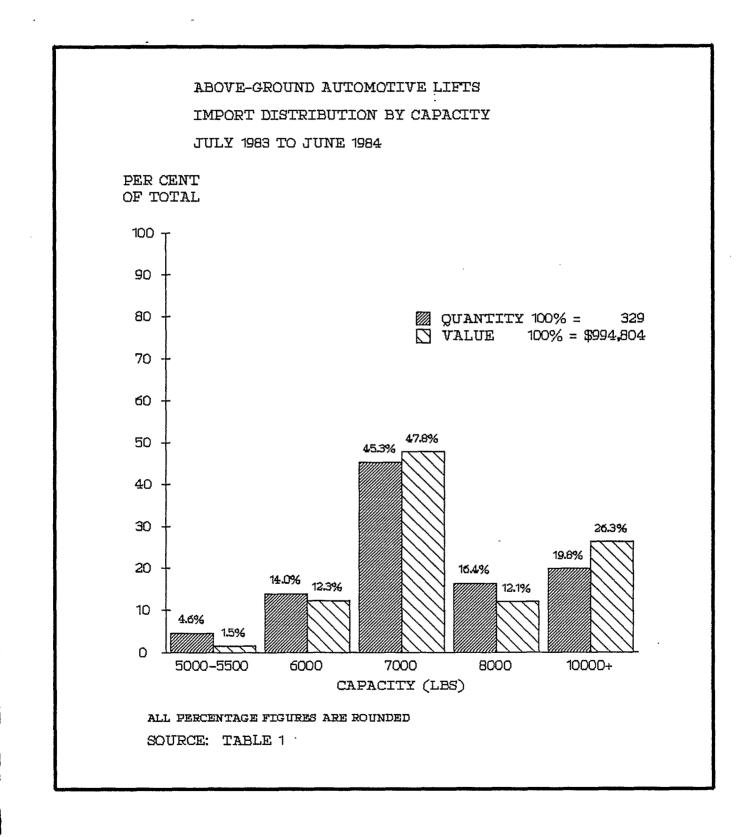
## JULY 1983 TO JUNE 1984

Туре	<u>Capacity</u> (1bs)	<u>Quantity</u> (No.)	<u>Value</u> (\$)	<u>Average Unit Price</u> (\$)
Automobile and Small Truck:				
	5,000 to 5,500 6,000 7,000 8,000	15 46 149 <u>54</u>	14,485 122,476 475,680 <u>120,223</u>	966 2,663 3,192 2,226
TOTAL		264	732,864	
Heavy Vehicles		·		
	10,000 and Over	65	261,940	4,030
GRAND TOTAL		329	994,804	

NOTE: Dollar values shown are based on selling price F.O.B. plant, in Canadian dollars. This selling price represents the value paid by the importer, excluding all freight, packing and insurance costs when specified. All trade discounts when applicable are also deducted from the selling price.

- ---- -- --

FIGURE II



·• 、

## TABLE II

## IMPORTS OF ABOVE-GROUND AUTOMOTIVE LIFTS BY REGION OF ENTRY

<u>Region of Entry</u>	<u>Quantity</u> (No.)	<u>Value</u> (\$)	<u>% of Total Value</u>
British Columbia	122	410,814	41
Ontario	190	535,820	54
* Other	_17	48,170	5
TOTAL	329	994,804	100

\* Includes: Alberta', Manitoba and Quebec (grouped to preserve confidentiality)

## TABLE III

## IMPORT MARKET CONCENTRATION

<u>Importers</u>	Cumulative <u>Quantity</u> (No.)	Cumulative <u>Value</u> (\$)	<u>% of Total Value</u>
Тор З	271	823,638	83
Тор б	298	946,546	95
Top 10	322	983,990	99

NOTE: All percentage figures are rounded.

.

## SECTION IV

## CANADIAN IMPORTERS

Importers of the above-ground automotive lifts reported in Section III are listed below, in alphabetical order.

NAME	ADDRESS
Acklands Limited	Burnaby, British Columbia
Alberta Sales Co.	Calgary, Alberta
Applied Power Canada Limited	Rexdale, Ontario
Auto Marine Electric Equipment Div.	Burnaby, British Columbia
Bear Automotive Inc.	Scarborough, Ontario
Canadian Pneumatic-Hennessey Div.	Toronto, Ontario
Dover Corp/Industrial Div.	Chatham, Ontario
Formula Distributors Limited	Vancouver, British Columbia
Hunter Automotive Equipment Limited	Markham, Ontario
Lincoln St-Louis Canada Limited	Mississauga, Ontario
N.F. Hovmand	Winnipeg, Manitoba
Norlander Manufacturing Co. Limited	Winnipeg, Manitoba
Pneu Lanoraie Bandag Inc.	Lanoraie, Quebec
West Georgia Motors Limited	Vancouver, British Columbia

## SECTION V

.

## FOREIGN EXPORTERS TO CANADA

Exporters to Canada of products shown in Section III of this report are listed below in descending order of value.

## NAME

## ADDRESS

T.I. Bradbury Limited	Essex	U.K.
Dover Corp./Rotary Lift Div.	Madison, IN	U.S.A.
Stenhoj A/S	Barrit	Denmark
VBM Corporation	Louisville, KY	U.S.A.
Worthington Group Mfg. Inc.	Azle, TX	U.S.A.
Sugiyasu Iron Works	Takahama City	Japan
Lincoln St-Louis McNeil Corp.	St-Louis, MO	U.S.A.
Hans Hougaard Maskinfabrik	Fuglebjerg	Denmark
Iyasaka Limited	Tokyo	Japan
Solar Industries Inc.	Rogers, MN	U.S.A.
Western Manufacturing Co.	National City, CA	U.S.A.
Applied Power Inc. Automotive Div.		U.S.A.
	Milwaukee, WI	U.S.A.
Yetico Inc.	Oak Ridge, NJ	U.S.A.
Hennessey Americas	Elk Grove, IL	U.S.A.

## SECTION VI

## CANADIAN PRODUCTION

According to departmental and industry sources, above-ground automotive lifts are presently manufactured in Canada. However, Statistics Canada does not provide data on Canadian production or shipments.

#### SECTION VII

#### CANADIAN AND FOREIGN TARIFFS

CANADA

Above-ground automotive lifts included in this analysis were dutiable under the following most commonly applied tariff item.

Tariff <u>Item</u>	Description	British Prefer- ential <u>Tariff</u>	Most Favoured Nation <u>Tariff</u>	General <u>Tariff</u>	General Prefer- ential <u>Tariff</u>	U.K. & <u>Ireland</u>
42700–1	Machines, n.o.p., and accessories attachments, control equipment and tools for use therewith; parts of the foregoing	2.5%	12.1%	35%	2.5%	9.2%

#### Tariff arrangements and foreign countries of export:

Most Favoured Nation: Denmark, Italy, Japan, United States Most Favoured Nation or UK and Ireland Tariff: United Kingdom

Tariff items and rates of duty are subject to change and should be verified by direct reference to:

Department of National Revenue (Tél: (613) 996-6595) Tariff Programs Customs and Excise Ottawa, Ontario KIA OL5

## FOREIGN COUNTRIES

Inquiries concerning tariffs and other government trade regulations in foreign countries should be directed to:

Trade Information Centre (Tel: (613) 993-6435) International Bureaux Department of External Affairs Ottawa, Ontario KIA 0G2

