HF 3221 .14 no. 85014-RR

IMPORT ANALYSIS

SCREWDRIVERS

JANUARY TO DECEMBER 1984





Government of Canada

Regional Industrial Expansion

Gouvernement du Canada

Expansion industrielle régionale



Pub. No. 85014 - RR I.D. 2171 October 23, 1985

SCREWDRIVERS

JANUARY TO DECEMBER 1984



© Copyright 1984

Crown in Right of Canada. No part of this report may be reproduced without the written consent of the Minister of Regional Industrial Expansion.

CONTENTS

SECTION		<u>Page</u>
I	INTRODUCTION	
	Scope of Analysis	3
	Method	3
	References	3
II	ANALYSIS AND OBSERVATIONS	
	Analysis of Imports	4
	Market Overview	6
III	RESULTS	
	Canadian Importers	7
	Foreign Exporters to Canada	9
	Canadian Production	10
	Table 1 - Screwdrivers (individual) - By Type and Price Range	11
•	Table 2 - Screwdrivers sets - By Type and Price Range	13
	Table 3 - Import Market Concentration	14
	Canadian and Foreign Tariffs	15

SECTION I - INTRODUCTION

Scope of Analysis

This analysis of screwdrivers is based on a detailed examination of Revenue Canada, Customs and Excise, import documents for the period January to December 1984. Screwdrivers are classified to International Trade Classification Import commodity code 755-56-90 "Screwdrivers, not elsewhere specified, hand tools, including sets".

Method

The data shown in this analysis were extracted from Revenue Canada customs documents. These documents provide a description of the products, names of importers, exporters, quantities, dollar values, unit prices, countries of origin, provinces of entry, tariff applications and rates of exchange.

Due to the large volume of import shipments during the period January to December 1984, only shipments of \$4,000 and over for commodity code 755-56-90 "Screwdrivers, not elsewhere specified, hand tools, including sets" were examined. This resulted in providing data on imports totaling \$3,251,952 or 56 per cent of the dollar value of 1984 imports.

Please note that dollar values shown are based on selling price F.O.B. plant, in Canadian dollars. This selling price represents the value paid by the importer, excluding all freight, packing and insurance costs when specified. All trade discounts when applicable are also deducted from the selling price.

References

- (1) Customs Tariff: Item 43120-1
- (2) Canadian International Trade Classification (Cat. #65-502E, Statistics Canada)
- (3) Imports by Commodities (Cat. #65-007, Statistics Canada) Commodity Code 755-56-90

SECTION II - ANALYSIS AND OBSERVATIONS

Analysis of Imports

Imports of screwdrivers as reported on documents examined for the period January to December 1984 were valued at \$3,251,952 (selling price).

The price of individual screwdrivers ranged from 12 cents to \$28, while the screwdrivers sets ranged from 22 cents to \$69.

Import Summary - by Price Range

	<u>Price Range</u> (\$)	<u>Value</u> (\$)	% of Total <u>Value</u>
Screwdrivers:	Up to 2.00 2.01 to 5.00 5.01 to 10.00 10.01 to 28.00	794,029 653,993 67,888 15,978	24 20 2 *
Screwdrivers: Not Further Identified	-	404,002	. 12
Screwdrivers Sets:	Up to 2.00 2.01 to 5.00 5.01 to 10.00 10.01 to 20.00 20.01 to 69.00	373,288 469,736 101,326 311,313 60,399	12 14 3 10 2
		3,251,952	100

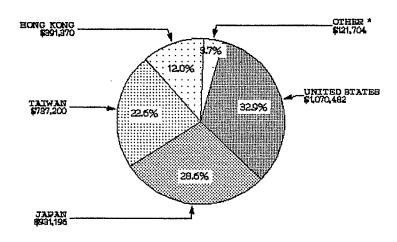
Imports totalling \$800,408 or 25 per cent of the analyzed value could not be identified according to type of screwdrivers due to inadequate document description. (See Tables 1 and 2)

^{* -} Less than one per cent

⁻ All percentage figures are rounded

FIG.1 - COUNTRY OF ORIGIN

0f the total import market value, the United States accounted for 33 per cent followed by Japan with per cent, Taiwan with 23 per cent and Hong Kong with 12 per cent. The remaining countries accounted for approximately four per cent. (Fig. 1 refers).



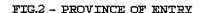
PERCENTAGE OF VALUE 100% = \$3,251,952

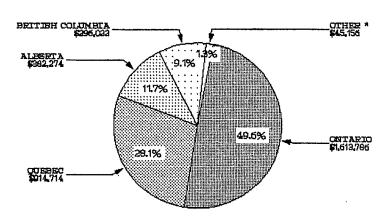
* CTHER: Includes France, West Germany, Peoples Rep. of China & Bouth Korea

BOURCE Own Burvey

Individual screwdrivers, irrespective of unit price, accounted for 35 per cent, and screwdrivers sets irrespective of unit price, accounted for 40 per cent by value of the import market. The top five importers accounted for \$1.6 million or 49 per cent of the total import market value. (See Table 3)

Ontario was the major region of entry accounting for 50 per cent the total value. followed Quebec with 28 per cent, Alberta with 12 per cent and British Columbia with nine per cent. (Fig. 2 refers).





PERCENTAGE OF VALUE 100% = \$3.251.952

*OTHER Includes Saskatchewan, Manitoba & New Brunswick SOURCE Own Survey

Market Overview

In 1984, the Canadian market for hand-held screwdrivers was estimated to be \$16.4 million consisting of \$10.6 million in importations. The trend in Canadian production has been decreasing; two Canadian hand tool manufacturers, with screwdriver production capability, have closed their manufacturing facilities and replaced domestically produced screwdrivers with imported goods from U.S. sources. The principle channels of distribution for screwdrivers are through hardware and department stores, automotive parts suppliers and industrial wholesalers. Some screwdriver sets are sold through franchised tool selling operations. Statistics on Canadian exports of screwdrivers are not available, however, the major export opportunities are for industrial quality screwdrivers and screwdriver sets in the U.S.A.

The most promising area for additional manufacturing of screwdrivers is for standard and open stock screwdriver sets valued at under twenty dollars.

SOURCE: Machinery and Electrical Equipment Branch
Department of Regional Industrial Expansion

SECTION III - RESULTS

Canadian Importers

Importers of screwdrivers during the period January to December 1984, as indicated in Section II, are listed below in alphabetical order.

<u>Name</u>

122337 Canada Inc. A & A Canada, (Div. Tandy Electronics Ltd.) A & S Sales Acklands Ltd. Alliance International Sales Ltd. Alliance Ro-Na Home Inc. Allied Tools Ltd. Anro Sales Agencies Armoral Inc. Atlas Electronics Ltd. Atlas Product Distributors Barbazon Sales (c/o Advertisers Sales & Distribution Services) Beaver Lumber Co. Ltd. Bouchard Electric Ltd. C.E. Springer & Co. Ltd. Canadian Tire Corp. Ltd. Circle Sales & Import Ltd. Consumers Distributing Co. Ltd. Demo-Orford Dismat Inc. Disston Coastal Inc. Dresser Clark. Div. Dresser Canada Inc. East-West Distributors Ltd. Eaton Supplier Services Electronique Addison Ltée F.W. Woolworth Co. Ltd. Federated Tool Supply Co. Forney Welding Equipment & Supplies Fuller Tool (St. John) Ltd. G. H. Jukstrom Ltd. G.P. McEachern Ltd. Gray Tool Co. Grobet File Co. of Canada Hardcraft Industries Ltd. Hi-Line Manufacturing Co. Ltd. Holland Imports Inc. Ingersoll-Rand Canada Inc. Irving Corner

J. Pascal Inc.

Address

Montréal, Québec

Barrie, Ontario Montréal, Québec Winnipeg, Manitoba Vancouver, British Columbia St-Jacobs, Ontario Edmonton, Alberta Downsview, Ontario St-Hyacinthe, Québec Toronto, Ontario St-Laurent, Québec

Mississauga, Ontario Willowdale, Ontario Red Deer, Alberta Weston, Ontario Toronto, Ontario Montréal, Québec Rexdale, Ontario Magog, Québec Boucherville, Québec Mississauga, Ontario

Lethbridge, Alberta Richmond, British Columbia Toronto, Ontario Montréal, Québec Toronto, Ontario London, Ontario Regina, Saskatchewan Pointe Claire, Québec Vancouver, British Columbia Thunder Bay, Ontario Brampton, Ontario Agincourt, Ontario Markham, Ontario Weston, Ontario Burnaby, British Columbia Sherbrooke, Québec Downsview. Ontario Pointe Claire, Québec

Canadian Importers (Continued)

Name

Jatrem Importation Exportation Inc. Jones MacTools Sales Ltd. K Mart Canada Ltd. Kingsway Imports Ltd. (Div. Simpsons Sears Ltd.) Len Finkler & Co., (Div. 116884 Canada Ltd.) Les Distributeurs Muralex Inc. Liberty Home Products Corp. Long Island Distributing Co. Ltd. Mac Leods, (Div. Mac Leod Stedman Inc.) Macanix Tool Sales Ltd. Mansfield Importers & Distributors Ltd. Marie Anne Novelties Inc. Maxicom Liquidation Inc. Northwest Machinery & Sales Ltd. O.E. McIntyre Ltd. Oriental Trading Montréal Ltd. Oscar's Surplus Jobbers Ltd. Ottoman Enterprises (Edm) Ltd. Outil Royal Tool Corp. Regal Greeting & Gifts Robertson Whitehouse Semperit Trading Ltd. Shinco Promotional Snap-On Tools of Canada Ltd. Speed & Custom Auto Access Ltd. Stanley Tools Strongridge Ltd. Tele-Ad The Copper Tool Group Ltd.

The Horizon Co. of Canada Ltd.
The Mangat Co.
Tradex Ltd.
Unisource Technology Inc.
United Tool Company (Mtl) Ltd.
Wera Tools Canada
Western Canada/Importers/Calgary Ltd.
Western Tire, (Div. U.A.P. Inc.)
Wholesale Warehouse
Will Tools Ltd.
Woodward Stores British Columbia
Zellers Inc.

<u>Address</u>

Repentigny, Québec Vancouver, British Columbia Brampton, Ontario

Scarborough, Ontario

Downsview, Ontario St-Laurent, Québec St-Laurent, Québec Downsview, Ontario Winnipeg, Manitoba Winnipeg, Manitoba Edmonton, Alberta Montréal, Québec Montréal, Québec Vancouver, British Columbia Laval, Québec Montréal, Québec Downsview, Ontario Edmonton, Alberta St-Laurent, Québec Toronto, Ontario Milton, Ontario Montréal, Québec Burnaby, British Columbia Concord, Ontario Winnipeg, Manitoba Burlington, Ontario Brampton, Ontario Don Mills, Ontario Barrie, Ontario Mississauga, Ontario Don Mills, Ontario Edmonton, Alberta Toronto, Ontario Montréal, Québec Montréal, Québec Clarkson, Ontario Calgary, Alberta Montréal, Québec Markham, Ontario Mississauga, Ontario Vancouver, British Columbia Montréal, Québec

Foreign Exporters to Canada

Major exporters to Canada of products shown in Section II of this report are listed below in descending order of dollar value. These exporters accounted for 77 per cent of the total analyzed value of \$3,251,952. Shipments by all other exporters represented less than one per cent each of the total value.

Name

Cooper Hardware Group T. Chatani & Co. Ltd. The F.A. Industries Corporation Vaco International Kowling Co. Ltd. CHC Hardware Co. Inc. 3D Export Import Corporation Atinbest International Corporation Eng Heng Co. Ltd. Indo Pacific International Corp. Ltd. Wera-Werk Hermann Tsusho Nanri Co. Ltd. Royal Merchandise Co. Stanley Tools Edco International Miyamoto Trading Co. Ltd. Test-Rite International (Taiwan) Ltd. K. Onishi & Co. Ltd. Young Mart Trading Co. Ltd. Shinn Fu Auto Supply Co. Ltd.

Address

Apex, NC, United States Osaka, Japan Osaka, Japan Northbrook, IL, United States Kowloon, Hong Kong Taiwan Taipei, Taiwan Taipei, Taiwan Hong Kong Taipei, Taiwan West Germany Kobe, Japan College Point, NY, United States New Britain, CT, United States Wanchai, Hong Kong Osaka, Japan Taipei, Taiwan Osaka, Japan Taipei, Taiwan Taipei, Taiwan

Canadian Production

During the year 1981 shipments of screwdrivers amounted to \$7,246,000 as reported by Statistics Canada. In 1982 no published data on shipments of screwdrivers by Canadian manufacturers were available due to confidentiality reasons. The data were included with "Other Hand Tools".

Source: Statistics Canada

Catalogue 41-208

The Canadian Trade Index (1985), issued by the Canadian Manufacturer's Association, indicates that there are at least 13 manufacturers of screwdrivers. These are listed below in alphabetical order.

* Advanced Automated Equipment Limited Aro Canada Inc.

* The Geo. Cluthe Mfg. Co. Ltd. Dixon Canada Inc. Fuller Tool (St. John) Limited

* G.M. Tool Corp. (Canada) Ltd.

* Graytool Company of Canada Ltd. Herbrand Tools Corporation

* M.I.C. Manufacturing & Machine Works Limited Proto Canada, Div. Ingersoll Rand Canada Inc. Robertson Whitehouse Snap-on Tools of Canada Ltd. Will-Tools Limited

London, Ontario
Rexdale, Ontario
Waterloo, Ontario
Stoney Creek, Ontario
Pointe-Claire, Québec
Milton, Ontario
Bramalea, Ontario
Toronto, Ontario
Waterloo, Ontario
London, Ontario
Milton, Ontario
Concord, Ontario
Mississauga, Ontario

^{*} Indicates firms engaged in export trade

TABLE 1

Imports of Screwdrivers (Individual) - by Type and Price Range

January to December 1984

<u>Type</u>	Price <u>Range</u> (\$)	<u>Quantity</u> (Piece)	<u>Value</u> (\$)	Average <u>Unit Price</u> (\$)
Impact Driver	3 to 5	23,392	77,997	3.33
Magnetic:	Under 1 Over 1 to 2 Over 2 to 3 Over 3 to 4	11,160 33,600 34,760 <u>6,895</u> 86,415	6,544 48,609 91,569 <u>24,445</u> 171,167	.59 1.45 2.63 3.55
Offsets	Up to 2	10,119	1,497	.15 , ;
Open Stock:	Under 1 1 to 2 Over 2 to 3 Over 3 to 4 Over 5 to 16	336,972 187,778 65,225 31,532 <u>5,622</u> 627,129	146,771 248,370 157,515 118,894 41,015 712,565	.44 1.32 2.42 3.77 7.30
Ratchet:	Up to 2 Over 2 to 3 Over 3 to 4 Over 4 to 12	12,156 24,288 9,120 <u>7,713</u> 53,277	15,477 57,631 35,019 <u>36,984</u> 145,111	1.27 2.37 3.84 4.80

TABLE 1 (Continued)

Imports of Screwdrivers (Individual) - by Type and Price Range

January to December 1984

<u>Type</u>	Price <u>Range</u> (\$)	<u>Quantity</u> (Piece)	<u>Value</u> (\$)	Average <u>Unit Price</u> (\$)
Torque:	Up to 3 Over 3 to 28	13,176 _1,290 14,466	18,491 <u>8,654</u> 27,145	1.40 6.71
Total - (Individual) Screwdrivers			1,135,482	- 12
Screwdrivers Not Further Identified:	Under 1 Over 1 to 2 Over 2 to 3 Over 5 to 9	86,064 174,284 27,420 2,856	48,704 269,084 57,376 21,242 <u>404,002</u> 800,408	.57 1.54 2.09 7.44

TABLE 2

Imports of Screwdrivers Sets - by Type and Price Range

January to December 1984

Туре	Price <u>Range</u> (\$)	<u>Quantity</u> (Sets)	<u>Value</u> (\$)	Average <u>Unit Price</u> (\$)
Jewellers (Precision) Sets:	Under 1 Over 1 to 2 Over 2 to 3 Over 3 to 5	59,460 24,952 44,058 13,812 142,282	41,056 33,846 96,051 <u>51,275</u> 222,228	.69 1.36 2.18 3.71
Nut Driver (Socket Driver) Sets:	Up to 2 Over 2 to 3 Over 3 to 6 Over 6 to 8 Over 10 to 42	8,681 24,442 9,930 5,203 1,357 49,613	11,737 60,672 42,904 34,666 20,535 170,514	1.35 2.48 4.32 6.66 15.13
Standard or Open Stock Sets:	Under 1 Over 1 to 2 Over 2 to 3 Over 3 to 4 Over 4 to 6 Over 8 to 11 Over 11 to 15 Over 16 to 20 Over 20 to 25 Over 30 to 69	311,848 84,116 42,716 14,607 26,578 2,176 12,155 6,064 1,040 556 501,856	151,138 135,511 103,297 49,418 124,780 21,732 179,329 105,543 24,062 28,510 923,320	.48 1.61 2.42 3.38 4.69 9.99 14.75 17.40 23.14 51.28

Total - Screwdrivers Sets

1,316,062

TABLE 3

Import Market Concentration

<u>Importers</u>	Cumulative <u>Value</u> (\$)	% of Total Value
Top 5	1,580,511	49
Top 10	2,114,031	65
Top 15	2,414,070	74
Top 20	2,649,926	81

Note: All percentage figures are rounded

Canadian and Foreign Tariffs

Canada

Screwdrivers included in this analysis were dutiable under the following most commonly applied tariff item.

Tariff Item	<u>Description</u>	British Prefer- ential <u>Tariff</u>		Most Favoured Nation <u>Tariff</u>	General <u>Tariff</u>	General Prefer- ential <u>Tariff</u>
43120-1	Non-powered, hand-operated tools, implements or devices, namely: adzes, anvils, vises, cleavers, hatchets, saws, augers, drills, screwdrivers, planes, spokeshaves, chisels, mallets, metal wedges, wrenches, sledges, hammers, crowbars, cantdogs, track tools, picks, mattocks, and eyes or pollsfor the same	10% 10%	11.3% 11.3%	14.6% 13.5%	35% 35%	9.5% 9%

Tariff Arrangements and Foreign Countries of Export:

Most Favoured Nation: France, West Germany, Japan, Taiwan and United States Most Favoured Nation or General Preferential: China, Hong Kong and Korea South

Tariff items and rates of duty are subject to change and need to be verified by direct reference to:

Tariff Programs Revenue Canada Customs and Excise Ottawa, Ontario K1A OL5

Tel: (613) 992-8589

Foreign Countries

Inquiries concerning tariffs and other government trade regulations in foreign countries should be directed to:

Trade Information Centre International Bureaux External Affairs Canada Ottawa, Ontario K1A 0G2

Tel: (613) 993-6435

